Office of the Treasurer & Tax Collector City and County of San Francisco

Tajel Shah, Chief Assistant Treasurer Hubert R White, III CFA, CTP, Chief Investment Officer



José Cisneros, Treasurer

Investment Report for the month of May 2023

June 15, 2023

The Honorable London N. Breed Mayor of San Francisco City Hall, Room 200 1 Dr. Carlton B. Goodlett Place San Francisco, CA 94102-4638 The Honorable Board of Supervisors City and County of San Franicsco City Hall, Room 244 1 Dr. Carlton B. Goodlett Place San Francisco, CA 94102-4638

Colleagues,

In accordance with the provisions of California State Government Code, Section 53646, we forward this report detailing the City's pooled fund portfolio as of May 31, 2023. These investments provide sufficient liquidity to meet expenditure requirements for the next six months and are in compliance with our statement of investment policy and California Code.

This correspondence and its attachments show the investment activity for the month of May 2023 for the portfolios under the Treasurer's management. All pricing and valuation data is obtained from Interactive Data Corporation.

CCSF Pooled Fund Investment Earnings Statistics *

		Current Month		Prior Month
(in \$ million)	Fiscal YTD	May 2023	Fiscal YTD	April 2023
Average Daily Balance	\$ 14,700	\$ 17,189	\$ 14,447	\$ 16,728
Net Earnings	273.59	42.96	230.63	38.84
Earned Income Yield	2.03%	2.94%	1.92%	2.83%

CCSF Pooled Fund Statistics *

(in \$ million)	% of	Book	Market	Wtd. Avg.	Wtd. Avg.	
Investment Type	Portfolio	Value	Value	Coupon	YTM	WAM
U.S. Treasuries	21.81%	\$ 3,877.9	\$ 3,642.8	0.90%	0.86%	676
Federal Agencies	42.65%	7,329.4	7,123.8	1.98%	2.74%	535
Public Time Deposits	0.18%	30.0	30.0	4.75%	4.75%	21
Negotiable CDs	12.08%	2,020.0	2,017.0	4.84%	4.84%	134
Commercial Paper	3.86%	631.5	645.2	0.00%	5.12%	50
Money Market Funds	15.92%	2,659.4	2,659.4	5.00%	5.00%	1
Supranationals	3.49%	611.2	582.7	0.48%	1.82%	580
Totals	100.0%	\$ 17,159.5	\$ 16,701.0	2.51%	3.01%	414

In the remainder of this report, we provide additional information and analytics at the security-level and portfolio-level, as recommended by the California Debt and Investment Advisory Commission.

Respectfully,



José Cisneros Treasurer

cc: Treasury Oversight Committee: Aimee Brown, Kevin Kone, Brenda Kwee McNulty, Meghan Wallace

Ben Rosenfield - Controller, Office of the Controller

Mark de la Rosa - Director of Audits, Office of the Controller

Mayor's Office of Public Policy and Finance

San Francisco County Transportation Authority

San Francisco Public Library

San Francisco Health Service System

Portfolio Summary Pooled Fund

As of May 31, 2023

(in \$ million)		Book	Market	Market/Book	Current %	Max. Policy	
Security Type	Par Value	Value	Value	Price	Allocation	Allocation	Compliant?
U.S. Treasuries	\$ 3,875.0	\$ 3,877.9	\$ 3,642.8	93.94	21.81%	100%	Yes
Federal Agencies	7,346.9	7,329.4	7,123.8	97.19	42.65%	100%	Yes
State & Local Government							
Agency Obligations	-	-	-	-	0.00%	20%	Yes
Public Time Deposits	30.0	30.0	30.0	100.00	0.18%	100%	Yes
Negotiable CDs	2,020.0	2,020.0	2,017.0	99.85	12.08%	30%	Yes
Bankers Acceptances	-	-	-	-	0.00%	40%	Yes
Commercial Paper	650.0	631.5	645.2	102.17	3.86%	25%	Yes
Medium Term Notes	-	-	-	-	0.00%	30%	Yes
Repurchase Agreements	-	-	-	-	0.00%	10%	Yes
Reverse Repurchase/							
Securities Lending Agreements	-	-	-	-	0.00%	\$75mm	Yes
Money Market Funds - Government	2,659.4	2,659.4	2,659.4	100.00	15.92%	20%	Yes
LAIF	-	-	-	-	0.00%	\$50mm	Yes
Supranationals	604.2	611.2	582.7	95.34	3.49%	30%	Yes
TOTAL	\$ 17,185.5	\$ 17,159.5	\$ 16,701.0	97.33	100.00%	-	Yes

The City and County of San Francisco uses the following methodology to determine compliance: Compliance is pre-trade and calculated on a par value basis of the overall portfolio value. Cash balances are included in the City's compliance calculations.

Please note the information in this report does not include cash balances. Due to fluctuations in the market value of the securities held in the Pooled Fund and changes in the City's cash position, the allocation limits may be exceeded on a post-trade compliance basis. In these instances, no compliance violation has occurred, as the policy limits were not exceeded prior to trade execution.

The full Investment Policy can be found at https://sftreasurer.org/banking-investments/investments

Totals may not add due to rounding.

City and County of San Francisco

Pooled Fund Portfolio Statistics

For the month ended May 31, 2023

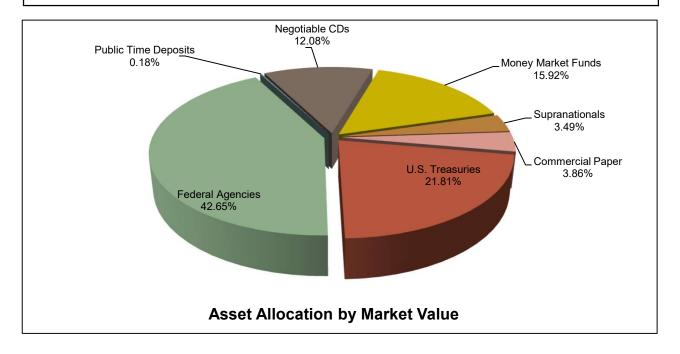
Average Daily Balance \$17,189,398,588

Net Earnings \$42,956,435

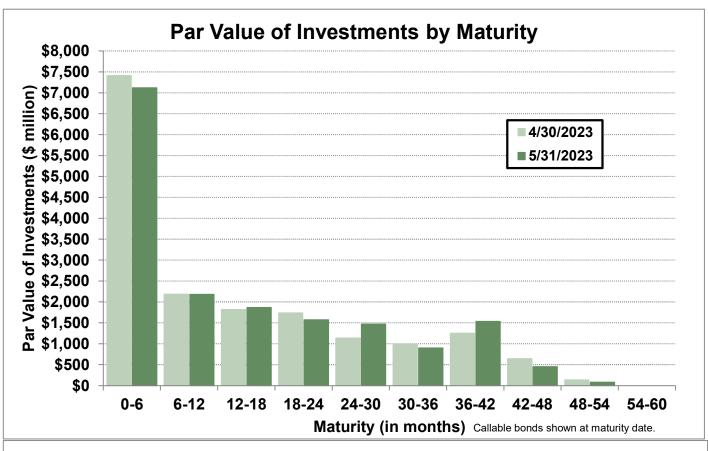
Earned Income Yield 2.94%

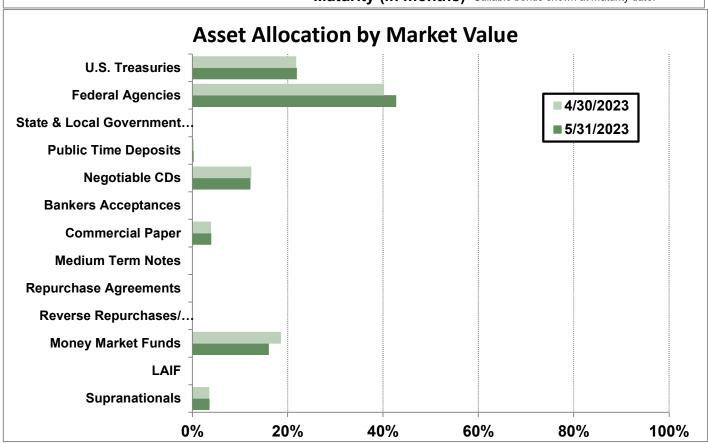
Weighted Average Maturity 414 days

		Par	Book	Market
Investment Type	(\$ million)	Value	Value	Value
U.S. Treasuries		3,875.0	\$ 3,877.9	\$ 3,642.8
Federal Agencies		7,346.9	7,329.4	7,123.8
Public Time Deposits		30.0	30.0	30.0
Negotiable CDs		2,020.0	2,020.0	2,017.0
Commercial Paper		650.0	631.5	645.2
Money Market Funds		2,659.4	2,659.4	2,659.4
Supranationals		604.2	611.2	582.7
Total	(17,185.5	\$ 17,159.5	\$ 16,701.0

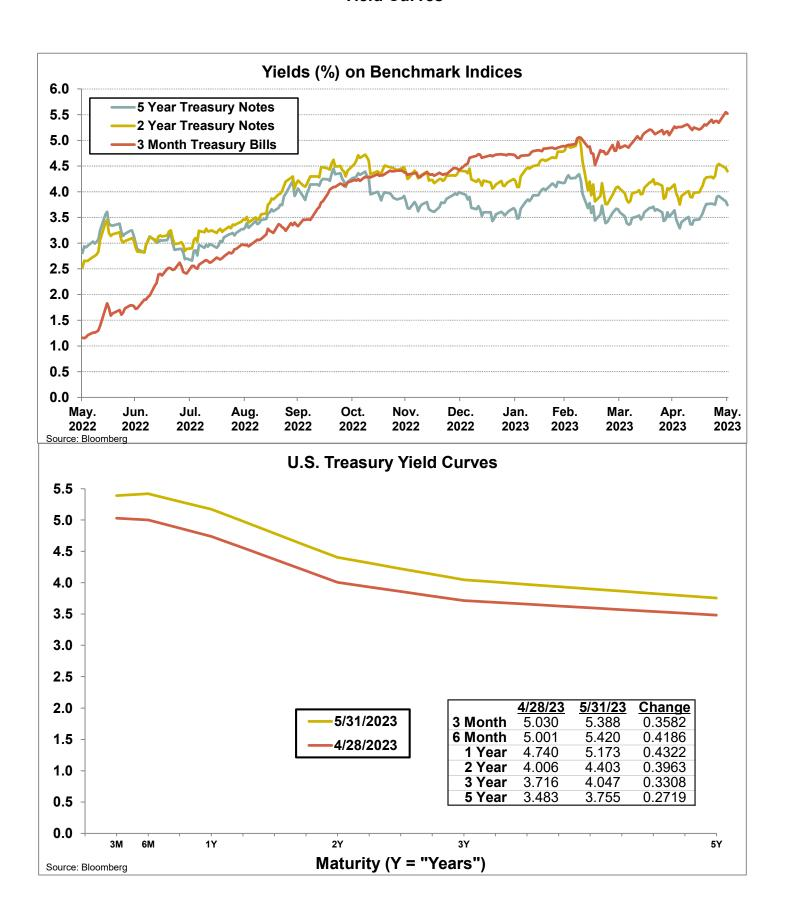


Portfolio Analysis





Yield Curves



Investment Inventory Pooled Fund

As of May 31, 2023

Maturity Description DUSIP Salver Name Data Coupon Pra Value Original Cost Book Value Market Value U.S. Treasuries 912226235 UNITED STATES TREASURY 6/39/2023 1.38 100,000.000 10,243,41 100,003.034 99,867.500 10.000.000 10,243,41 100,003.034 99,867.500 10.000.000 10,243,41 100,003.034 99,867.500 10.000.000 10,243,41 100,003.034 99,867.500 10.000.000 10,243,41 100,003.034 99,867.500 10.000.000 10,243,41 100,003.034 99,867.500 10.000.000 10,243,41 100,003.034 99,867.500 10.000.000 10,243,41 100,003.034 99,867.500 10.000.000 10,243,41 100,003.034 99,867.500 10.000.000 10,243,41 100,003.034 99,867.500 10.000.000 10,243,41 100,003.034 99,867.500 10.000.000 10,243,41 100,003.034 99,867.500 10.000.000 10,243,41 100,003.034 100,000.000 10,243,41 100,003.034 100,000.000 10,243,41 100,003.034 100,000.000 10,243,41 100,003.034 100,000.000 10,243,41 100,003.034 100,000.000 10,243,41 100,003.034 100,000.000 10,243,41 100,003.034 100,000.000 10,243,41 100,003.034 100,000.000 10,243,41 100,003.034 100,000.000 10,243,41 100,003.034 100,000.000 10,243,41 100,003.034 100,000.000 10,243,41 100,003.034 100,000.000 10,243,41 100,003.034 100,000.000 10,243,41 100,003.034 100,000.000 10,243,41 100,003.034 100,000.000 10,243,41 100,003.034 100,000.000 10,243,41 100,003.034 100,000.000 100,000.034 100,000.000 100,000.034 100,000.000 100,000.034 100,000.000 100,000.034 100,000.000 100,000.034 100,000.000 100,000.034 100,000.000 1	As of May 31, 2023								
U.S. Treasuries 9128282U7 UNITED STATES TREASURY 615/2023 0.25 \$ 150,000,000 \$ 150,136,719 \$ 150,002,357 \$ 144,671,875				<u>Maturity</u>				<u>Amortized</u>	
U.S. Treasuries 19222CCC U.S. Treasuries 1922CCCC U.S. Treasuries 19222CCC U.S. Treasuries 19222CCCC U.S. Treasuries 1922CCCC U.S. Treasuries 1922	Type of Investment	CUSIP	Issuer Name	<u>Date</u>		Par Value	Original Cost	Book Value	Market Value
U.S. Treasuries 91282CGK UNITED STATES TREASURY 6/30/2023 0.13 50,000,000 49,865,234 49,994,646 49,781,250 U.S. Treasuries 91282CAK7 UNITED STATES TREASURY 7/15/2023 1.25 100,000,000 102,439,453 100,171,944 99,328,125 U.S. Treasuries 91282CAK7 UNITED STATES TREASURY 9/15/2023 0.13 50,000,000 49,886,719 49,984,324 49,242,188 U.S. Treasuries 91282CBAB UNITED STATES TREASURY 11/15/2023 2.75 50,000,000 61,960,338 50,229,165 49,421,875 U.S. Treasuries 91282CCBAB UNITED STATES TREASURY 11/15/2023 0.13 150,000,000 148,613,281 149,644,071 145,898,438 128,515 128,2265 UNITED STATES TREASURY 13/12/224 0.85 100,000,000 79,996,094 99,274,183 97,199,375 U.S. Treasuries 91282CBB UNITED STATES TREASURY 1/13/12/224 0.50 50,000,000 57,996,094 99,274,183 97,199,375 U.S. Treasuries 91282CBB UNITED STATES TREASURY 1/13/12/224 0.50 50,000,000 5	U.S. Treasuries	912828ZU7	UNITED STATES TREASURY			150,000,000 \$	150,136,719 \$		
U.S. Treasuries 91282CAV UNITED STATES TREASURY 91382CAV UNITED STATES TREASURY 11/15/2023 91382CAV UNITED STATES TREASURY 13/12024 91382CAV UNITED STATES TREASURY 13/12025 91382CAV UNITED ST	U.S. Treasuries	912828S35	UNITED STATES TREASURY	6/30/2023	1.38	100,000,000	100,744,141	100,035,843	99,687,500
U.S. Treasuries 9128226707 UNITED STATES TREASURY 913826AZ U.S. Treasuries 9128226703 UNITED STATES TREASURY 913826AZ U.S. Treasuries 912822670 U.S. Treasuries 91282670 U.S. Treasuries 91282670 U.S. Treasuries 91	U.S. Treasuries	91282CCK5	UNITED STATES TREASURY	6/30/2023	0.13	50,000,000	49,865,234	49,994,646	49,781,250
U.S. Treasuries 91282CAR7 UNITED STATES TREASURY 915/2023 0.13 50,000,000 49,886,719 49,984,324 49,242,188 U.S. Treasuries 91282CBA8 UNITED STATES TREASURY 115/2023 0.13 150,000,000 148,613,281 149,644,071 145,888,438 U.S. Treasuries 91282CBA8 UNITED STATES TREASURY 13/12024 0.88 100,000,000 97,996,094 99,274,138 97,109,375 U.S. Treasuries 91282CBB6 UNITED STATES TREASURY 13/12024 2.50 50,000,000 50,250,000 50,952 49,685,338 U.S. Treasuries 91282CBB6 UNITED STATES TREASURY 13/12024 0.50 50,000,000 50,250,000 50,952 49,117,189 U.S. Treasuries 91282CBB1 UNITED STATES TREASURY 3/15/2024 0.25 50,000,000 50,250,000 50,952 49,117,189 U.S. Treasuries 91282CBB1 UNITED STATES TREASURY 3/15/2024 0.25 50,000,000 50,250,000 50,952 49,117,189 U.S. Treasuries 91282CBB1 UNITED STATES TREASURY 3/15/2024 0.25 50,000,000 50,250,000 50,952 49,117,189 U.S. Treasuries 91282CCB1 UNITED STATES TREASURY 3/15/2024 0.25 50,000,000 50,252,000 50,	U.S. Treasuries		UNITED STATES TREASURY	7/31/2023	1.25	100,000,000	102,439,453	100,171,994	99,328,125
U.S. Treasuries 91282CCR0 UNITED STATES TREASURY 1/31/2024 1/50 000,000 1/50 000,000 912826529 UNITED STATES TREASURY 1/31/2024 1/50 000,000 1/50 00	U.S. Treasuries		UNITED STATES TREASURY	9/15/2023	0.13	50,000,000		49,984,324	49,242,188
U.S. Treasuries 91282CCR0 UNITED STATES TREASURY 1/31/2024 1/50 000,000 1/50 000,000 912826529 UNITED STATES TREASURY 1/31/2024 1/50 000,000 1/50 00	U.S. Treasuries	912828WE6	UNITED STATES TREASURY	11/15/2023	2.75	50,000,000	51,960,938	50,229,165	49,421,875
U.S. Treasuries 912828666 UNITED STATES TREASURY 21/5/2024 2.75 5.0000,000 5.05,151,719 5.0,721,860 49,065,938 U.S. Treasuries 91282CBR1 UNITED STATES TREASURY 21/5/2024 2.75 5.0000,000 48,708,984 49,496,189 48,065,938 U.S. Treasuries 91282CCC3 UNITED STATES TREASURY 31/5/2024 2.05 5.0000,000 5.005,939 48,708,984 49,961,393 48,965,339 U.S. Treasuries 91282CCC3 UNITED STATES TREASURY 51/5/2024 2.05 5.0000,000 5.005,939 912828XT2 UNITED STATES TREASURY 51/5/2024 2.00 5.0000,000 5.263,672 5.0779,472 48,437,500 U.S. Treasuries 912828XT2 UNITED STATES TREASURY 71/5/2024 2.00 1.5. Treasuries 912828XT3 UNITED STATES TREASURY 71/5/2024 1.75 5.0000,000 5.263,672 5.0779,472 1.48,437,500 U.S. Treasuries 912828XT3 UNITED STATES TREASURY 71/5/2024 1.75 5.0000,000 5.261,938 5.0772,649 48,148,438 U.S. Treasuries 912828XM6 UNITED STATES TREASURY 71/5/2024 1.75 5.0000,000 5.261,938 5.0772,649 48,148,438 49,956,756 47,312,500 U.S. Treasuries 912828XM6 UNITED STATES TREASURY 10/31/2024 1.75 5.0000,000 5.1746,094 5.06,98,438 47,742,188 U.S. Treasuries 912828XM0 UNITED STATES TREASURY 12/31/2024 1.75 5.0000,000 5.1746,094 5.06,98,438 47,742,188 U.S. Treasuries 912828XM0 UNITED STATES TREASURY 12/31/2024 1.75 5.0000,000 5.1746,094 5.06,98,438 5.776,988 5.776,499 5.7742,188 5.776,988 5.777779 5.7776,988 5.77777,998 5.7776,988 5.7777	U.S. Treasuries	91282CBA8	UNITED STATES TREASURY	12/15/2023	0.13	150,000,000	148,613,281	149,644,071	145,898,438
U.S. Treasuries 912228666 UNITED STATES TREASURY 21/5/2024 2.75 5.000,000 5.05,25,107,178 50,721,860 49,085,938 U.S. Treasuries 91222CBR1 UNITED STATES TREASURY 91/22CCC3 UNITED STATES TREASURY 91/22CCC1 UNITED STATES TREASURY 91/22CCC1 UNITED STATES TREASURY 91/22CCC16 UNITED STATES TREASURY 91/24CCC16 UNITED STATES TREASURY 91/24CC16 UNITED	U.S. Treasuries	91282CDV0	UNITED STATES TREASURY	1/31/2024	0.88	100,000,000	97,996,094		97,109,375
U.S. Treasuries 91282CCC3 UNITED STATES TREASURY 5/15/2024 0.25 5.00,00,000 49,718,750 49,966,339 47,679,688 U.S. Treasuries 91282RXT2 UNITED STATES TREASURY 5/31/2024 0.20 5.00,00,000 52,283,672 50 148,777,790 142,406,250 U.S. Treasuries 91282RXT2 UNITED STATES TREASURY 7/15/2024 0.38 U.S. Treasuries 91282RXT2 UNITED STATES TREASURY 7/15/2024 0.38 U.S. Treasuries 91282RXT2 UNITED STATES TREASURY 7/15/2024 0.38 U.S. Treasuries 91282RXT3 UNITED STATES TREASURY 7/15/2024 0.38 U.S. Treasuries 91282RXT40 U	U.S. Treasuries		UNITED STATES TREASURY	1/31/2024	2.50	50,000,000	52,511,719	50,721,860	49,085,938
U.S. Treasuries 91282CG3 UNITED STATES TREASURY 5/15/2024 0.25 5.00,00,000 49,718,750 49,906,339 47,679,688 U.S. Treasuries 91282BXT2 UNITED STATES TREASURY 5/31/2024 0.20 5.00,00,000 52,263,672 50,779,472 48,437,500 U.S. Treasuries 91282BXT2 UNITED STATES TREASURY 7/15/2024 0.38 U.S. Treasuries 91282BXT2 UNITED STATES TREASURY 7/15/2024 0.38 U.S. Treasuries 91282BXT3 UNITED STATES TREASURY 7/15/2024 0.38 U.S. Treasuries 91282BXT3 UNITED STATES TREASURY 7/15/2024 0.38 U.S. Treasuries 91282BXT3 UNITED STATES TREASURY 7/31/2024 0.38 U.S. Treasuries 91282BXT3 UNITED STATES TREASURY 10/31/2024 0.38 U.S. Treasuries 91282BXT3 UNITED STATES TREASURY 11/15/2024 0.38 U.S. Treasuries 91282BXT3 UNITED STATES TREASURY 11/15/2024 0.38 0.38 0.00,00,000 0.52,226,563 0.59,294.73 0.73 0.75,813 0.75 U.S. Treasuries 91282BXT3 UNITED STATES TREASURY 12/31/2024 1.75 0.00,00,000 0.00 0.00 0.00 0.00 0.00 0	U.S. Treasuries	912828B66	UNITED STATES TREASURY	2/15/2024	2.75	50,000,000	50,250,000	50,095,926	49,117,188
U.S. Treasuries 19282CC2 UNITED STATES TREASURY 5/31/2024 2.00 5.000,000 49,718,750 49,906,339 47,679,688 U.S. Treasuries 19282CC13 UNITED STATES TREASURY 7/15/2024 2.00 5.0000,000 52,283,672 50,779,472 48,437,500 U.S. Treasuries 19282CC13 UNITED STATES TREASURY 7/15/2024 1.75 50,000,000 147,531,250 148,777,790 142,406,250 U.S. Treasuries 19282CC15 UNITED STATES TREASURY 8/15/2024 1.75 50,000,000 147,531,250 148,777,790 142,406,250 U.S. Treasuries 19282CT6 UNITED STATES TREASURY 8/15/2024 1.75 1.75 1.75 1.75 1.75 1.75 1.75 1.75	U.S. Treasuries		UNITED STATES TREASURY	3/15/2024	0.25	50,000,000	48,708,984	49,496,189	48,085,938
U.S. Treasuries 912828712 UNITED STATES TREASURY 5/51/2024 0.S. Treasuries 912828787 UNITED STATES TREASURY 7/51/2024 1.75 1.50 1.50 1.50 1.50 1.50 1.50 1.50 1.5	U.S. Treasuries		UNITED STATES TREASURY	5/15/2024	0.25	50,000,000	49,718,750	49,906,339	47,679,688
U.S. Treasuries 91282CPC1 U.S. Treasuries 91282CPC1 U.S. Treasuries 91282N97 U.S. Treasuries 91282N97 U.S. Treasuries 91282N96 U.S. Treasuries 91282N97 U.S. Treasuries 91282CAN3 U.S. Treasuries 9128CAN3 U.S. Treasur	U.S. Treasuries		UNITED STATES TREASURY	5/31/2024	2.00	50,000,000	52,263,672	50,779,472	48,437,500
U.S. Treasuries 912828767 U.NITED STATES TREASURY 815/2024 1.5 S 50,000,000 1.5 S 2210,938 1.5 S 50,000,000 1.5 Treasuries 912828780 U.NITED STATES TREASURY 815/2024 1.5 S 50,000,000 1.5 Treasuries 912828780 U.NITED STATES TREASURY 11/15/2024 1.5 S 50,000,000 1.5 Treasuries 912828790 U.NITED STATES TREASURY 11/15/2024 1.5 S 50,000,000 1.5 Treasuries 912828790 U.NITED STATES TREASURY 11/15/2024 1.7 S 50,000,000 1.5 Treasuries 912828790 U.NITED STATES TREASURY 11/15/2024 1.7 S 50,000,000 1.5 Treasuries 912828790 U.NITED STATES TREASURY 11/15/2024 1.7 S 50,000,000 1.5 Treasuries 912828270 U.NITED STATES TREASURY 11/15/2025 1.3 S 100,000,000 1.0 S 226,563 1.0 S 20,924,73 1.7 S 10,000,000 1.0 S 226,563 1.0 S 20,924,73 1.7 S 10,000,000 1.0 S 226,563 1.0 S 20,924,73 1.7 S 10,000,000 1.0 S 226,563 1.0 S 20,924,73 1.7 S 10,000,000 1.0 S 226,563 1.0 S 20,924,73 1.7 S 10,000,000 1.0 S 226,563 1.0 S 20,924,73 1.7 S 10,000,000 1.0 S 226,563 1.0 S 20,924,73 1.0 S 10,924,75 1.0 S 10,920,000 1.0 S 226,563 1.0 S 20,924,73 1.0 S 10,920,000 1.0 S 226,563 1.0 S 20,924,73 1.0 S 10,920,000 1.0 S 226,563 1.0 S 20,924,73 1.0 S 10,920,000 1.0 S 226,563 1.0 S 20,924,73 1.0 S 10,920,000 1.0 S 226,563 1.0 S 20,924,73 1.0 S 10,920,000 1.0 S 228,588 1.0 S 226,563 1.0 S 20,924,73 1.0 S 10,920,000 1.0 S 228,588 1.0 S 228,588 1.0 S 10,920,000 1.0 S 228,98,609 1.0 S 10,920,000 1.0 S 17,920,000	U.S. Treasuries		UNITED STATES TREASURY	7/15/2024	0.38	150,000,000	147,531,250	148,777,790	142,406,250
U.S. Treasuries 91282CAT6 U.S. Treasuries 91282R9M6 U.S. Treasuries 91282R52 U.S. Treasuries 91282R52 U.S. Treasuries 91282R2F0 U.S. Treasuries 91282R3F1 U.S. Treasuries 91282CAB7 U.S. Treasuries 9128	U.S. Treasuries		UNITED STATES TREASURY	7/31/2024	1.75	50,000,000	52,210,938	50,772,649	48,148,438
U.S. Treasuries 9128287M6 UNITED STATES TREASURY 10/31/2024 1.50 50.000.000 51,746,094 50,698,438 47,742,188 U.S. Treasuries 912828638 UNITED STATES TREASURY 11/15/2024 2.55 100.000.000 52,226,563 50,929,473 47,757,813 U.S. Treasuries 912828252 UNITED STATES TREASURY 12/31/2025 1.38 100.000.000 103.023,433 101.322,101 94,796,875 U.S. Treasuries 9128282C7 UNITED STATES TREASURY 2/28/2025 1.13 100.000.000 102.093,766 100.891,670 94,218,750 U.S. Treasuries 9128282C7 UNITED STATES TREASURY 2/28/2025 0.50 100.000.000 99,619,141 99,823,588 93,015,625 U.S. Treasuries 9128282LT UNITED STATES TREASURY 3/31/2025 0.38 50,000.000 49,615,234 49,813,617 46,281,250 U.S. Treasuries 9128282X1 UNITED STATES TREASURY 5/15/2025 2.13 50,000.000 52,849,609 51,506,011 47,828,125 U.S. Treasuries 91282CAR7 UNITED STATES TREASURY 6/30/2025 0.25 450,000.000 49,849,266,550 49,196,316 49,171,875 U.S. Treasuries 91282CAR7 UNITED STATES TREASURY 7/31/2025 0.25 100,000,000 98,822,266 99,359,935 91,656,250 U.S. Treasuries 91282CAR3 UNITED STATES TREASURY 9/30/2025 0.25 100,000,000 98,822,266 99,359,935 91,656,250 U.S. Treasuries 91282CAR3 UNITED STATES TREASURY 9/30/2025 0.25 100,000,000 98,802,266 99,359,935 91,656,250 U.S. Treasuries 91282CAR3 UNITED STATES TREASURY 9/30/2025 0.25 150,000,000 98,802,266 99,359,935 91,656,250 U.S. Treasuries 91282CAR3 UNITED STATES TREASURY 9/30/2025 0.25 150,000,000 98,90,625 99,125,303 91,312,500 U.S. Treasuries 91282CAR3 UNITED STATES TREASURY 9/30/2026 0.25 150,000,000 98,309,625 99,125,303 91,312,500 U.S. Treasuries 91282CAR3 UNITED STATES TREASURY 10/31/2025 0.25 150,000,000 98,726,563 99,320,614 90,937,500 U.S. Treasuries 91282CAR3 UNITED STATES TREASURY 9/30/2026 0.25 150,000,000 98,726,563 99,320,614 90,937,500 U.S. Treasuries 91282CABW UNITED STATES TREASURY 9/30/2026 0.25 150,000,000 98,726,563 99,320,614 90,937,500 U.S. Treasuries 91282CABW UNITED STATES TREASURY 9/30/2026 0.88 40,000,000 98,726,563 99,320,614 90,937,500 U.S. Treasuries 91282CCAW UNITED STATES TREASURY 9/30/2026 0.88 40,000,000 99	U.S. Treasuries		UNITED STATES TREASURY	8/15/2024	0.38	50,000,000	49,898,438	49,958,758	47,312,500
U.S. Treasuries 912828378 UNITED STATES TREASURY 11/15/2024 2.25 100,000.000 106,388.672 102,530.812 96,437,500 10.S. Treasuries 912828252 UNITED STATES TREASURY 1/31/2025 1.38 100,000,000 103,023,438 101,322.101 94,796.875 U.S. Treasuries 9128282C7 UNITED STATES TREASURY 2/28/2025 1.13 100,000,000 102,009,766 100,891,670 94,218,750 U.S. Treasuries 9128282C7 UNITED STATES TREASURY 3/31/2025 0.50 100,000,000 99,619,141 99,823,588 93,015,625 U.S. Treasuries 9128282L7 UNITED STATES TREASURY 4/30/2025 0.50 100,000,000 49,615,234 49,813,617 46,281,250 U.S. Treasuries 9128282B1 UNITED STATES TREASURY 4/30/2025 0.50 50,000,000 49,615,234 49,813,617 46,281,250 U.S. Treasuries 9128282B3 UNITED STATES TREASURY 5/15/2025 0.25 450,000,000 442,748,047 446,227,149 413,859,375 U.S. Treasuries 91282CAB7 UNITED STATES TREASURY 6/30/2025 0.25 450,000,000 442,748,047 446,227,149 413,859,375 U.S. Treasuries 91282CAB7 UNITED STATES TREASURY 9/15/2025 0.25 100,000,000 48,882,266 93,89,935 91,656,250 U.S. Treasuries 91282CAB7 UNITED STATES TREASURY 9/15/2025 0.25 100,000,000 48,887,00 49,196,316 49,171,875 U.S. Treasuries 91282CAB3 UNITED STATES TREASURY 9/15/2025 0.25 100,000,000 48,986,750 49,196,316 49,171,875 U.S. Treasuries 91282CAB3 UNITED STATES TREASURY 9/30/2025 0.25 100,000,000 48,986,750 49,196,316 49,171,875 U.S. Treasuries 91282CAB3 UNITED STATES TREASURY 9/30/2025 0.25 150,000,000 98,390,255 99,530,30 91,312,500 U.S. Treasuries 91282CAB3 UNITED STATES TREASURY 10/31/2025 0.25 150,000,000 99,392,578 99,633,872 90,966,750 U.S. Treasuries 91282CBW0 UNITED STATES TREASURY 10/31/2025 0.35 100,000,000 99,392,578 99,633,872 90,966,750 U.S. Treasuries 91282CBW0 UNITED STATES TREASURY 10/31/2026 0.75 100,000,000 99,392,578 99,633,872 90,966,750 U.S. Treasuries 91282CCBW0 UNITED STATES TREASURY 11/30/2026 1.55 150,000,000 449,880,850 449,864,418 409,781,250 U.S. Treasuries 91282CCBW0 UNITED STATES TREASURY 11/30/2026 1.55 150,000,000 449,880,86 449,864,418 409,781,250 U.S. Treasuries 91282CCBW0 UNITED STATES TREASURY 11/30/2026 1	U.S. Treasuries		UNITED STATES TREASURY	10/31/2024	1.50	50,000,000			47,742,188
U.S. Treasuries 91282870 UNITED STATES TREASURY 12/31/2024 1.75 50,000,000 52,226,563 50,929,473 47,757,813 U.S. Treasuries 9128282C7 UNITED STATES TREASURY 2/28/2025 1.38 10,000,000 103,023,438 101,322,101 94,796,875 U.S. Treasuries 9128282C7 UNITED STATES TREASURY 2/28/2025 1.39 10,000,000 102,009,766 100,891,670 94,218,750 U.S. Treasuries 9128282L7 UNITED STATES TREASURY 3/31/2025 0.50 100,000,000 99,619,141 99,823,588 93,015,625 U.S. Treasuries 9128282W3 UNITED STATES TREASURY 4/30/2025 0.38 50,000,000 49,615,234 49,813,617 46,281,250 U.S. Treasuries 9128282W3 UNITED STATES TREASURY 5/15/2025 2.13 50,000,000 52,849,609 51,506,011 47,828,125 U.S. Treasuries 91282CAB7 UNITED STATES TREASURY 5/15/2025 0.25 450,000,000 42,748,047 446,227,149 413,859,375 U.S. Treasuries 91282CAB7 UNITED STATES TREASURY 7/31/2025 0.25 450,000,000 48,968,750 49,196,316 49,171,875 U.S. Treasuries 91282CAB7 UNITED STATES TREASURY 9/15/2025 3.50 50,000,000 98,839,625 99,125,303 99,131,500 U.S. Treasuries 91282CAB7 UNITED STATES TREASURY 9/15/2025 0.25 100,000,000 98,839,625 99,125,303 99,131,500 U.S. Treasuries 91282CAB7 UNITED STATES TREASURY 9/30/2025 0.25 100,000,000 98,839,625 99,125,303 99,131,500 U.S. Treasuries 91282CAB7 UNITED STATES TREASURY 10/31/2025 0.25 150,000,000 147,425,781 148,666,543 136,500,000 U.S. Treasuries 91282CBW0 UNITED STATES TREASURY 4/30/2026 0.75 150,000,000 99,8726,563 99,330,614 90,937,500 U.S. Treasuries 91282CBW0 UNITED STATES TREASURY 4/30/2026 0.75 100,000,000 99,8726,563 99,330,614 90,937,500 U.S. Treasuries 91282CCBW1 UNITED STATES TREASURY 10/31/2026 0.75 100,000,000 99,8726,563 99,330,614 90,937,500 U.S. Treasuries 91282CCBW1 UNITED STATES TREASURY 4/30/2026 0.75 100,000,000 99,8726,563 99,330,614 90,937,500 U.S. Treasuries 91282CCBW1 UNITED STATES TREASURY 10/31/2026 0.75 50,000,000 449,880,859 449,854,418 409,781,250 U.S. Treasuries 91282CCBW1 UNITED STATES TREASURY 10/31/2026 0.75 50,000,000 444,860 74,990,484 40,997,868 U.S. Treasuries 91282CCBW1 UNITED STATES TREASURY 10/31/2026 0.75 50,00			UNITED STATES TREASURY			100,000,000			
U.S. Treasuries 912828ZC UNITED STATES TREASURY 2/28/2025 1.38 100,000,000 102,009.766 100,891.670 94.218,750 U.S. Treasuries 912828ZF0 UNITED STATES TREASURY 3/31/2025 0.50 100,000,000 99,619,141 99,823,588 93,015,625 U.S. Treasuries 912828ZL7 UNITED STATES TREASURY 4/30/2025 0.38 50,000,000 49,615,234 49,813,617 46,281,250 U.S. Treasuries 912828ZM3 UNITED STATES TREASURY 5/15/2025 2.13 50,000,000 42,748,047 446,227,149 413,859,375 U.S. Treasuries 91282CM3 UNITED STATES TREASURY 6/30/2025 0.25 450,000,000 42,748,047 446,227,149 413,859,375 U.S. Treasuries 91282CAR2 UNITED STATES TREASURY 9/15/2025 0.25 100,000,000 48,826,869 93,599,35 91,666,250 U.S. Treasuries 91282CAR3 UNITED STATES TREASURY 9/15/2025 0.25 100,000,000 48,986,750 49,196,316 49,171,875 U.S. Treasuries 91282CAR3 UNITED STATES TREASURY 9/15/2025 0.25 100,000,000 98,822,266 99,359,935 91,666,250 U.S. Treasuries 91282CAM3 UNITED STATES TREASURY 9/30/2025 0.25 100,000,000 98,390,625 99,125,303 91,312,500 U.S. Treasuries 91282CAB3 UNITED STATES TREASURY 9/30/2025 0.25 100,000,000 99,390,625 99,125,303 91,312,500 U.S. Treasuries 91282CBC4 UNITED STATES TREASURY 12/31/2025 0.38 100,000,000 99,392,578 99,633,872 90,968,750 U.S. Treasuries 91282CBC4 UNITED STATES TREASURY 4/30/2026 0.75 100,000,000 99,392,578 99,633,872 90,968,750 U.S. Treasuries 91282CBC4 UNITED STATES TREASURY 6/30/2026 0.88 450,000,000 49,489,80,859 449,854,418 409,781,250 U.S. Treasuries 91282CCBC4 UNITED STATES TREASURY 9/30/2026 0.88 450,000,000 49,489,80,859 449,854,418 409,781,250 U.S. Treasuries 91282CCBC4 UNITED STATES TREASURY 9/30/2026 0.88 450,000,000 49,489,80,859 449,854,418 409,781,250 U.S. Treasuries 91282CCBC4 UNITED STATES TREASURY 9/30/2026 0.88 450,000,000 49,489,80,859 449,854,418 409,781,250 U.S. Treasuries 91282CCBC4 UNITED STATES TREASURY 9/30/2026 0.88 450,000,000 49,489,80,859 449,854,418 409,781,250 U.S. Treasuries 91282CCBC4 UNITED STATES TREASURY 9/30/2026 0.75 50,000,000 49,489,80,859 49,855,418 409,781,250 U.S. Treasuries 91282CCBC4 UNITED STATES TREASURY	U.S. Treasuries								
U.S. Treasuries 912828ZF0	U.S. Treasuries		UNITED STATES TREASURY	1/31/2025	1.38	100.000.000	103.023.438	101.322.101	94.796.875
U.S. Treasuries 912828ZF0 UNITED STATES TREASURY 3/31/2025 0.50 100,000,000 99,619,141 99,823,588 93,015,625 U.S. Treasuries 912828ZL7 UNITED STATES TREASURY 4/30/2025 0.38 50,000,000 49,615,234 49,813,617 46,281,250 U.S. Treasuries 912828ZW3 UNITED STATES TREASURY 6/30/2025 0.25 450,000,000 42,748,047 446,227,149 413,859,375 U.S. Treasuries 91282CAP3 UNITED STATES TREASURY 7/31/2025 0.25 100,000,000 48,868,750 49,196,316 49,171,875 U.S. Treasuries 91282CAM3 UNITED STATES TREASURY 9/15/2025 3.50 50,000,000 48,988,750 49,196,316 49,171,875 U.S. Treasuries 91282CAM3 UNITED STATES TREASURY 9/30/2025 0.25 100,000,000 48,988,750 49,196,316 49,171,875 U.S. Treasuries 91282CAM3 UNITED STATES TREASURY 9/30/2025 0.25 150,000,000 98,796,625 99,932,030 99,125,003 91,312,500 U.S. Treasuries									
U.S. Treasuries 912828ZH7 UNITED STATES TREASURY 4/30/2025 0.38 50,000,000 49,615,234 49,813,617 46,281,250 U.S. Treasuries 912828ZM31 UNITED STATES TREASURY 5/15/2025 2.13 50,000,000 42,748,047 446,227,149 413,859,375 U.S. Treasuries 91282CAB7 UNITED STATES TREASURY 6/30/2025 0.25 450,000,000 42,748,047 446,227,149 413,859,375 U.S. Treasuries 91282CAB7 UNITED STATES TREASURY 7/31/2025 0.25 100,000,000 98,822,266 99,359,935 91,656,250 U.S. Treasuries 91282CAM3 UNITED STATES TREASURY 9/31/2025 0.25 100,000,000 48,968,750 49,196,316 49,171,875 U.S. Treasuries 91282CAT8 UNITED STATES TREASURY 9/31/2025 0.25 100,000,000 98,390,625 99,125,303 91,312,500 U.S. Treasuries 91282CBM3 UNITED STATES TREASURY 10/31/2025 0.25 150,000,000 147,425,781 148,666,543 136,500,000 U.S. Treasuries 91282CBW			UNITED STATES TREASURY			, ,	, ,		
U.S. Treasuries 912828XB1 UNITED STATES TREASURY 5/15/2025 2.13 50,000,000 52,849,609 51,506,011 47,828,125 U.S. Treasuries 912828ZW3 UNITED STATES TREASURY 6/30/2025 0.25 450,000,000 442,748,047 446,227,149 413,859,375 U.S. Treasuries 91282CAB7 UNITED STATES TREASURY 9/13/2025 0.25 100,000,000 98,822,266 99,359,935 91,666,250 U.S. Treasuries 91282CAR3 UNITED STATES TREASURY 9/15/2025 0.25 100,000,000 98,390,625 99,125,303 91,25,303 91,25,303 91,312,500 U.S. Treasuries 91282CAR3 UNITED STATES TREASURY 10/31/2025 0.25 150,000,000 147,425,781 148,666,543 136,500,000 U.S. Treasuries 91282CBC4 UNITED STATES TREASURY 10/31/2025 0.25 150,000,000 99,925,78 99,633,872 90,986,750 U.S. Treasuries 91282CBW0 UNITED STATES TREASURY 4/30/2026 0.75 100,000,000 104,988,859 449,854,414 409,781,250									· · · · · ·
U.S. Treasuries 91282CAR7 UNITED STATES TREASURY 7/31/2025 0.25 100,000,000 42,748,047 446,227,149 413,859,375 U.S. Treasuries 91282CAR7 UNITED STATES TREASURY 9/15/2025 3.50 50,000,000 48,968,750 49,196,316 49,171,875 U.S. Treasuries 91282CAR3 UNITED STATES TREASURY 9/15/2025 0.25 100,000,000 98,822,266 99,359,935 91,666,250 U.S. Treasuries 91282CAR3 UNITED STATES TREASURY 9/30/2025 0.25 100,000,000 98,390,625 99,125,303 91,312,500 U.S. Treasuries 91282CAT8 UNITED STATES TREASURY 10/31/2025 0.25 150,000,000 147,425,781 148,666,543 136,500,000 U.S. Treasuries 91282CBC4 UNITED STATES TREASURY 12/31/2025 0.38 100,000,000 98,726,563 99,320,614 90,937,500 U.S. Treasuries 91282CBW0 UNITED STATES TREASURY 4/30/2026 0.75 100,000,000 99,392,578 99,633,872 90,968,750 U.S. Treasuries 91282CBW0 UNITED STATES TREASURY 4/30/2026 0.75 100,000,000 99,392,578 99,633,872 90,968,750 U.S. Treasuries 91282CCJ8 UNITED STATES TREASURY 6/30/2026 0.75 100,000,000 49,800,859 449,854,418 409,781,250 U.S. Treasuries 91282CCJ8 UNITED STATES TREASURY 8/31/2026 0.75 50,000,000 49,449,219 49,636,366 45,085,938 U.S. Treasuries 91282CCCW0 UNITED STATES TREASURY 9/30/2026 0.75 50,000,000 49,449,219 49,636,363 45,085,938 U.S. Treasuries 91282CDQ1 UNITED STATES TREASURY 9/30/2026 0.75 50,000,000 414,667,578 147,945,440 136,804,688 U.S. Treasuries 91282CDQ1 UNITED STATES TREASURY 11/30/2026 1.25 150,000,000 47,107,422 47,821,413 45,546,875 U.S. Treasuries 91282CDG4 UNITED STATES TREASURY 12/31/2026 1.25 50,000,000 47,107,422 47,821,413 45,546,875 U.S. Treasuries 91282CEF4 UNITED STATES TREASURY 3/31/2027 2.50 25,000,000 47,107,422 47,821,413 45,546,875 U.S. Treasuries 91282CEF4 UNITED STATES TREASURY 3/31/2027 2.50 25,000,000 47,107,422 47,821,413 45,546,875 U.S. Treasuries 91282CEF4 UNITED STATES TREASURY 3/31/2027 2.50 25,000,000 50,000,000 50,000,000 99,999,915 99,995,500 Federal Agencies 313384GP3 FEDERAL HOME LOAN BANKS 6/2/2023 0.13 100,000,000 99,938,000 99,999,915 99,995,700 Federal Agencies 313384GP3 FEDERAL HOME LOAN BANKS 6/2/2023 0.13			UNITED STATES TREASURY			, ,	, ,		, ,
U.S. Treasuries 91282CAB7 UNITED STATES TREASURY 7/31/2025 0.25 100,000,000 98,822,266 99,359,935 91,656,250 U.S. Treasuries 91282CAM3 UNITED STATES TREASURY 9/15/2025 3.50 50,000,000 48,968,750 49,196,316 49,171,875 U.S. Treasuries 91282CAM3 UNITED STATES TREASURY 9/30/2025 0.25 100,000,000 98,390,625 99,125,303 91,312,500 U.S. Treasuries 91282CAT8 UNITED STATES TREASURY 10/31/2025 0.25 150,000,000 147,425,781 148,666,543 136,500,000 U.S. Treasuries 91282CBW0 UNITED STATES TREASURY 1/2/31/2025 0.38 100,000,000 98,726,563 99,320,614 90,937,500 U.S. Treasuries 91282CBW0 UNITED STATES TREASURY 4/30/2026 0.75 100,000,000 99,392,578 99,633,872 99,998,750 U.S. Treasuries 91282CCM9 UNITED STATES TREASURY 5/15/2026 1.63 100,000,000 104,093,750 102,537,632 93,250,000 U.S. Treasuries 91282CCD4			UNITED STATES TREASURY						
U.S. Treasuries 91282CFK2 UNITED STATES TREASURY 9/15/2025 3.50 50,000,000 48,968,750 49,196,316 49,171,875 U.S. Treasuries 91282CAT8 UNITED STATES TREASURY 9/30/2025 0.25 100,000,000 98,390,625 99,125,303 91,312,500 U.S. Treasuries 91282CAT8 UNITED STATES TREASURY 10/31/2025 0.25 150,000,000 147,425,781 148,666,543 136,500,000 U.S. Treasuries 91282CBC4 UNITED STATES TREASURY 12/31/2025 0.38 100,000,000 98,726,563 99,320,614 90,937,500 U.S. Treasuries 91282CBW0 UNITED STATES TREASURY 4/30/2026 0.75 100,000,000 104,093,750 102,537,632 99,250,000 U.S. Treasuries 91282CBW3 UNITED STATES TREASURY 6/30/2026 0.88 450,000,000 104,093,750 102,537,632 93,250,000 U.S. Treasuries 91282CCW3 UNITED STATES TREASURY 8/31/2026 0.75 50,000,000 449,880,859 449,854,418 409,781,250 U.S. Treasuries 91282CCW2 UNITED STATES TREASURY 8/31/2026 0.75 50,000,000 49,449,219 49,636,386 45,685,938 U.S. Treasuries 91282CCZ2 UNITED STATES TREASURY 8/31/2026 0.88 150,000,000 148,679,688 149,113,383 135,679,688 U.S. Treasuries 91282CCD4 UNITED STATES TREASURY 11/30/2026 1.25 150,000,000 147,267,578 147,945,440 136,804,688 U.S. Treasuries 91282CD4 UNITED STATES TREASURY 11/30/2026 1.25 150,000,000 147,267,578 147,945,440 136,804,688 U.S. Treasuries 91282CD4 UNITED STATES TREASURY 12/31/2026 1.25 50,000,000 147,267,578 147,945,440 136,804,688 U.S. Treasuries 91282CD4 UNITED STATES TREASURY 12/31/2026 1.25 50,000,000 147,267,578 147,945,440 136,804,688 U.S. Treasuries 91282CD4 UNITED STATES TREASURY 12/31/2026 1.25 50,000,000 147,267,578 147,945,440 136,804,688 U.S. Treasuries 91282CD4 UNITED STATES TREASURY 12/31/2026 1.25 50,000,000 147,267,578 147,945,440 136,804,688 U.S. Treasuries 91282CD4 UNITED STATES TREASURY 12/31/2026 1.25 50,000,000 147,267,578 147,945,440 136,804,688 U.S. Treasuries 91282CD4 UNITED STATES TREASURY 12/31/2026 1.25 50,000,000 147,267,578 147,945,440 136,804,688 U.S. Treasuries 91282CD4 UNITED STATES TREASURY 12/31/2026 1.25 50,000,000 147,267,578 147,945,440 136,804,688 U.S. Treasuries 91282CD4 UNITED STATES TREASURY 12/	U.S. Treasuries		UNITED STATES TREASURY						
U.S. Treasuries 91282CAM3 UNITED STATES TREASURY 9/30/2025 0.25 150,000,000 98,390,625 99,125,303 91,312,500 U.S. Treasuries 91282CBC4 UNITED STATES TREASURY 10/31/2025 0.25 150,000,000 147,425,781 148,666,543 136,500,000 U.S. Treasuries 91282CBC4 UNITED STATES TREASURY 12/31/2025 0.38 100,000,000 98,726,563 99,320,614 90,937,500 U.S. Treasuries 91282CBW0 UNITED STATES TREASURY 4/30/2026 0.75 100,000,000 99,392,578 99,633,872 90,968,750 U.S. Treasuries 91282CBW0 UNITED STATES TREASURY 5/15/2026 1.63 100,000,000 104,093,750 102,537,632 93,250,000 U.S. Treasuries 91282CCJ8 UNITED STATES TREASURY 6/30/2026 0.88 450,000,000 449,880,859 449,854,418 409,781,250 U.S. Treasuries 91282CCW9 UNITED STATES TREASURY 8/31/2026 0.75 50,000,000 49,449,219 49,636,386 45,085,938 U.S. Treasuries 91282CCZ2 UNITED STATES TREASURY 9/30/2026 0.88 150,000,000 148,679,688 149,113,383 135,679,688 U.S. Treasuries 91282CDZ4 UNITED STATES TREASURY 9/30/2026 1.25 150,000,000 147,267,578 147,945,440 136,804,688 U.S. Treasuries 91282CDZ4 UNITED STATES TREASURY 11/30/2026 1.25 50,000,000 147,267,578 147,945,440 136,804,688 U.S. Treasuries 91282CDZ4 UNITED STATES TREASURY 12/31/2026 1.25 50,000,000 147,107,422 47,821,413 45,546,875 U.S. Treasuries 91282CEF4 UNITED STATES TREASURY 3/31/2027 2.50 25,000,000 24,757,813 24,813,835 23,746,094 Subtotals 133384GP3 FEDERAL HOME LOAN BANKS 6/2/2023 0.13 \$15,000,000 74,488,667 74,990,167 74,989,995 Federal Agencies 313384GP8 FEDERAL HOME LOAN BANKS 6/2/2023 0.13 50,000,000 49,631,722 49,960,542 49,959,600 Federal Agencies 313384GP8 FEDERAL FARM CREDIT BANKS FU 6/14/2023 0.13 50,000,000 49,631,722 49,960,542 49,959,600 Federal Agencies 313384HD4 FEDERAL HOME LOAN BANKS 6/12/2023 0.00 55,000,000 54,526,083 54,882,292 54,887,030 Federal Agencies 313384HD4 FEDERAL HOME LOAN BANKS 6/12/2023 0.00 100,000,000 99,074,688 99,737,500 99,723,900 Federal Agencies 313384HD4 FEDERAL HOME LOAN BANKS 6/12/2023 0.00 100,000,000 99,074,688 99,737,500 99,723,900 99,723,900 99,723,900 99,723,900 99,723,900 99,723,900 99,723	U.S. Treasuries		UNITED STATES TREASURY			50.000.000	, ,	, ,	, ,
U.S. Treasuries 91282CAT8 UNITED STATES TREASURY 10/31/2025 0.25 150,000,000 147,425,781 148,666,543 136,500,000 U.S. Treasuries 91282CBC4 UNITED STATES TREASURY 12/31/2025 0.38 100,000,000 98,726,563 99,320,614 90,937,500 U.S. Treasuries 91282CBW0 UNITED STATES TREASURY 4/30/2026 0.75 100,000,000 99,392,578 99,633,872 90,968,750 U.S. Treasuries 91282CBW0 UNITED STATES TREASURY 6/30/2026 1.63 100,000,000 104,093,750 102,537,632 93,250,000 U.S. Treasuries 91282CCJ8 UNITED STATES TREASURY 6/30/2026 0.88 450,000,000 449,880,859 449,854,418 409,781,250 U.S. Treasuries 91282CCV9 UNITED STATES TREASURY 8/31/2026 0.75 50,000,000 49,449,219 49,636,386 45,085,938 U.S. Treasuries 91282CDX4 UNITED STATES TREASURY 9/30/2026 0.88 150,000,000 148,679,688 149,113,383 135,679,688 U.S. Treasuries 91282CDX4 UNITED STATES TREASURY 11/30/2026 1.25 150,000,000 147,267,578 147,945,440 136,804,688 U.S. Treasuries 91282CDX4 UNITED STATES TREASURY 12/31/2026 1.25 50,000,000 47,107,422 47,821,413 45,546,875 U.S. Treasuries 91282CEF4 UNITED STATES TREASURY 12/31/2026 1.25 50,000,000 24,757,813 24,813,835 23,746,094 U.S. Treasuries 91282CEF4 UNITED STATES TREASURY 3/31/2027 2.50 25,000,000 24,757,813 24,813,835 23,746,094 U.S. Treasuries 91282CEF4 UNITED STATES TREASURY 3/31/2027 2.50 25,000,000 47,107,422 47,821,413 45,546,875 U.S. Treasuries 91282CEF4 UNITED STATES TREASURY 3/31/2027 2.50 25,000,000 24,757,813 24,813,835 23,746,094 U.S. Treasuries 91282CEF4 UNITED STATES TREASURY 3/31/2027 2.50 25,000,000 99,938,000 99,99,991 99,995,700 Federal Agencies 313384GP8 FEDERAL HOME LOAN BANKS 6/2/2023 0.13 100,000,000 99,938,000 99,999,991 99,985,700 Federal Agencies 313384GP8 FEDERAL FARM CREDIT BANKS FU 6/2/2023 0.13 50,000,000 49,864,850 49,997,546 49,907,550 Federal Agencies 313384GP8 FEDERAL FARM CREDIT BANKS FU 6/2/2023 0.00 50,000,000 49,864,850 49,997,546 49,907,550 Federal Agencies 313384GP8 FEDERAL HOME LOAN BANKS 6/16/2023 0.00 50,000,000 99,074,688 99,737,500 99,723,900 Federal Agencies 313384HD4 FEDERAL HOME LOAN BANKS 6/21/2023									
U.S. Treasuries 91282CBV0 UNITED STATES TREASURY 4/30/2026 0.75 100,000,000 99,392,578 99,633,872 90,963,750 U.S. Treasuries 91282B836 UNITED STATES TREASURY 6/30/2026 1.63 100,000,000 104,093,750 102,537,632 93,250,000 U.S. Treasuries 91282B2CJ8 UNITED STATES TREASURY 6/30/2026 0.88 450,000,000 449,880,859 449,854,418 409,781,250 U.S. Treasuries 91282CCJ8 UNITED STATES TREASURY 8/31/2026 0.75 50,000,000 49,449,219 49,636,386 45,085,938 U.S. Treasuries 91282CCZ2 UNITED STATES TREASURY 9/30/2026 0.88 150,000,000 144,679,688 149,113,383 135,679,688 U.S. Treasuries 91282CCZ2 UNITED STATES TREASURY 9/30/2026 0.88 150,000,000 147,267,578 147,945,440 136,804,688 U.S. Treasuries 91282CCZ1 UNITED STATES TREASURY 11/30/2026 1.25 150,000,000 147,267,578 147,945,440 136,804,688 U.S. Treasuries 91282CCZ1 UNITED STATES TREASURY 12/31/2026 1.25 50,000,000 147,107,422 47,821,413 45,546,875 U.S. Treasuries 91282CEF4 UNITED STATES TREASURY 3/31/2027 2.50 25,000,000 24,757,813 24,813,835 23,746,094 U.S. Treasuries 91282CEF4 UNITED STATES TREASURY 3/31/2027 2.50 25,000,000 34,757,813 24,813,835 23,746,094 U.S. Treasuries 91282CEF4 UNITED STATES TREASURY 3/31/2027 2.50 25,000,000 47,107,422 47,821,413 45,546,875 U.S. Treasuries 91282CEF4 UNITED STATES TREASURY 3/31/2027 2.50 25,000,000 47,107,422 47,821,413 45,546,875 U.S. Treasuries 91282CEF4 UNITED STATES TREASURY 3/31/2027 2.50 25,000,000 47,107,422 47,821,413 45,546,875 U.S. Treasuries 91282CEF4 UNITED STATES TREASURY 3/31/2027 2.50 25,000,000 47,107,422 47,821,413 45,546,875 U.S. Treasuries 91282CEF4 UNITED STATES TREASURY 3/31/2027 2.50 25,000,000 47,107,422 47,821,413 45,546,875 U.S. Treasuries 91282CEF4 UNITED STATES TREASURY 3/31/2027 2.50 25,000,000 47,107,422 47,821,413 45,546,875 U.S. Treasuries 91282CEF4 UNITED STATES TREASURY 3/31/2027 2.50 25,000,000 47,107,422 47,821,413 45,546,875 U.S. Treasuries 91282CEF4 UNITED STATES TREASURY 3/31/2027 2.50 25,000,000 47,107,422 47,821,413 45,546,875 U.S. Treasuries 91282CEF4 UNITED STATES TREASURY 3/31/2027 2.50 25,000,000 47,	U.S. Treasuries		UNITED STATES TREASURY	10/31/2025	0.25	150,000,000			
U.S. Treasuries 91282CBW0 UNITED STATES TREASURY 4/30/2026 0.75 100,000,000 99,392,578 99,633,872 90,968,750 U.S. Treasuries 91282CCJ8 UNITED STATES TREASURY 6/30/2026 1.63 100,000,000 104,093,750 102,537,632 93,250,000 U.S. Treasuries 91282CCJ8 UNITED STATES TREASURY 6/30/2026 0.88 450,000,000 449,880,859 449,854,418 409,781,250 U.S. Treasuries 91282CCW9 UNITED STATES TREASURY 8/31/2026 0.75 50,000,000 49,449,219 49,636,386 45,085,938 U.S. Treasuries 91282CCZ2 UNITED STATES TREASURY 9/30/2026 0.88 150,000,000 148,679,688 149,113,383 135,679,688 U.S. Treasuries 91282CDK4 UNITED STATES TREASURY 11/30/2026 1.25 150,000,000 147,267,578 147,945,440 136,804,688 U.S. Treasuries 91282CDQ1 UNITED STATES TREASURY 12/31/2026 1.25 50,000,000 47,107,422 47,821,413 45,546,875 U.S. Treasuries 91282CEF4 UNITED STATES TREASURY 3/31/2027 2.50 25,000,000 24,757,813 24,813,835 23,746,094 Subtotals 13384GJ2 FEDERAL HOME LOAN BANKS 6/2/2023 0.13 15,000,000 74,488,667 74,990,167 74,989,950 Federal Agencies 313384GJ2 FEDERAL HOME LOAN BANKS 6/2/2023 0.13 100,000,000 99,938,000 99,999,915 99,985,700 Federal Agencies 313384GP8 FEDERAL HOME LOAN BANKS FU 6/2/2023 0.13 100,000,000 49,631,722 49,960,542 49,959,600 Federal Agencies 313384GP9 FEDERAL HOME LOAN BANKS 6/14/2023 0.13 50,000,000 49,6631,722 49,960,542 49,959,600 Federal Agencies 313384HD4 FEDERAL HOME LOAN BANKS 6/14/2023 0.00 50,000,000 49,663,720 49,97,550 Federal Agencies 313384HD4 FEDERAL HOME LOAN BANKS 6/14/2023 0.00 50,000,000 49,663,720 49,97,546 49,907,550 Federal Agencies 313384HD4 FEDERAL HOME LOAN BANKS 6/14/2023 0.00 50,000,000 49,663,700 99,734,688 99,737,500 99,723,900 Federal Agencies 313384HD4 FEDERAL HOME LOAN BANKS 6/14/2023 0.00 50,000,000 49,663,685 49,997,546 49,907,550 Federal Agencies 313384HD4 FEDERAL HOME LOAN BANKS 6/14/2023 0.00 50,000,000 49,663,685 49,997,546 49,907,550 Federal Agencies 313384HD4 FEDERAL HOME LOAN BANKS 6/14/2023 0.00 50,000,000 49,663,685 49,997,546 49,907,550 Federal Agencies 313384HD4 FEDERAL HOME LOAN BANKS 6/14/2023 0.00 50,00	U.S. Treasuries								
U.S. Treasuries 91282CCJ8 UNITED STATES TREASURY 5/15/2026 1.63 100,000,000 104,093,750 102,537,632 93,250,000 U.S. Treasuries 91282CCJ8 UNITED STATES TREASURY 6/30/2026 0.88 450,000,000 449,880,859 449,854,418 409,781,250 U.S. Treasuries 91282CCW9 UNITED STATES TREASURY 8/31/2026 0.75 50,000,000 49,449,219 49,636,386 45,085,938 U.S. Treasuries 91282CCZ2 UNITED STATES TREASURY 9/30/2026 0.88 150,000,000 148,679,688 149,113,383 135,679,688 U.S. Treasuries 91282CDK4 UNITED STATES TREASURY 11/30/2026 1.25 150,000,000 147,267,578 147,945,440 136,804,688 U.S. Treasuries 91282CDQ1 UNITED STATES TREASURY 12/31/2026 1.25 50,000,000 47,107,422 47,821,413 45,546,875 U.S. Treasuries 91282CEF4 UNITED STATES TREASURY 3/31/2027 2.50 25,000,000 24,757,813 24,813,835 23,746,094 Subtotals 91282CEF4 UNITED STATES TREASURY 3/31/2027 2.50 25,000,000 24,757,813 24,813,835 23,746,094 Subtotals 91282CEF4 UNITED STATES TREASURY 3/31/2027 2.50 25,000,000 \$14,986,200 \$14,999,981 \$14,997,855 Federal Agencies 313384GJ2 FEDERAL HOME LOAN BANKS 6/2/2023 5.26 75,000,000 74,488,667 74,990,167 74,989,950 Federal Agencies 313384GP3 FEDERAL FARM CREDIT BANKS FU 6/2/2023 0.13 100,000,000 99,938,000 99,999,915 99,985,700 Federal Agencies 313384GP8 FEDERAL HOME LOAN BANKS 6/2/2023 0.00 50,000,000 49,631,722 49,960,542 49,959,600 Federal Agencies 313384GP9 FEDERAL HOME LOAN BANKS 6/16/2023 0.00 55,000,000 54,526,083 54,892,292 54,887,030 Federal Agencies 313384HD4 FEDERAL HOME LOAN BANKS 6/21/2023 0.00 100,000,000 99,074,688 99,737,500 99,723,900									
U.S. Treasuries 91282CCZ9 UNITED STATES TREASURY 6/30/2026 0.88 450,000,000 449,880,859 449,854,418 409,781,250 U.S. Treasuries 91282CCZ9 UNITED STATES TREASURY 9/30/2026 0.75 50,000,000 49,449,219 49,636,386 45,085,938 U.S. Treasuries 91282CCZ2 UNITED STATES TREASURY 9/30/2026 0.88 150,000,000 148,679,688 149,113,383 135,679,688 U.S. Treasuries 91282CDK4 UNITED STATES TREASURY 11/30/2026 1.25 150,000,000 147,267,578 147,945,440 136,804,688 U.S. Treasuries 91282CDQ1 UNITED STATES TREASURY 12/31/2026 1.25 50,000,000 47,107,422 47,821,413 45,546,875 U.S. Treasuries 91282CEF4 UNITED STATES TREASURY 3/31/2027 2.50 25,000,000 24,757,813 24,813,835 23,746,094 Subtotals 0.90 \$3,875,000,000 \$14,986,200 \$14,999,981 \$14,997,855 Federal Agencies 313384GJ2 FEDERAL HOME LOAN BANKS 6/2/2023 5.26 75,000,000 74,488,667 74,990,167 74,989,950 Federal Agencies 313384GP8 FEDERAL FARM CREDIT BANKS FU 6/2/2023 0.13 100,000,000 99,938,000 99,999,915 99,985,700 Federal Agencies 313384GP8 FEDERAL HOME LOAN BANKS 6/7/2023 0.00 50,000,000 49,631,722 49,960,542 49,959,600 Federal Agencies 313384GP9 FEDERAL HOME LOAN BANKS FU 6/14/2023 0.13 50,000,000 49,864,850 49,997,546 49,997,550 Federal Agencies 313384GP9 FEDERAL HOME LOAN BANKS FU 6/14/2023 0.13 50,000,000 54,526,083 54,882,292 54,887,030 Federal Agencies 313384HD4 FEDERAL HOME LOAN BANKS 6/21/2023 0.00 55,000,000 54,526,083 54,882,292 54,887,030 Federal Agencies 313384HD4 FEDERAL HOME LOAN BANKS 6/21/2023 0.00 100,000,000 99,074,688 99,737,500 99,723,900	U.S. Treasuries		UNITED STATES TREASURY	5/15/2026	1.63	100,000,000	104,093,750	102,537,632	93,250,000
U.S. Treasuries 91282CCW9 UNITED STATES TREASURY 8/31/2026 0.75 50,000,000 49,449,219 49,636,386 45,085,938 U.S. Treasuries 91282CCZ2 UNITED STATES TREASURY 9/30/2026 0.88 150,000,000 148,679,688 149,113,383 135,679,688 U.S. Treasuries 91282CDK4 UNITED STATES TREASURY 11/30/2026 1.25 150,000,000 147,267,578 147,945,440 136,804,688 U.S. Treasuries 91282CDQ1 UNITED STATES TREASURY 12/31/2026 1.25 50,000,000 47,107,422 47,821,413 45,546,875 U.S. Treasuries 91282CEF4 UNITED STATES TREASURY 3/31/2027 2.50 25,000,000 24,757,813 24,813,835 23,746,094 Subtotals 0.90 \$ 3,875,000,000 \$ 3,877,925,781 \$ 3,870,613,471 \$ 3,642,792,969									
U.S. Treasuries 91282CCZ2 UNITED STATES TREASURY 9/30/2026 0.88 150,000,000 148,679,688 149,113,383 135,679,688 U.S. Treasuries 91282CDK4 UNITED STATES TREASURY 11/30/2026 1.25 150,000,000 147,267,578 147,945,440 136,804,688 U.S. Treasuries 91282CDQ1 UNITED STATES TREASURY 12/31/2026 1.25 50,000,000 47,107,422 47,821,413 45,546,875 U.S. Treasuries 91282CEF4 UNITED STATES TREASURY 3/31/2027 2.50 25,000,000 24,757,813 24,813,835 23,746,094 Subtotals 0.90 \$ 3,875,000,000 \$ 3,877,925,781 \$ 3,870,613,471 \$ 3,642,792,969	U.S. Treasuries		UNITED STATES TREASURY			50.000.000	, ,	, ,	, ,
U.S. Treasuries 91282CDK4 UNITED STATES TREASURY 11/30/2026 1.25 150,000,000 147,267,578 147,945,440 136,804,688 U.S. Treasuries 91282CDQ1 UNITED STATES TREASURY 12/31/2026 1.25 50,000,000 47,107,422 47,821,413 45,546,875 U.S. Treasuries 91282CEF4 UNITED STATES TREASURY 3/31/2027 2.50 25,000,000 24,757,813 24,813,835 23,746,094 Subtotals 0.90 \$ 3,875,000,000 \$ 3,877,925,781 \$ 3,870,613,471 \$ 3,642,792,969									
U.S. Treasuries 91282CDQ1 91282CEF4 UNITED STATES TREASURY 3/31/2027 2.50 25,000,000 47,107,422 47,821,413 45,546,875 23,746,094 3/31/2027 2.50 25,000,000 24,757,813 24,813,835 23,746,094 3/31/2027 2.50 25,000,000 \$ 3,877,925,781 \$ 3,870,613,471 \$ 3,642,792,969									
U.S. Treasuries 91282CEF4 UNITED STATES TREASURY 3/31/2027 2.50 25,000,000 24,757,813 24,813,835 23,746,094 Subtotals 0.90 3,875,000,000 3,877,925,781 3,870,613,471 3,642,792,969 Federal Agencies 3130AMRY0 FEDERAL HOME LOAN BANKS 6/2/2023 0.13 15,000,000 14,986,200 14,999,981 \$ 14,997,855 Federal Agencies 313384GJ2 FEDERAL HOME LOAN BANKS 6/2/2023 5.26 75,000,000 74,488,667 74,990,167 74,989,950 Federal Agencies 31338MF31 FEDERAL FARM CREDIT BANKS FU 6/2/2023 0.13 100,000,000 99,938,000 99,999,915 99,985,700 Federal Agencies 313384GP8 FEDERAL HOME LOAN BANKS 6/7/2023 0.00 50,000,000 49,864,850 49,960,542 49,950,550 Federal Agencies 313384GY9 FEDERAL HOME LOAN BANKS 6/16/2023 0.00 55,000,000 54,526,083 54,892,292 54,887,030 Federal Agencies 313384HD4 FEDERAL HOME LOAN BANKS 6/16/2023 0.00 <td></td> <td></td> <td>UNITED STATES TREASURY</td> <td>12/31/2026</td> <td></td> <td></td> <td></td> <td></td> <td></td>			UNITED STATES TREASURY	12/31/2026					
Subtotals 0.90 \$ 3,875,000,000 \$ 3,877,925,781 \$ 3,870,613,471 \$ 3,642,792,969 Federal Agencies 3130AMRY0 FEDERAL HOME LOAN BANKS 6/2/2023 0.13 \$ 15,000,000 \$ 14,986,200 \$ 14,999,981 \$ 14,997,855 Federal Agencies 313384GJ2 FEDERAL HOME LOAN BANKS 6/2/2023 5.26 75,000,000 74,488,667 74,990,167 74,988,950 Federal Agencies 31338MF31 FEDERAL FARM CREDIT BANKS FU 6/2/2023 0.13 100,000,000 99,938,000 99,999,915 99,985,700 Federal Agencies 313384GP8 FEDERAL HOME LOAN BANKS 6/7/2023 0.00 50,000,000 49,864,850 49,960,542 49,960,542 49,957,550 Federal Agencies 31338H96 FEDERAL FARM CREDIT BANKS FU 6/14/2023 0.13 50,000,000 49,864,850 49,997,546 49,907,550 Federal Agencies 313384GY9 FEDERAL HOME LOAN BANKS 6/16/2023 0.00 55,000,000 54,526,083 54,892,292 54,887,030 Federal Agencies 313384HD4 FEDERAL HOME LOAN BANKS									
Federal Agencies 3130AMRY0 FEDERAL HOME LOAN BANKS 6/2/2023 0.13 \$ 15,000,000 \$ 14,986,200 \$ 14,999,981 \$ 14,997,855 Federal Agencies 313384GJ2 FEDERAL HOME LOAN BANKS 6/2/2023 5.26 75,000,000 74,488,667 74,990,167 74,989,950 Federal Agencies 3133EMF31 FEDERAL FARM CREDIT BANKS FU 6/2/2023 0.13 100,000,000 99,938,000 99,999,915 99,985,700 Federal Agencies 313384GP8 FEDERAL HOME LOAN BANKS 6/7/2023 0.00 50,000,000 49,631,722 49,960,542 49,959,600 Federal Agencies 3133EMH96 FEDERAL FARM CREDIT BANKS FU 6/14/2023 0.13 50,000,000 49,864,850 49,997,546 49,907,550 Federal Agencies 313384GY9 FEDERAL HOME LOAN BANKS 6/16/2023 0.00 55,000,000 54,526,083 54,892,292 54,887,030 Federal Agencies 313384HD4 FEDERAL HOME LOAN BANKS 6/21/2023 0.00 100,000,000 99,074,688 99,737,500 99,723,900		0.20202.			0.90 \$	3,875,000,000 \$			3,642,792,969
Federal Agencies 313384GJ2 FEDERAL HOME LOAN BANKS 6/2/2023 5.26 75,000,000 74,488,667 74,990,167 74,989,950 Federal Agencies 3133EMF31 FEDERAL FARM CREDIT BANKS FU 6/2/2023 0.13 100,000,000 99,938,000 99,999,915 99,985,700 Federal Agencies 3133EMH96 FEDERAL HOME LOAN BANKS 6/7/2023 0.00 50,000,000 49,631,722 49,960,542 49,959,600 Federal Agencies 3133EMH96 FEDERAL FARM CREDIT BANKS FU 6/14/2023 0.13 50,000,000 49,864,850 49,997,546 49,907,550 Federal Agencies 313384GY9 FEDERAL HOME LOAN BANKS 6/16/2023 0.00 55,000,000 54,526,083 54,892,292 54,887,030 Federal Agencies 313384HD4 FEDERAL HOME LOAN BANKS 6/21/2023 0.00 100,000,000 99,074,688 99,737,500 99,723,900					•				· · · · · ·
Federal Agencies 313384GJ2 FEDERAL HOME LOAN BANKS 6/2/2023 5.26 75,000,000 74,488,667 74,990,167 74,989,950 Federal Agencies 3133EMF31 FEDERAL FARM CREDIT BANKS FU 6/2/2023 0.13 100,000,000 99,938,000 99,999,915 99,985,700 Federal Agencies 3133EMH96 FEDERAL HOME LOAN BANKS 6/7/2023 0.00 50,000,000 49,631,722 49,960,542 49,959,600 Federal Agencies 3133EMH96 FEDERAL FARM CREDIT BANKS FU 6/14/2023 0.13 50,000,000 49,864,850 49,997,546 49,907,550 Federal Agencies 313384GY9 FEDERAL HOME LOAN BANKS 6/16/2023 0.00 55,000,000 54,526,083 54,892,292 54,887,030 Federal Agencies 313384HD4 FEDERAL HOME LOAN BANKS 6/21/2023 0.00 100,000,000 99,074,688 99,737,500 99,723,900	Federal Agencies	3130AMRY0	FEDERAL HOME LOAN BANKS	6/2/2023	0.13 \$	15,000,000 \$	14,986,200 \$	14,999,981	14,997,855
Federal Agencies 3133EMF31 FEDERAL FARM CREDIT BANKS FU 6/2/2023 6/2/2023 0.13 100,000,000 99,938,000 99,999,915 99,985,700 Federal Agencies 313384GP8 FEDERAL HOME LOAN BANKS 6/7/2023 0.00 50,000,000 49,631,722 49,960,542 49,959,600 Federal Agencies 3133EMH96 FEDERAL FARM CREDIT BANKS FU 6/14/2023 0.13 50,000,000 49,864,850 49,997,546 49,907,550 Federal Agencies 313384GY9 FEDERAL HOME LOAN BANKS 6/16/2023 0.00 55,000,000 54,526,083 54,892,292 54,887,030 Federal Agencies 313384HD4 FEDERAL HOME LOAN BANKS 6/21/2023 0.00 100,000,000 99,074,688 99,737,500 99,723,900	ū						74,488,667		
Federal Agencies 313384GP8 FEDERAL HOME LOAN BANKS 6/7/2023 0.00 50,000,000 49,631,722 49,960,542 49,959,600 Federal Agencies 3133EMH96 FEDERAL FARM CREDIT BANKS FU 6/14/2023 0.13 50,000,000 49,864,850 49,997,546 49,907,550 Federal Agencies 313384GY9 FEDERAL HOME LOAN BANKS 6/16/2023 0.00 55,000,000 54,526,083 54,892,292 54,887,030 Federal Agencies 313384HD4 FEDERAL HOME LOAN BANKS 6/21/2023 0.00 100,000,000 99,074,688 99,737,500 99,723,900		3133EMF31	FEDERAL FARM CREDIT BANKS FU	6/2/2023		100,000,000	99,938,000		
Federal Agencies 3133EMH96 FEDERAL FARM CREDIT BANKS FU 6/14/2023 0.13 50,000,000 49,864,850 49,997,546 49,907,550 Federal Agencies 313384GY9 FEDERAL HOME LOAN BANKS 6/16/2023 0.00 55,000,000 54,526,083 54,892,292 54,887,030 Federal Agencies 313384HD4 FEDERAL HOME LOAN BANKS 6/21/2023 0.00 100,000,000 99,074,688 99,737,500 99,723,900		313384GP8	FEDERAL HOME LOAN BANKS	6/7/2023	0.00	50,000,000			
Federal Agencies 313384GY9 FEDERAL HOME LOAN BANKS 6/16/2023 0.00 55,000,000 54,526,083 54,892,292 54,887,030 Federal Agencies 313384HD4 FEDERAL HOME LOAN BANKS 6/21/2023 0.00 100,000,000 99,074,688 99,737,500 99,723,900				6/14/2023	0.13		49,864,850		· · · · · ·
Federal Agencies 313384HD4 FEDERAL HOME LOAN BANKS 6/21/2023 0.00 100,000,000 99,074,688 99,737,500 99,723,900						, ,			
					0.00				
		3130AUNE0	FEDERAL HOME LOAN BANKS						
Federal Agencies 3133EM3S9 FEDERAL FARM CREDIT BANKS FU 6/26/2023 0.20 98,067,000 97,806,076 98,055,479 97,723,864	Federal Agencies	3133EM3S9	FEDERAL FARM CREDIT BANKS FU	6/26/2023	0.20	98,067,000	97,806,076	98,055,479	97,723,864

Investment Inventory

			Maturity				Amortized	
Type of Investment	CUSIP	Issuer Name	Date	Coupon	Par Value	Original Cost	Book Value	Market Value
Federal Agencies	313312HL7	FEDERAL FARM CREDIT BANKS FU	6/28/2023	0.00	17.000.000	16,823,937	16,939,055	16,935,706
Federal Agencies	313384HT9	FEDERAL HOME LOAN BANKS	7/5/2023	0.00	50.000.000	49.518.500	49.772.625	49,759,950
Federal Agencies	313384HV4	FEDERAL HOME LOAN BANKS	7/7/2023	0.00	25,000,000	24,775,417	24,877,500	24,872,925
Federal Agencies	313384JC4	FEDERAL HOME LOAN BANKS	7/14/2023	0.00	50,000,000	49,366,667	49,713,333	49,694,600
Federal Agencies	3133EMS37	FEDERAL FARM CREDIT BANKS FU	7/14/2023	0.13	100,000,000	99,835,044	99,990,283	99,388,700
Federal Agencies	313384JK6	FEDERAL HOME LOAN BANKS	7/21/2023	0.00	55,000,000	54,439,833	54,617,708	54,607,795
Federal Agencies	3133ENEY2	FEDERAL FARM CREDIT BANKS FU	7/24/2023	0.45	50,000,000	49,996,500	49,999,694	49,646,350
Federal Agencies	313384JQ3	FEDERAL HOME LOAN BANKS	7/26/2023	0.00	25,000,000	24,707,813	24,810,938	24,803,125
Federal Agencies	313384JS9	FEDERAL HOME LOAN BANKS	7/28/2023	0.00	50,000,000	49,273,333	49,620,000	49,591,900
Federal Agencies	313384KF5	FEDERAL HOME LOAN BANKS	8/10/2023	0.00	75,000,000	73,774,917	74,297,083	74,242,275
Federal Agencies	3133EM2E1	FEDERAL FARM CREDIT BANKS FU	8/10/2023	0.16	50,000,000	49,970,000	49,997,123	49,511,850
Federal Agencies	313384KP3	FEDERAL HOME LOAN BANKS	8/18/2023	0.00	15,000,000	14,805,863	14,837,175	14,830,470
Federal Agencies	313384KU2	FEDERAL HOME LOAN BANKS	8/23/2023	0.00	10,000,000	9,871,444	9,880,111	9,879,500
Federal Agencies	3137EAEV7	FEDERAL HOME LOAN MORTGAGE	8/24/2023	0.25	40,776,000	40,542,761	40,744,703	40,306,383
Federal Agencies	313384LJ6	FEDERAL HOME LOAN BANKS	9/6/2023	0.00	50,000,000	48,055,750	49,377,583	49,293,100
Federal Agencies	3130AJXD6	FEDERAL HOME LOAN BANKS	9/8/2023	0.13	20,975,000	20,806,361	20,948,625	20,682,902
Federal Agencies	313383YJ4	FEDERAL HOME LOAN BANKS	9/8/2023	3.38	90,000,000	90,243,750	90,059,206	89,513,910
Federal Agencies	3135G0U43	FEDERAL NATIONAL MORTGAGE A		2.88	29,648,000	30,793,302	29,831,748	29,441,027
Federal Agencies	313384LR8	FEDERAL HOME LOAN BANKS	9/13/2023	0.00	25,000,000	24,602,778	24,624,444	24,620,300
Federal Agencies	313384LY3	FEDERAL HOME LOAN BANKS	9/20/2023	0.00	50,000,000	48,969,778	49,247,667	49,189,500
Federal Agencies	313384MD8	FEDERAL HOME LOAN BANKS	9/25/2023	0.00	50,000,000	48,950,875	49,209,750	49,151,350
Federal Agencies	3133EM6N7	FEDERAL FARM CREDIT BANKS FU	9/27/2023	0.17	50,000,000	49,950,000	49,991,918	49,175,150
Federal Agencies	313384MH9	FEDERAL HOME LOAN BANKS	9/29/2023	0.00	50,000,000	48,897,500	49,183,333	49,122,050
Federal Agencies	313384MQ9	FEDERAL HOME LOAN BANKS	10/6/2023	0.00	66,000,000	64,517,750	64,859,117	64,773,522
Federal Agencies	313384MV8	FEDERAL HOME LOAN BANKS	10/11/2023	0.00	150,000,000	146,486,833	147,338,000	147,102,750
Federal Agencies	313384NE5	FEDERAL HOME LOAN BANKS	10/20/2023	0.00	89,113,000	86,905,473	87,402,773	87,270,856
Federal Agencies	3133ENGF1	FEDERAL FARM CREDIT BANKS FU		0.50	125,000,000	124,818,750	124,954,439	122,008,625
Federal Agencies	3130A3VC5	FEDERAL HOME LOAN BANKS	12/8/2023	2.25	40,000,000	41,204,000	40,314,231	39,359,680
Federal Agencies	3133ENHR4	FEDERAL FARM CREDIT BANKS FU		0.68	112,000,000	111,946,088	111,985,082	109,142,992
Federal Agencies	3130AU4V3	FEDERAL HOME LOAN BANKS	1/8/2024	4.80	36,000,000	35,986,400	35,992,410	35,866,260
Federal Agencies	3133ENLF5	FEDERAL FARM CREDIT BANKS FU	1/18/2024	0.90	61,856,000	61,439,815	61,720,075	60,146,362
Federal Agencies	313384ST7	FEDERAL HOME LOAN BANKS	2/6/2024	0.00	10,650,000	10,236,780	10,295,000	10,269,518
Federal Agencies	3130AFW94	FEDERAL HOME LOAN BANKS	2/13/2024	2.50	39,010,000	40,648,810	39,521,755	38,242,556
Federal Agencies	3133ELNE0	FEDERAL FARM CREDIT BANKS FU		1.43	20,495,000	20,950,604	20,577,315	19,941,307
Federal Agencies	3130AUYG3	FEDERAL HOME LOAN BANKS	2/16/2024	5.10	25,000,000	24,996,500	24,997,507	24,947,225
Federal Agencies	3133EMRZ7	FEDERAL HOME LOAN BANKS FU	2/26/2024	0.25	110,000,000	109,960,400	109,990,236	105,975,320
Federal Agencies	3130ARHG9	FEDERAL HOME LOAN BANKS	2/28/2024	2.13	36,000,000	35,958,960	35,984,166	35,160,588
Federal Agencies	3130ATUQ8	FEDERAL HOME LOAN BANKS	3/8/2024 3/18/2024	4.75 0.30	115,000,000	114,976,300	114,984,935	114,472,840
Federal Agencies		FEDERAL FARM CREDIT BANKS FU		0.30	100,000,000	99,878,950	99,967,860	96,119,700
Federal Agencies	3133EMWV0 3133ENWP1	FEDERAL FARM CREDIT BANKS FU	5/16/2024		84,969,000	84,992,791	84,976,155	81,341,164
Federal Agencies	3133ENYH7	FEDERAL FARM CREDIT BANKS FU FEDERAL FARM CREDIT BANKS FU	6/10/2024	2.63 2.63	95,000,000 100,000,000	94,871,750 99,871,000	94,938,594 99,933,824	92,649,605 97,636,600
Federal Agencies					, ,	, ,	, ,	, ,
Federal Agencies Federal Agencies	3130A1XJ2 3130ASHK8	FEDERAL HOME LOAN BANKS FEDERAL HOME LOAN BANKS	6/14/2024 6/14/2024	2.88 3.13	109,435,000 56,210,000	109,808,808	109,621,429 56,105,790	107,093,748
			6/17/2024	3.13		56,019,452	99,953,622	55,147,575
Federal Agencies Federal Agencies	3133ENYX2 3133ENZS2	FEDERAL FARM CREDIT BANKS FU FEDERAL FARM CREDIT BANKS FU	6/28/2024	3.25 3.10	100,000,000 100,000,000	99,911,250 99,947,000	99,953,622	98,220,400 98,024,000
Federal Agencies Federal Agencies	3133ENZS2 3130ASME6	FEDERAL HOME LOAN BANKS	7/8/2024	3.10	42,500,000		99,971,506 42,454,545	98,024,000 41,598,278
Federal Agencies Federal Agencies	3133EMV25	FEDERAL FARM CREDIT BANKS FU	7/23/2024	0.45	50,000,000	42,417,550 50,092,000	42,454,545 50,035,542	47,505,500
Federal Agencies	3133EPBF1	FEDERAL FARM CREDIT BANKS FU	8/21/2024	4.88	55,000,000	54,977,700	54,981,777	54,929,160
Federal Agencies	3133ENJ84	FEDERAL FARM CREDIT BANKS FU		4.00 3.38	50,000,000	49,916,500	49,948,369	49,047,600
i edelal Agelicies	3133LINJ04	I EDEINAL FAINW CINEDIT DANNS FU	0/20/2024	3.30	30,000,000	45,510,500	43,340,303	45,041,000

Investment Inventory Pooled Fund

			<u>Maturity</u>				<u>Amortized</u>	
Type of Investment	CUSIP	Issuer Name	Date	Coupon	Par Value	Original Cost	Book Value	Market Value
Federal Agencies	3130ATVD6	FEDERAL HOME LOAN BANKS	9/13/2024	4.88	50.000.000	50,062,000	50.043.299	49,951,150
Federal Agencies	3133EM5X6	FEDERAL FARM CREDIT BANKS FU	9/23/2024	0.43	125.000.000	124.873.750	124.944.708	117.943.500
Federal Agencies	3133ENP79	FEDERAL FARM CREDIT BANKS FU	9/26/2024	4.25	50,000,000	49,996,000	49,997,357	49,568,700
Federal Agencies	3135GAFY2	FEDERAL NATIONAL MORTGAGE A	10/3/2024	5.32	100,000,000	100,000,000	100,000,000	99,603,700
Federal Agencies	3130ATT31	FEDERAL HOME LOAN BANKS	10/3/2024	4.50	50,000,000	49,860,500	49,902,628	49,729,000
Federal Agencies	3133EPHD0	FEDERAL FARM CREDIT BANKS FU		4.50	45,000,000	44,927,400	44,931,896	44,756,955
Federal Agencies	3133ENEJ5	FEDERAL FARM CREDIT BANKS FU		0.88	70,000,000	69,919,500	69,960,631	66,095,540
Federal Agencies	3133ENZ94	FEDERAL FARM CREDIT BANKS FU		4.50	25,000,000	24,973,500	24,980,569	24,846,175
Federal Agencies	3133ELCP7	FEDERAL FARM CREDIT BANKS FU	12/3/2024	1.63	25,000,000	24,960,000	24,987,937	23,850,300
Federal Agencies	3133ENGQ7	FEDERAL FARM CREDIT BANKS FU	12/9/2024	0.92	100,000,000	99,948,000	99,973,573	94,329,200
Federal Agencies	3133EN4N7	FEDERAL FARM CREDIT BANKS FU	12/20/2024	4.25	60,000,000	59,891,900	59,916,004	59,494,020
Federal Agencies	3135GAG39	FEDERAL NATIONAL MORTGAGE A	12/30/2024	5.38	100,000,000	100,000,000	100,000,000	99,523,600
Federal Agencies	3133ENKS8	FEDERAL FARM CREDIT BANKS FU	1/6/2025	1.13	70,000,000	69,842,500	69,915,548	66,182,690
Federal Agencies	3135G0X24	FEDERAL NATIONAL MORTGAGE A	1/7/2025	1.63	39,060,000	40,632,556	39,739,084	37,218,048
Federal Agencies	3133ENZ37	FEDERAL FARM CREDIT BANKS FU	1/10/2025	4.88	50,000,000	49,997,780	49,998,349	50,079,000
Federal Agencies	3133EPAG0	FEDERAL FARM CREDIT BANKS FU	2/10/2025	4.25	39,875,000	39,663,265	39,695,416	39,578,649
Federal Agencies	3137EAEP0	FEDERAL HOME LOAN MORTGAGE	2/12/2025	1.50	133,532,000	135,388,452	134,367,451	126,722,402
Federal Agencies	3130AUVZ4	FEDERAL HOME LOAN BANKS	2/13/2025	4.50	50,000,000	49,921,500	49,933,098	49,844,500
Federal Agencies	3130AV7L0	FEDERAL HOME LOAN BANKS	2/28/2025	5.00	60,000,000	59,920,800	59,930,591	60,315,120
Federal Agencies	3133ELQY3	FEDERAL FARM CREDIT BANKS FU	3/3/2025	1.21	40,000,000	39,954,960	39,984,014	37,712,480
Federal Agencies	3133EMWT5	FEDERAL FARM CREDIT BANKS FU	4/21/2025	0.60	50,000,000	49,973,500	49,987,485	46,481,650
Federal Agencies	3135G03U5	FEDERAL NATIONAL MORTGAGE A	4/22/2025	0.63	137,938,000	136,719,742	137,247,607	128,279,857
Federal Agencies	3133ENXE5	FEDERAL FARM CREDIT BANKS FU	5/23/2025	2.85	26,000,000	25,963,600	25,976,021	25,192,544
Federal Agencies	3130ATST5	FEDERAL HOME LOAN BANKS	6/13/2025	4.38	82,415,000	82,793,283	82,782,686	82,248,934
Federal Agencies	3130ASG86	FEDERAL HOME LOAN BANKS	6/13/2025	3.38	24,640,000	24,806,223	24,758,226	24,116,819
Federal Agencies	3133EN4B3	FEDERAL FARM CREDIT BANKS FU	6/13/2025	4.25	45,000,000	44,967,233	44,973,334	44,801,550
Federal Agencies	3133ENYQ7	FEDERAL FARM CREDIT BANKS FU	6/13/2025	2.95	50,000,000	49,975,500	49,983,391	48,529,750
Federal Agencies	3135G04Z3	FEDERAL NATIONAL MORTGAGE A		0.50	14,655,000	14,346,240	14,475,790	13,527,884
Federal Agencies	3130AN4A5	FEDERAL HOME LOAN BANKS	6/30/2025	0.70	17,680,000	17,734,631	17,708,654	16,370,071
Federal Agencies	3133EPKA2	FEDERAL FARM CREDIT BANKS FU	8/18/2025	4.00	81,500,000	81,447,535	81,448,427	80,808,147
Federal Agencies	3135G05X7	FEDERAL NATIONAL MORTGAGE A	8/25/2025	0.38	97,500,000	96,546,250	97,025,357	89,221,470
Federal Agencies	3130A8ZQ9	FEDERAL HOME LOAN BANKS	9/12/2025	1.75	10,295,000	10,575,333	10,460,814	9,711,325
Federal Agencies	3137EAEX3	FEDERAL HOME LOAN MORTGAGE	9/23/2025	0.38	22,600,000	22,295,352	22,445,296	20,631,517
Federal Agencies	3133EPDL6	FEDERAL FARM CREDIT BANKS FU	10/1/2025	4.85	50,000,000	50,000,000	50,000,000	50,564,200
Federal Agencies	3133ENEG1	FEDERAL FARM CREDIT BANKS FU		1.05	94,675,000	94,545,232	94,595,061	87,553,452
Federal Agencies	3133ENHM5	FEDERAL FARM CREDIT BANKS FU		1.17	95,000,000	94,903,100	94,938,385	87,947,390
Federal Agencies	3133EN5E6	FEDERAL FARM CREDIT BANKS FU		4.00	60,000,000	59,818,050	59,843,616	59,601,540
Federal Agencies	3133EN6A3	FEDERAL FARM CREDIT BANKS FU	1/13/2026	4.00	50,000,000	49,959,600	49,964,724	49,699,350
Federal Agencies	3130AUTC8	FEDERAL HOME LOAN BANKS	2/6/2026	4.01	21,100,000	20,985,427	20,997,167	20,985,849
Federal Agencies	3133EPJX4	FEDERAL FARM CREDIT BANKS FU	2/17/2026	3.63	55,000,000	54,834,000	54,836,473	54,166,640
Federal Agencies	3133EPBJ3	FEDERAL FARM CREDIT BANKS FU	2/23/2026	4.38	103,000,000	102,825,580	102,841,176	103,391,812
Federal Agencies	3133ENJ35	FEDERAL FARM CREDIT BANKS FU	2/25/2026	3.32	35,000,000	34,957,650	34,966,914	34,190,030
Federal Agencies	3133EMZ21	FEDERAL FARM CREDIT BANKS FU	4/6/2026	0.69	15,500,000	15,458,150	15,474,413	14,056,578
Federal Agencies	3133ENUD0	FEDERAL FARM CREDIT BANKS FU	4/8/2026	2.64	50,000,000	49,903,000	49,930,819	47,930,200
Federal Agencies	3130AVWS7		6/12/2026	3.75	37,045,000	36,930,679	36,932,534	36,620,650
Federal Agencies	3130ANNM8	FEDERAL HOME LOAN BANKS	7/13/2026	1.05 1.07	100,000,000	100,000,000	100,000,000	90,265,100
Federal Agencies	3130ANMP2	FEDERAL HOME LOAN BANKS	7/27/2026		100,000,000	100,000,000	100,000,000	90,259,200
Federal Agencies Federal Agencies	3130ANTG5 3130AP6T7	FEDERAL HOME LOAN BANKS	8/10/2026	1.05	100,000,000	100,000,000	100,000,000	90,113,000
0	3130APPR0	FEDERAL HOME LOAN BANKS FEDERAL HOME LOAN BANKS	9/3/2026 10/19/2026	1.08 1.43	100,000,000	100,000,000	100,000,000	90,007,100
Federal Agencies	SISUAFFRU	I EDELVAT LIOINE FOUNDAMES	10/19/2020	1.43	100,000,000	100,000,000	100,000,000	90,985,500

Investment Inventory

			Matroite							A us s utims d		
	allala.		<u>Maturity</u>	_						Amortized		
Type of Investment	CUSIP	<u>Issuer Name</u>	Date	Coupon		Par Value		Original Cost		Book Value		Market Value
Federal Agencies	3134GYRY0	FEDERAL HOME LOAN MORTGAGE	11/2/2026	5.29		100,000,000		100,000,000		100,000,000		99,322,400
Federal Agencies	3130AQ7L1	FEDERAL HOME LOAN BANKS	11/16/2026	1.61		100,000,000		100,000,000		100,000,000		91,334,000
Federal Agencies	3130AQJ95	FEDERAL HOME LOAN BANKS	12/14/2026	1.65		100,000,000		100,000,000		100,000,000		91,287,700
Federal Agencies	3130ARB59	FEDERAL HOME LOAN BANKS	3/8/2027	2.35		100,000,000		100,000,000		100,000,000		93,039,700
Federal Agencies	3133ENRD4	FEDERAL FARM CREDIT BANKS FU	3/10/2027	1.68		48,573,000		47,432,020		47,709,115		44,692,697
Federal Agencies	3133ENTS9	FEDERAL FARM CREDIT BANKS FU	4/5/2027	2.60		72,000,000		71,573,348		71,671,770		68,514,336
Federal Agencies	3133EN2L3	FEDERAL FARM CREDIT BANKS FU	5/17/2027	4.13		55,650,000		55,613,093		55,617,498		55,955,685
Federal Agencies	3130ASGU7	FEDERAL HOME LOAN BANKS	6/11/2027	3.50		44,100,000		44,710,878		44,602,708		43,384,257
Federal Agencies	3133ENZK9	FEDERAL FARM CREDIT BANKS FU	6/28/2027	3.24		27,865,000		28,099,066		28,056,684		27,137,250
Federal Agencies	3133EPBM6	FEDERAL FARM CREDIT BANKS FU	8/23/2027	4.13		10,000,000		9,974,000		9,975,552		10,098,290
Subtotals				1.98	\$ 7,	346,902,000	\$	7,327,428,278	\$	7,333,440,929	\$	7,123,788,897
Dublic Time Democite			0/5/0000	4.00	Φ.	40 000 000	Φ.	40 000 000	Φ.	40 000 000	Φ.	40,000,000
Public Time Deposits	PPFTL68P0	Bank of San Francisco	6/5/2023	4.69	Ф	10,000,000	Ъ	10,000,000	Ъ	10,000,000	Ъ	10,000,000
Public Time Deposits	PPG03UL74	Bridge Bank	6/19/2023	4.72		10,000,000		10,000,000		10,000,000		10,000,000
Public Time Deposits	PPFTLUBP3	Bank of San Francisco	7/10/2023	4.85	•	10,000,000	_	10,000,000		10,000,000		10,000,000
Subtotals				4.75	\$	30,000,000	\$	30,000,000	\$	30,000,000	\$	30,000,000
Negotiable CDs	89115B3A6	Toronto-Dominion Bank - New York Br	6/15/2023	3.60	\$	100,000,000	\$	100,000,000	\$	100.000.000	\$	99.930.100
Negotiable CDs	78012U6W0	Royal Bank of Canada New York Bran	6/15/2023	3.71	Ψ	50,000,000	Ψ	50,000,000	Ψ	50,000,000	Ψ	49,967,100
Negotiable CDs	78012U7H2	Royal Bank of Canada New York Bran	6/15/2023	3.68		50,000,000		50,000,000		50,000,000		49,966,600
Negotiable CDs	89115BAW0	Toronto-Dominion Bank - New York Br		3.90		50,000,000		50,000,000		50,000,000		49,937,800
Negotiable CDs	06367CX51	Bank of Montreal - Chicago Branch	6/30/2023	3.92		50,000,000		50,000,000		50,000,000		49,938,650
Negotiable CDs	06367CWT0	Bank of Montreal - Chicago Branch	7/3/2023	3.75		50,000,000		50,000,000		50,000,000		49,924,500
· ·	78015J3N5	•	7/3/2023	3.73		, ,		, ,				49,923,650
Negotiable CDs	06367CXA0	Royal Bank of Canada New York Bran- Bank of Montreal - Chicago Branch	7/3/2023	3.73		50,000,000		50,000,000		50,000,000 50,000,000		49,928,800
Negotiable CDs Negotiable CDs	06367CXA0	Bank of Nova Scotia - Houston Branch	7/3/2023	3.73		50,000,000 50,000,000		50,000,000 50,000,000		50,000,000		49,924,150
•	78015JAJ6					, ,		, ,		, ,		, ,
Negotiable CDs		Royal Bank of Canada New York Brand	7/3/2023	4.02		50,000,000		50,000,000		50,000,000		49,936,950
Negotiable CDs	06367D2M6	Bank of Montreal - Chicago Branch	7/3/2023	5.30		50,000,000		50,000,000		50,000,000		49,997,000
Negotiable CDs	65602Y7E4	Norinchukin Bank - New York Branch	8/16/2023	5.05		50,000,000		50,000,000		50,000,000		49,959,000
Negotiable CDs	06367CXR3	Bank of Montreal - Chicago Branch	8/28/2023	4.23		50,000,000		50,000,000		50,000,000		49,838,150
Negotiable CDs	78015JFJ1	Royal Bank of Canada New York Bran	9/20/2023	4.75		50,000,000		50,000,000		50,000,000		49,838,900
Negotiable CDs	78015JHJ9	Royal Bank of Canada New York Bran		4.81		50,000,000		50,000,000		50,000,000		49,878,900
Negotiable CDs	06367CY27	Bank of Montreal - Chicago Branch	9/22/2023	4.80		50,000,000		50,000,000		50,000,000		49,877,750
Negotiable CDs	06367CXX0	Bank of Montreal - Chicago Branch	9/25/2023	4.82		50,000,000		50,000,000		50,000,000		49,876,600
Negotiable CDs	78015JH67	Royal Bank of Canada New York Bran		4.76		50,000,000		50,000,000		50,000,000		49,867,350
Negotiable CDs	06367CYA9	Bank of Montreal - Chicago Branch	10/6/2023	4.97		50,000,000		50,000,000		50,000,000		49,855,300
Negotiable CDs	89115BC73	Toronto-Dominion Bank - New York Br		5.57		50,000,000		50,000,000		50,000,000		49,988,600
Negotiable CDs	78015JMJ3	Royal Bank of Canada New York Bran		5.46		50,000,000		50,000,000		50,000,000		49,969,900
Negotiable CDs	06367D4E2	Bank of Montreal - Chicago Branch	10/24/2023	5.42		100,000,000		100,000,000		100,000,000		99,957,700
Negotiable CDs	13606KRZ1	Canadian Imperial Bank of Commerce	11/6/2023	5.32		50,000,000		50,000,000		50,000,000		49,942,800
Negotiable CDs	89115BJX9	Toronto-Dominion Bank - New York Br		5.51		50,000,000		50,000,000		50,000,000		49,968,350
Negotiable CDs	06417MN84	Bank of Nova Scotia - Houston Branch		5.50		50,000,000		50,000,000		50,000,000		49,966,100
Negotiable CDs	78015JPE1	Royal Bank of Canada New York Bran		5.37		50,000,000		50,000,000		50,000,000		49,922,500
Negotiable CDs	78015JRE9	Royal Bank of Canada New York Bran		5.43	•	100,000,000		100,000,000		100,000,000		99,873,900
Negotiable CDs	89115BPB0	Toronto-Dominion Bank - New York Br	1/3/2024	5.43		50,000,000		50,000,000		50,000,000		49,934,550
Negotiable CDs	89115BPF1	Toronto-Dominion Bank - New York Br	1/5/2024	5.43		50,000,000		50,000,000		50,000,000		49,897,100
Negotiable CDs	06367D3V5	Bank of Montreal - Chicago Branch	1/12/2024	5.24		70,000,000		70,000,000		70,000,000		69,826,050
Negotiable CDs	89115BQB9	Toronto-Dominion Bank - New York Br	1/17/2024	5.24		50,000,000		50,000,000		50,000,000		49,837,950
Negotiable CDs	89115BY79	Toronto-Dominion Bank - New York Br	1/29/2024	5.75		50,000,000		50,000,000		50,000,000		50,041,050
Negotiable CDs	89115BST8	Toronto-Dominion Bank - New York Br	1/29/2024	5.21		100,000,000		100,000,000		100,000,000		99,716,000

Investment Inventory

			Maturity							Amortized		
Type of Investment	CUSIP	Issuer Name	Date	Coupon		Par Value		Original Cost		Book Value		Market Value
Negotiable CDs	06417MT47	Bank of Nova Scotia - Houston Branch	2/9/2024	5.43		50,000,000		50,000,000		50,000,000		49,924,650
Negotiable CDs	89115BWK2	Toronto-Dominion Bank - New York Br	2/22/2024	5.58		50,000,000		50,000,000		50,000,000		49,974,750
Negotiable CDs	89115BXF2	Toronto-Dominion	3/6/2024	5.60		50,000,000		50,000,000		50,000,000		49,934,900
Subtotals				4.84	\$	2,020,000,000	\$	2,020,000,000	\$	2,020,000,000	\$	2,017,044,100
Commercial Paper	62479MTG8	MUFG Bank - New York Branch	6/16/2023	0.00	Ф	50.000.000	Ф	48,751,972	Ф	49.895.417	Ф	49.882.950
Commercial Paper	89233HTW4	Toyota Motor Credit Corporation	6/30/2023	0.00	Ψ	150,000,000	Ψ	144,920,833	Ψ	149,403,889	Ψ	149,362,650
Commercial Paper	62479MTW3	MUFG Bank - New York Branch	6/30/2023	0.00		100,000,000		97,331,306		99,594,806		99,561,000
Commercial Paper	62479MU35	MUFG Bank - New York Branch	7/3/2023	0.00		50.000.000		48,515,417		49.773.778		49.758.500
Commercial Paper	62479MV26	MUFG Bank - New York Branch	8/2/2023	0.00		50.000.000		48,785,111		49,572,028		49.538.600
Commercial Paper	62479MV75	MUFG Bank - New York Branch	8/7/2023	0.00		50.000.000		48.750.597		49,537,514		49.501.950
Commercial Paper	89233HVB7	Toyota Motor Credit Corporation	8/11/2023	0.00		50,000,000		48.756.944		49,506,944		49,486,150
Commercial Paper	62479MVE0	MUFG Bank - New York Branch	8/14/2023	0.00		50.000.000		48.660.667		49.494.333		49.450.550
Commercial Paper	62479MVU4	MUFG Bank - New York Branch	8/28/2023	0.00		50,000,000		48,457,583		49,391,333		49,347,750
Commercial Paper	89233HVW1	Toyota Motor Credit Corporation	8/30/2023	0.00		50.000.000		48,601,375		49,373,750		49.344.200
Subtotals	00200	. o) ota motor o out o or portuno.	0,00,2020	0.00	\$	650,000,000	\$	631,531,806	\$	645,543,792	\$	645,234,300
Money Market Funds	31607A703	FIDELITY IMM:GOVT INSTL	6/1/2023	5.02	\$	831,386,176	\$	831,386,176	\$	831,386,176	\$	831,386,176
Money Market Funds	608919718	FEDERATED HRMS GV O PRMR	6/1/2023	4.95		21,795,831		21,795,831		21,795,831		21,795,831
Money Market Funds	85749T517	SS INST INV:US GV MM OPP	6/1/2023	4.97		176,036,348		176,036,348		176,036,348		176,036,348
Money Market Funds	262006208	DREYFUS GVT CSH MGT INST	6/1/2023	4.99		789,712,370		789,712,370		789,712,370		789,712,370
Money Market Funds	61747C319	MORG STAN I LQ:GV IMP	6/1/2023	4.99		830,164,272		830,164,272		830,164,272		830,164,272
Money Market Funds	09248U718	BLKRK LQ:T-FUND INSTL	6/1/2023	4.99		10,348,613		10,348,613		10,348,613		10,348,613
Subtotals				5.00	\$	2,659,443,609	\$	2,659,443,609	\$	2,659,443,609	\$	2,659,443,609
Supranationals	4581X0CC0	INTER-AMERICAN DEVELOPMENT E	10/4/2023	3.00	Ф	25.756.000	Ф	26,837,752	Ф	25.961.500	Ф	25,538,413
Supranationals	45906M3B5	INTERNATIONAL BANK FOR RECON	6/14/2024	1.98	Ψ	100.000.000	Ψ	100.000.000	Ψ	100.000.000	Ψ	97,051,000
Supranationals	4581X0EE4	INTER-AMERICAN DEVELOPMENT E	7/1/2024	3.25		80.000,000		79,992,000		79,995,666		78,552,160
Supranationals	459056HV2	INTERNATIONAL BANK FOR RECON	8/28/2024	1.50		50,000,000		50,984,250		50,433,834		47,938,150
Supranationals	45950VQG4	INTERNATIONAL FINANCE CORP	9/23/2024	0.44		10,000,000		9,918,700		9,963,426		9,406,690
Supranationals	4581X0DZ8	INTER-AMERICAN DEVELOPMENT E	9/23/2024	0.50		50.000.000		49,595,500		49,815,787		47,257,100
Supranationals	4581X0CM8	INTER-AMERICAN DEVELOPMENT E	1/15/2025	2.13		100,000,000		105,676,000		102,479,076		96,134,500
Supranationals	459058JB0	INTERNATIONAL BANK FOR RECON	4/22/2025	0.63		40,000,000		40,086,000		40,043,408		37,196,400
Supranationals	4581X0DN5	INTER-AMERICAN DEVELOPMENT E		0.63		28,900,000		28,519,098		28,681,658		26,756,314
Supranationals	45950VRU2	INTERNATIONAL FINANCE CORP	1/26/2026	4.02		100,000,000		100,000,000		100,000,000		99,145,000
Supranationals	45818WDG8	INTER-AMERICAN DEVELOPMENT E		0.82		19,500,000		19,556,907		19,534,621		17,740,359
Subtotals	120.0200			2.20	\$	604,156,000	\$	611,166,207	\$	606,908,978	\$	582,716,086
						•				•		
Grand Totals				2.51	\$	17,185,501,609	\$	17,157,495,681	\$	17,165,950,779	\$	16,701,019,961

For month ended May 31, 2023

For month ended Ma	ıy 31, 2023										
							<u>Maturity</u>		<u>Amort.</u>	<u>Realized</u>	Earned Income
Type of Investment	CUSIP	Issuer Name	Par Value	Coupon	YTM ¹	Settle Date	<u>Date</u>	Earned Interest	<u>Expense</u>	Gain/(Loss)	/Net Earnings
U.S. Treasuries	912828ZU7	United States Department of The Treasury	50000000	0.25	0.252	6/24/21	6/15/23	10,646	84	0	10,730
U.S. Treasuries	912828ZU7	United States Department of The Treasury	50000000	0.25	0.1838	4/8/21	6/15/23	10,646	-2,807	0.00	7,838
U.S. Treasuries	912828ZU7	United States Department of The Treasury	50000000	0.25	0.1912	3/12/21	6/15/23	10,646	-2,495	0	8,150
U.S. Treasuries	912828S35	United States Department of The Treasury	50000000	1.375	0.2459	6/24/21	6/30/23	58,874	-47,960	0	10,914
U.S. Treasuries	912828S35	United States Department of The Treasury	50000000	1.375	1.6052	1/9/20	6/30/23	58,874	9,645	0.00	68,520
U.S. Treasuries	91282CCK5	United States Department of The Treasury	50000000	0.125	0.2598	6/30/21	6/30/23	5,352	5,723	0.00	11,075
U.S. Treasuries	912828S92	United States Department of The Treasury	50000000	1.25	0.2046	4/1/21	7/31/23	53,522	-44,396	0	9,126
U.S. Treasuries	912828S92	United States Department of The Treasury	50000000	1.25	0.2029	4/1/21	7/31/23	53,522	-44,467	0	9,055
U.S. Treasuries	91282CAK7	United States Department of The Treasury	50000000	0.125	0.2334	8/10/21	9/15/23	5,265	4,584	0	9,849
U.S. Treasuries	912828WE6	United States Department of The Treasury	50000000	2.75	1.7265	12/17/19	11/15/23	116,696	-42,540	0	74,156
U.S. Treasuries	91282CBA8	United States Department of The Treasury	50000000	0.125	0.2951	3/19/21	12/15/23	5,323	7,198	0	12,521
U.S. Treasuries	91282CBA8	United States Department of The Treasury	50000000	0.125	0.7231	12/9/21	12/15/23	5,323	25,173	0	30,496
U.S. Treasuries	91282CBA8	United States Department of The Treasury	50000000	0.125	0.6864	12/15/21	12/15/23	5,323	23,638	0.00	28,961
U.S. Treasuries	9128285Z9	United States Department of The Treasury	50000000	2.5	0.3304	10/4/21	1/31/24	107,044	-91,712	0	15,332
U.S. Treasuries	91282CDV0	United States Department of The Treasury	50000000	0.875	2.4625	4/11/22	1/31/24	37,465	65,501	0.00	102,966
U.S. Treasuries	91282CDV0	United States Department of The Treasury	50000000	0.875	1.5159	2/23/22	1/31/24	37,465	26,719	0.00	64,185
U.S. Treasuries	912828B66	United States Department of The Treasury	50000000	2.75	2.4706	4/11/22	2/15/24	117,749	-11,481	0	106,267
U.S. Treasuries	91282CBR1	United States Department of The Treasury	50000000	0.25	1.5538	3/8/22	3/15/24	10,530	54,230	0.00	64,760
U.S. Treasuries	91282CCC3	United States Department of The Treasury	50000000	0.25	0.4471	7/2/21	5/15/24	10,609	8,319	0.00	18,928
U.S. Treasuries	912828XT2	United States Department of The Treasury	50000000	2	0.4302	7/6/21	5/31/24	85,150	-66,202	0.00	18,948
U.S. Treasuries	91282CCL3	United States Department of The Treasury	50000000	0.375	0.3763	8/6/21	7/15/24	16,057	56	0	16,113
U.S. Treasuries	91282CCL3	United States Department of The Treasury	50000000	0.375	2.6013	4/12/22	7/15/24	16,057	91,224	0.00	107,281
U.S. Treasuries	91282CCL3	United States Department of The Treasury	50000000	0.375	0.4018	8/9/21	7/15/24	16,057	1,131	0.00	17,187
U.S. Treasuries	912828Y87	United States Department of The Treasury	50000000	1.75	0.4178	3/30/21	7/31/24	74,931	-56,226	0	18,705
U.S. Treasuries	91282CCT6	United States Department of The Treasury	50000000	0.375	0.4437	8/25/21	8/15/24	16,057	2,899	0	18,956
U.S. Treasuries	912828YM6	United States Department of The Treasury	50000000	1.5	0.5059	4/15/21	10/31/24	63,179	-41,798	0.00	21,381
U.S. Treasuries	912828G38	United States Department of The Treasury	50000000	2.25	0.5199	3/9/21	11/15/24	95,478	-72,728	0	22,750
U.S. Treasuries	912828G38	United States Department of The Treasury	50000000	2.25	0.4798	3/12/21	11/15/24	95,478	-74,467	0	21,011
U.S. Treasuries	912828YY0	United States Department of The Treasury	50000000	1.75	0.5654	3/15/21	12/31/24	74,931	-49,765	0	25,166
U.S. Treasuries	912828Z52	United States Department of The Treasury	50000000	1.375	0.5773	3/30/21	1/31/25	58,874	-33,489	0	25,386
U.S. Treasuries	912828Z52	United States Department of The Treasury	50000000	1.375	0.5723	4/15/21	1/31/25	58,874	-33,700	0	25,174
U.S. Treasuries	912828ZC7	United States Department of The Treasury	50000000	1.125	0.6095	3/31/21	2/28/25	47,385	-21,636	0.00	25,749
U.S. Treasuries	912828ZC7	United States Department of The Treasury	50000000	1.125	0.6083	3/15/21	2/28/25	47,385	-21,690	0	25,695
U.S. Treasuries	912828ZF0	United States Department of The Treasury	50000000	0.5	0.6127	4/15/21	3/31/25	21,175	4,732	0	25,906
U.S. Treasuries	912828ZF0	United States Department of The Treasury	50000000	0.5	0.582	4/19/21	3/31/25	21,175	3,443	0.00	24,618
U.S. Treasuries	912828ZL7	United States Department of The Treasury	50000000	0.375	0.5719	5/18/21	4/30/25	15,795	8,266	0.00	24,061
U.S. Treasuries	912828XB1	United States Department of The Treasury	50000000	2.125	0.5683	9/2/21	5/15/25	90,174	-65,387	0.00	24,787
U.S. Treasuries	912828ZW3	United States Department of The Treasury	50000000	0.25	0.5087	8/5/21	6/30/25	10,704	10,877	0.00	21,582
U.S. Treasuries	912828ZW3	United States Department of The Treasury	50000000	0.25	0.6534	3/8/21	6/30/25	10,704	16,915	0	27,619
U.S. Treasuries	912828ZW3	United States Department of The Treasury	50000000	0.25	0.6165	5/18/21	6/30/25	10,704	15,378	0.00	26,083
U.S. Treasuries	912828ZW3	United States Department of The Treasury	50000000	0.25	1.035	12/7/21	6/30/25	10,704	32,670	0	43,375
U.S. Treasuries	912828ZW3	United States Department of The Treasury	50000000	0.25	0.6499	5/13/21	6/30/25	10,704	16,772	0.00	27,476
U.S. Treasuries	912828ZW3	United States Department of The Treasury	50000000	0.25	0.5577	8/6/21	6/30/25	10,704	12,926	0	23,630
U.S. Treasuries	912828ZW3	United States Department of The Treasury	50000000	0.25	0.6014	7/12/21	6/30/25	10,704	14,750	0.00	25,455
U.S. Treasuries	912828ZW3	United States Department of The Treasury	50000000	0.25	0.6015	5/12/21	6/30/25	10,704	14,756	0	25,460
U.S. Treasuries	912828ZW3	United States Department of The Treasury	50000000	0.25	0.6999	3/9/21	6/30/25	10,704	18,849	0.00	29,553
U.S. Treasuries	91282CAB7	United States Department of The Treasury	50000000	0.25	0.5241	8/5/21	7/31/25	10,704	11,519	0.00	22,223
U.S. Treasuries	91282CAB7	United States Department of The Treasury	50000000	0.25	0.5731	8/6/21	7/31/25	10,704	13,566	0	24,270
U.S. Treasuries	91282CFK2	United States Department of The Treasury	50000000	3.5	4.2532	10/7/22	9/15/25	147,418	29,766	0.00	177,185
U.S. Treasuries	91282CAM3	United States Department of The Treasury	50000000	0.25	0.5983	7/26/21	9/30/25	10,587	14,592	0	25,179
U.S. Treasuries	91282CAM3	United States Department of The Treasury	50000000	0.25	0.6619	5/12/21	9/30/25	10,587	17,234	0	27,822
U.S. Treasuries	91282CAT8	United States Department of The Treasury	50000000	0.25	0.6643	3/4/21	10/31/25	10,530	17,325	0	27,854
U.S. Treasuries	91282CAT8	United States Department of The Treasury	50000000	0.25	0.5534	2/25/21	10/31/25	10,530	12,719	U	23,249

Type of Investment	CUSIP	Issuer Name	Par Value	Coupon	YTM ¹	Settle Date	<u>Maturity</u>	Earned Interest	Amort. Expense	<u>Realized</u> Gain/(Loss)	Earned Income /Net Earnings
U.S. Treasuries	91282CAT8	United States Department of The Treasury	50000000	0.25	0.6509	3/2/21	10/31/25	10,530	16,771	0.00	27,301
U.S. Treasuries	91282CBC4	United States Department of The Treasury	50000000	0.25	0.6805	2/26/21	12/31/25	16,057	12,767	0.00	28,823
U.S. Treasuries	91282CBC4	United States Department of The Treasury	50000000	0.375	0.603	2/25/21	12/31/25	16,057	9,544	0.00	25,600
U.S. Treasuries	91282CBW0	United States Department of The Treasury	50000000	0.75	0.8926	6/28/21	4/30/26	31,590	5,928	0.00	37,518
U.S. Treasuries	91282CBW0	United States Department of The Treasury	50000000	0.75	0.8639	7/2/21	4/30/26	31,590	4,739	0.00	36,329
U.S. Treasuries	912828R36	United States Department of The Treasury	50000000	1.625	0.8077	8/27/21	5/15/26	68,957	-34,036	0	34,921
U.S. Treasuries	912828R36	United States Department of The Treasury	50000000	1.625	0.6941	7/23/21	5/15/26	68,957	-38,871	0.00	30,085
U.S. Treasuries	91282CCJ8	United States Department of The Treasury	50000000	0.875	0.903	7/2/21	6/30/26	37,465	1,162	0	38,627
U.S. Treasuries	91282CCJ8	United States Department of The Treasury	50000000	0.875	0.7749	8/10/21	6/30/26	37,465	-4,172	0	33,293
U.S. Treasuries	91282CCJ8	United States Department of The Treasury	50000000	0.875	0.8461	7/14/21	6/30/26	37,465	-1,203	0	36,263
U.S. Treasuries	91282CCJ8	United States Department of The Treasury	50000000	0.875	0.7063	8/6/21	6/30/26	37,465	-7,040	0.00	30,426
U.S. Treasuries	91282CCJ8	United States Department of The Treasury	50000000	0.875	1.0519	10/14/21	6/30/26	37,465	7,322	0.00	44,787
U.S. Treasuries	91282CCJ8	United States Department of The Treasury	50000000	0.875	0.7326	7/22/21	6/30/26	37,465	-5,941	0	31,525
U.S. Treasuries	91282CCJ8	United States Department of The Treasury	50000000	0.875	0.7398	7/22/21	6/30/26	37,465	-5,639	0.00	31,827
U.S. Treasuries	91282CCJ8	United States Department of The Treasury	50000000	0.875	1.3228	1/4/22	6/30/26	37,465	18,408	0	55,873
U.S. Treasuries	91282CCJ8	United States Department of The Treasury	50000000	0.875	0.9018	9/24/21	6/30/26	37,465	1,114	0.00	38,579
U.S. Treasuries	91282CCW9	United States Department of The Treasury	50000000	0.75	0.9795	9/28/21	8/31/26	31,590	9,496	0	41,086
U.S. Treasuries	91282CCZ2	United States Department of The Treasury	50000000	0.875	1.0103	10/8/21	9/30/26	37,056	5,595	0	42,651
U.S. Treasuries	91282CCZ2	United States Department of The Treasury	50000000	0.875	1.159	10/19/21	9/30/26	37,056	11,694	0.00	48,750
U.S. Treasuries	91282CCZ2	United States Department of The Treasury	50000000	0.875	1.003	10/8/21	9/30/26	37,056	5,295	0.00	42,351
U.S. Treasuries	91282CDK4	United States Department of The Treasury	50000000	1.25	1.22	12/3/21	11/30/26	53,219	-1,229	0.00	51,990
U.S. Treasuries	91282CDK4	United States Department of The Treasury	50000000	1.25	2.5854	3/29/22	11/30/26	53,219	53,063	0.00	106,281
U.S. Treasuries	91282CDK4	United States Department of The Treasury	50000000	1.25	1.2013	12/7/21	11/30/26	53,219	-1,997	0.00	51,221
U.S. Treasuries	91282CDQ1	United States Department of The Treasury	50000000	1.25	2.5489	3/29/22	12/31/26	53,522	51,594	0.00	105,116
U.S. Treasuries	91282CEF4	United States Department of The Treasury	25000000	2.5	2.7091	4/6/22	3/31/27	52,937	4,125	0.00	57,062
Subtotals			\$ 3,875,000,000					\$ 2,932,284 \$	(93,279)	\$ - \$	2,839,005
Federal Agencies	313384FE4	Federal Home Loan Banks	\$ -	0.00	0.00	5/4/23	5/5/23	\$ - \$	6,875	\$ - \$	6,875
								т т			
Federal Agencies	313384FE4	Federal Home Loan Banks	-	0.00	0.00	5/4/23	5/5/23	-	6,875	-	6,875
Federal Agencies	313384FE4		-	0.00	0.00	5/4/23	5/5/23 5/5/23		6,875 6,875	- -	6,875
Federal Agencies Federal Agencies	313384FE4 313384FE4	Federal Home Loan Banks Federal Home Loan Banks Federal Home Loan Banks	- - -	0.00 0.00	0.00 0.00	5/4/23 5/4/23	5/5/23 5/5/23 5/5/23	- ` - -	6,875 6,875 6,875	- - -	
Federal Agencies	313384FE4 313384FE4 3133EMYX4	Federal Home Loan Banks Federal Home Loan Banks Federal Home Loan Banks Federal Farm Credit Banks Funding Corpora		0.00 0.00 0.13	0.00 0.00 0.13	5/4/23 5/4/23 5/10/21	5/5/23 5/5/23 5/5/23 5/10/23	- - 2,344	6,875 6,875 6,875 1,184	- - - -	6,875
Federal Agencies Federal Agencies Federal Agencies Federal Agencies	313384FE4 313384FE4 3133EMYX4 3133EMYX4	Federal Home Loan Banks Federal Home Loan Banks Federal Home Loan Banks Federal Farm Credit Banks Funding Corpora Federal Farm Credit Banks Funding Corpora	-	0.00 0.00 0.13 0.13	0.00 0.00 0.13 0.13	5/4/23 5/4/23 5/10/21 5/10/21	5/5/23 5/5/23 5/5/23 5/10/23 5/10/23	- - - 2,344 781	6,875 6,875 6,875 1,184 395	- - - -	6,875 6,875 3,527 1,176
Federal Agencies Federal Agencies Federal Agencies Federal Agencies Federal Agencies	313384FE4 313384FE4 3133EMYX4 3133EMYX4 3133EMYX4	Federal Home Loan Banks Federal Home Loan Banks Federal Home Loan Banks Federal Farm Credit Banks Funding Corpora	-	0.00 0.00 0.13 0.13 0.13	0.00 0.00 0.13 0.13 0.13	5/4/23 5/4/23 5/10/21 5/10/21 5/10/21	5/5/23 5/5/23 5/5/23 5/10/23 5/10/23 5/10/23	- - 2,344	6,875 6,875 6,875 1,184 395 197	- - - - - -	6,875 6,875 3,527 1,176 588
Federal Agencies	313384FE4 313384FE4 3133EMYX4 3133EMYX4 3133EMYX4 313384FX2	Federal Home Loan Banks Federal Home Loan Banks Federal Home Loan Banks Federal Farm Credit Banks Funding Corpors Federal Farm Credit Banks Funding Corpors Federal Farm Credit Banks Funding Corpors Federal Home Loan Banks	-	0.00 0.00 0.13 0.13 0.13 0.00	0.00 0.00 0.13 0.13 0.13 0.00	5/4/23 5/4/23 5/10/21 5/10/21 5/10/21 3/20/23	5/5/23 5/5/23 5/5/23 5/10/23 5/10/23 5/10/23 5/22/23	- - - 2,344 781	6,875 6,875 6,875 1,184 395 197 83,300	- - - - - -	6,875 6,875 3,527 1,176 588 83,300
Federal Agencies Federal Agencies Federal Agencies Federal Agencies Federal Agencies Federal Agencies Federal Agencies	313384FE4 313384FE4 3133EMYX4 3133EMYX4 3133EMYX4 313384FX2 313384FZ7	Federal Home Loan Banks Federal Home Loan Banks Federal Home Loan Banks Federal Farm Credit Banks Funding Corpora Federal Farm Credit Banks Funding Corpora Federal Farm Credit Banks Funding Corpora Federal Home Loan Banks Federal Home Loan Banks	-	0.00 0.00 0.13 0.13 0.13 0.00	0.00 0.00 0.13 0.13 0.13 0.00 0.00	5/4/23 5/4/23 5/10/21 5/10/21 5/10/21 3/20/23 4/12/23	5/5/23 5/5/23 5/5/23 5/10/23 5/10/23 5/10/23 5/22/23 5/24/23	- - - 2,344 781	6,875 6,875 6,875 1,184 395 197 83,300 44,850	- - - -	6,875 6,875 3,527 1,176 588 83,300 44,850
Federal Agencies Federal Agencies Federal Agencies Federal Agencies Federal Agencies Federal Agencies Federal Agencies Federal Agencies	313384FE4 313384FE4 3133EMYX4 3133EMYX4 3133EMYX4 313384FX2 313384FZ7 313384GB9	Federal Home Loan Banks Federal Home Loan Banks Federal Home Loan Banks Federal Farm Credit Banks Funding Corpori Federal Farm Credit Banks Funding Corpori Federal Farm Credit Banks Funding Corpori Federal Home Loan Banks Federal Home Loan Banks Federal Home Loan Banks	- - - -	0.00 0.00 0.13 0.13 0.13 0.00 0.00	0.00 0.00 0.13 0.13 0.13 0.00 0.00	5/4/23 5/4/23 5/10/21 5/10/21 5/10/21 3/20/23 4/12/23 4/11/23	5/5/23 5/5/23 5/5/23 5/10/23 5/10/23 5/10/23 5/22/23 5/24/23 5/26/23	2,344 781 391 -	6,875 6,875 6,875 1,184 395 197 83,300 44,850 94,250	- - - - - - -	6,875 6,875 3,527 1,176 588 83,300 44,850 94,250
Federal Agencies	313384FE4 313384FE4 3133EMYX4 3133EMYX4 313384FX2 313384FZ7 313384GB9 3130AMRY0	Federal Home Loan Banks Federal Home Loan Banks Federal Home Loan Banks Federal Farm Credit Banks Funding Corpori Federal Farm Credit Banks Funding Corpori Federal Farm Credit Banks Funding Corpori Federal Home Loan Banks	- - - - - 15,000,000	0.00 0.00 0.13 0.13 0.13 0.00 0.00 0.00	0.00 0.00 0.13 0.13 0.13 0.00 0.00 0.00	5/4/23 5/4/23 5/10/21 5/10/21 5/10/21 3/20/23 4/12/23 4/11/23 6/4/21	5/5/23 5/5/23 5/5/23 5/10/23 5/10/23 5/10/23 5/10/23 5/22/23 5/24/23 5/26/23 6/2/23	- - - 2,344 781	6,875 6,875 6,875 1,184 395 197 83,300 44,850 94,250 588	- - - - - - - -	6,875 6,875 3,527 1,176 588 83,300 44,850 94,250 2,150
Federal Agencies	313384FE4 313384FE4 3133EMYX4 3133EMYX4 313384FX2 313384FZ7 313384GB9 3130AMRY0 313384GJ2	Federal Home Loan Banks Federal Home Loan Banks Federal Home Loan Banks Federal Farm Credit Banks Funding Corpor: Federal Farm Credit Banks Funding Corpor: Federal Farm Credit Banks Funding Corpor: Federal Home Loan Banks	- - - - 15,000,000 25,000,000	0.00 0.00 0.13 0.13 0.13 0.00 0.00 0.00	0.00 0.00 0.13 0.13 0.13 0.00 0.00 0.00	5/4/23 5/4/23 5/10/21 5/10/21 5/10/21 3/20/23 4/12/23 4/11/23 6/4/21 4/11/23	5/5/23 5/5/23 5/5/23 5/10/23 5/10/23 5/10/23 5/22/23 5/22/23 5/26/23 6/2/23	2,344 781 391 -	6,875 6,875 6,875 1,184 395 197 83,300 44,850 94,250 588 101,611	- - - - - - -	6,875 6,875 3,527 1,176 588 83,300 44,850 94,250 2,150 101,611
Federal Agencies	313384FE4 313384FE4 3133EMYX4 3133EMYX4 3133EMYX2 313384FX2 313384GB9 3130AMRY0 313384GJ2 313384GJ2	Federal Home Loan Banks Federal Home Loan Banks Federal Home Loan Banks Federal Home Loan Banks Federal Farm Credit Banks Funding Corpors Federal Farm Credit Banks Funding Corpors Federal Home Loan Banks	15,000,000 25,000,000 50,000,000	0.00 0.00 0.13 0.13 0.13 0.00 0.00 0.00	0.00 0.00 0.13 0.13 0.13 0.00 0.00 0.00	5/4/23 5/4/23 5/10/21 5/10/21 5/10/21 3/20/23 4/12/23 4/11/23 6/4/21 4/11/23 4/11/23	5/5/23 5/5/23 5/5/23 5/10/23 5/10/23 5/10/23 5/22/23 5/24/23 6/2/23 6/2/23 6/2/23	2,344 781 391 - - 1,563	6,875 6,875 6,875 1,184 395 197 83,300 44,850 94,250 94,250 588 101,611 203,222	- - - - - - - -	6,875 6,875 3,527 1,176 588 83,300 44,850 94,250 2,150 101,611 203,222
Federal Agencies	313384FE4 313384FE4 3133EMYX4 3133EMYX4 3133EMYX4 313384FZ7 313384GB9 3130AMRY0 313384GJ2 313384GJ2 313384GJ2 3133EMF31	Federal Home Loan Banks Federal Home Loan Banks Federal Home Loan Banks Federal Farm Credit Banks Funding Corpora Federal Farm Credit Banks Funding Corpora Federal Farm Credit Banks Funding Corpora Federal Home Loan Banks Federal Farm Credit Banks Funding Corpora	15,000,000 25,000,000 50,000,000 100,000,000	0.00 0.00 0.13 0.13 0.13 0.00 0.00 0.00	0.00 0.00 0.13 0.13 0.13 0.00 0.00 0.00	5/4/23 5/4/23 5/10/21 5/10/21 5/10/21 3/20/23 4/12/23 4/11/23 6/4/21 4/11/23 6/2/21	5/5/23 5/5/23 5/5/23 5/10/23 5/10/23 5/10/23 5/22/23 5/24/23 5/26/23 6/2/23 6/2/23 6/2/23	2,344 781 391 -	6,875 6,875 6,875 1,184 395 197 83,300 44,850 94,250 588 101,611 203,222 2,633	- - - - - - - -	6,875 6,875 3,527 1,176 588 83,300 44,850 94,250 2,150 101,611 203,222 13,050
Federal Agencies	313384FE4 313384FE4 3133EMYX4 3133EMYX4 313384FX2 313384FZ7 313384GB9 3130AMRY0 313384GJ2 313384GJ2 3133EMF31 3133EMF31 313384GP8	Federal Home Loan Banks Federal Home Loan Banks Federal Home Loan Banks Federal Farm Credit Banks Funding Corpora Federal Farm Credit Banks Funding Corpora Federal Farm Credit Banks Funding Corpora Federal Home Loan Banks Federal Farm Credit Banks Funding Corpora Federal Home Loan Banks	15,000,000 25,000,000 50,000,000 100,000,000 50,000,000	0.00 0.00 0.13 0.13 0.00 0.00 0.00 0.13 5.26 5.26 0.13 0.00	0.00 0.00 0.13 0.13 0.13 0.00 0.00 0.00	5/4/23 5/4/23 5/10/21 5/10/21 5/10/21 5/10/21 3/20/23 4/12/23 4/11/23 6/4/21 4/11/23 6/2/21 4/12/23	5/5/23 5/5/23 5/5/23 5/10/23 5/10/23 5/10/23 5/22/23 5/24/23 5/26/23 6/2/23 6/2/23 6/2/23 6/2/23 6/2/23	2,344 781 391 - - 1,563 - 10,417	6,875 6,875 6,875 1,184 395 197 83,300 44,850 94,250 588 101,611 203,222 2,633 203,868	- - - - - - - -	6,875 6,875 3,527 1,176 588 83,300 44,850 94,250 2,150 101,611 203,222 13,050 203,868
Federal Agencies	313384FE4 313384FE4 3133EMYX4 3133EMYX4 3133EMYX4 313384FZ2 313384GB9 3130AMRY0 313384GJ2 313384GJ2 3133EMF31 313384GP8 3133EMF96	Federal Home Loan Banks Federal Home Loan Banks Federal Home Loan Banks Federal Farm Credit Banks Funding Corpori Federal Farm Credit Banks Funding Corpori Federal Farm Credit Banks Funding Corpori Federal Home Loan Banks Federal Farm Credit Banks Funding Corpori Federal Home Loan Banks Federal Farm Credit Banks Federal Farm Credit Banks	15,000,000 25,000,000 50,000,000 100,000,000 50,000,000 50,000,000	0.00 0.00 0.13 0.13 0.00 0.00 0.00 0.13 5.26 0.13 0.00 0.13	0.00 0.00 0.13 0.13 0.13 0.00 0.00 0.00	5/4/23 5/4/23 5/10/21 5/10/21 5/10/21 5/10/21 3/20/23 4/12/23 4/11/23 6/4/21 4/11/23 6/2/21 4/12/23 6/28/21	5/5/23 5/5/23 5/5/23 5/10/23 5/10/23 5/10/23 5/22/23 5/24/23 5/26/23 6/2/23 6/2/23 6/2/23 6/2/23 6/2/23 6/2/23	2,344 781 391 - - 1,563	6,875 6,875 6,875 1,184 395 197 83,300 44,850 94,250 588 101,611 203,222 2,633 203,868 5,851	- - - - - - - -	6,875 6,875 3,527 1,176 588 83,300 44,850 94,250 2,150 101,611 203,222 13,050 203,868 11,060
Federal Agencies	313384FE4 313384FE4 3133EMYX4 3133EMYX4 313384FX2 313384FZ7 313384GB9 3130AMRY0 313384GJ2 3133EMF31 313384GP8 3133EMH96 313384GY9	Federal Home Loan Banks Federal Home Loan Banks Federal Home Loan Banks Federal Farm Credit Banks Funding Corpori Federal Farm Credit Banks Funding Corpori Federal Farm Credit Banks Funding Corpori Federal Home Loan Banks Federal Farm Credit Banks Funding Corpori Federal Farm Credit Banks Federal Farm Credit Banks Federal Home Loan Banks	15,000,000 25,000,000 50,000,000 50,000,000 50,000,00	0.00 0.00 0.13 0.13 0.00 0.00 0.00 0.13 5.26 5.26 0.13 0.00 0.13	0.00 0.00 0.13 0.13 0.00 0.00 0.00 0.17 4.79 0.16 4.81 0.26 4.78	5/4/23 5/4/23 5/10/21 5/10/21 5/10/21 5/10/21 3/20/23 4/12/23 4/11/23 6/4/21 4/11/23 6/2/21 4/12/23 6/28/21 4/11/23	5/5/23 5/5/23 5/5/23 5/10/23 5/10/23 5/10/23 5/22/23 5/24/23 6/2/23 6/2/23 6/2/23 6/2/23 6/2/23 6/2/23 6/2/23 6/2/23 6/2/23 6/2/23 6/2/23 6/2/23 6/2/23 6/2/23 6/2/23	2,344 781 391 - - 1,563 - 10,417	6,875 6,875 6,875 1,184 395 197 83,300 44,850 94,250 588 101,611 203,222 2,633 203,868 5,851 20,236	- - - - - - - -	6,875 6,875 3,527 1,176 588 83,300 44,850 94,250 2,150 101,611 203,222 13,050 203,868 11,060 20,236
Federal Agencies	313384FE4 313384FE4 3133EMYX4 3133EMYX4 313384FX2 313384FZ7 313384GB9 3130AMRY0 313384GJ2 313384GJ2 3133EMF31 3133EMF31 3133EMF96 3133EMF96 313384GY9 313384GY9	Federal Home Loan Banks Federal Home Loan Banks Federal Home Loan Banks Federal Farm Credit Banks Funding Corpori Federal Farm Credit Banks Funding Corpori Federal Farm Credit Banks Funding Corpori Federal Home Loan Banks Federal Farm Credit Banks Funding Corpori Federal Farm Credit Banks Funding Corpori Federal Home Loan Banks	15,000,000 25,000,000 50,000,000 100,000,000 50,000,000 50,000,000 5,000,000	0.00 0.00 0.13 0.13 0.00 0.00 0.00 0.13 5.26 5.26 0.13 0.00 0.13 0.00	0.00 0.00 0.13 0.13 0.00 0.00 0.00 0.17 4.79 4.79 0.16 4.81 0.26 4.78	5/4/23 5/4/23 5/10/21 5/10/21 5/10/21 3/20/23 4/12/23 4/11/23 6/4/21 4/11/23 6/2/21 4/12/23 6/28/21 4/11/23 4/11/23	5/5/23 5/5/23 5/5/23 5/10/23 5/10/23 5/10/23 5/22/23 5/24/23 6/2/23 6/2/23 6/2/23 6/2/23 6/7/23 6/16/23 6/16/23	2,344 781 391 - - 1,563 - 10,417	6,875 6,875 6,875 1,184 395 197 83,300 44,850 94,250 94,250 588 101,611 203,222 2,633 203,868 5,851 20,236 202,361	- - - - - - - -	6,875 6,875 3,527 1,176 588 83,300 44,850 94,250 2,150 101,611 203,222 13,050 203,868 11,060 20,236 202,361
Federal Agencies	313384FE4 313384FE4 3133EMYX4 3133EMYX4 3133EMYX4 313384FZ7 313384GB9 3130AMRY0 313384GJ2 313384GJ2 3133EMF31 313384GP8 3133EMH96 313384GY9 313384GY9 313384GY9 313384GY9	Federal Home Loan Banks Federal Home Loan Banks Federal Home Loan Banks Federal Farm Credit Banks Funding Corpors Federal Farm Credit Banks Funding Corpors Federal Farm Credit Banks Funding Corpors Federal Home Loan Banks Federal Farm Credit Banks Funding Corpors Federal Home Loan Banks	15,000,000 25,000,000 50,000,000 50,000,000 50,000,00	0.00 0.00 0.13 0.13 0.00 0.00 0.00 0.13 5.26 5.26 0.13 0.00 0.13 0.00	0.00 0.00 0.13 0.13 0.13 0.00 0.00 0.00	5/4/23 5/4/23 5/10/21 5/10/21 5/10/21 5/10/23 4/12/23 4/11/23 6/4/21 4/11/23 6/28/21 4/11/23 4/11/23 4/11/23 4/11/23 4/11/23	5/5/23 5/5/23 5/5/23 5/10/23 5/10/23 5/10/23 5/22/23 5/24/23 6/2/23 6/2/23 6/2/23 6/2/23 6/14/23 6/16/23 6/16/23 6/21/23	2,344 781 391 - - 1,563 - - 10,417 - 5,208	6,875 6,875 6,875 1,184 395 197 83,300 44,850 94,250 94,250 2,633 203,868 5,851 20,236 202,361 203,438	- - - - - - - -	6,875 6,875 3,527 1,176 588 83,300 44,850 94,250 2,150 101,611 203,222 13,050 203,868 11,060 20,236 202,361 203,438
Federal Agencies	313384FE4 313384FE4 3133EMYX4 3133EMYX4 3133EMYX4 313384FZ7 313384GB9 3130AMRY0 313384GJ2 313384GJ2 3133EMF31 3133EMF31 313384GP8 3133EMF9 313384GY9 313384HD4 313384HD4	Federal Home Loan Banks Federal Home Loan Banks Federal Home Loan Banks Federal Farm Credit Banks Funding Corpora Federal Farm Credit Banks Funding Corpora Federal Farm Credit Banks Funding Corpora Federal Home Loan Banks Federal Farm Credit Banks Funding Corpora Federal Home Loan Banks	15,000,000 25,000,000 50,000,000 50,000,000 50,000,00	0.00 0.00 0.13 0.13 0.00 0.00 0.00 0.13 5.26 5.26 0.13 0.00 0.13 0.00 0.00	0.00 0.00 0.13 0.13 0.13 0.00 0.00 0.00	5/4/23 5/4/23 5/10/21 5/10/21 5/10/21 5/10/23 4/12/23 4/11/23 6/4/21 4/11/23 6/2/21 4/12/23 6/28/21 4/11/23 4/11/23 4/11/23 4/11/23	5/5/23 5/5/23 5/5/23 5/10/23 5/10/23 5/10/23 5/22/23 5/24/23 5/26/23 6/2/23 6/2/23 6/2/23 6/14/23 6/16/23 6/16/23 6/21/23 6/21/23	2,344 781 391 - - 1,563 - 10,417 - 5,208	6,875 6,875 6,875 1,184 395 197 83,300 44,850 94,250 94,250 588 101,611 203,222 2,633 203,868 5,851 20,236 202,361	- - - - - - - - - - - - - - - - - - -	6,875 6,875 3,527 1,176 588 83,300 44,850 94,250 2,150 101,611 203,222 13,050 203,868 11,060 20,236 202,361 203,438 203,438
Federal Agencies	313384FE4 313384FE4 3133EMYX4 3133EMYX4 313384FZ2 313384FZ7 313384GB9 3130AMRY0 313384GJ2 3133EMF31 3133EMF31 3133EMF31 3133EMF93 313384GY9 313384GY9 313384HD4 313384HD4 3130AUNE0	Federal Home Loan Banks Federal Home Loan Banks Federal Home Loan Banks Federal Home Loan Banks Federal Farm Credit Banks Funding Corpora Federal Farm Credit Banks Funding Corpora Federal Home Loan Banks Federal Farm Credit Banks Funding Corpora Federal Home Loan Banks	15,000,000 25,000,000 50,000,000 50,000,000 50,000,00	0.00 0.00 0.13 0.13 0.00 0.00 0.00 0.13 5.26 5.26 0.13 0.00 0.13 0.00 0.00 0.00	0.00 0.00 0.13 0.13 0.13 0.00 0.00 0.00	5/4/23 5/4/23 5/10/21 5/10/21 5/10/21 5/10/23 4/12/23 4/11/23 6/4/21 4/11/23 6/2/21 4/11/23 6/28/21 4/11/23 4/11/23 4/11/23 4/11/23 4/11/23 4/12/23	5/5/23 5/5/23 5/5/23 5/10/23 5/10/23 5/10/23 5/22/23 5/26/23 6/2/23 6/2/23 6/2/23 6/2/23 6/16/23 6/16/23 6/16/23 6/21/23 6/21/23 6/21/23 6/21/23 6/21/23	2,344 781 391 - - 1,563 - 10,417 - 5,208	6,875 6,875 6,875 1,184 395 197 83,300 44,850 94,250 588 101,611 203,222 2,633 203,868 5,851 20,236 202,361 203,438 203,438	- - - - - - - -	6,875 6,875 3,527 1,176 588 83,300 44,850 94,250 2,150 101,611 203,222 13,050 203,868 11,060 20,236 202,361 203,438 203,438 115,517
Federal Agencies	313384FE4 313384FE4 3133EMYX4 3133EMYX4 313384FX2 313384FZ7 313384GB9 3130AMRY0 313384GJ2 3133EMF31 3133EMF31 3133EMF31 313384GP8 313384GP9 313384GP9 313384HD4 313384HD4 313384HD4 3130AUNE0 3133EMSS9	Federal Home Loan Banks Federal Home Loan Banks Federal Home Loan Banks Federal Farm Credit Banks Funding Corpors Federal Farm Credit Banks Funding Corpors Federal Farm Credit Banks Funding Corpors Federal Home Loan Banks Federal Farm Credit Banks Funding Corpors Federal Home Loan Banks Federal Farm Credit Banks Funding Corpors	15,000,000 25,000,000 50,000,000 50,000,000 50,000,00	0.00 0.00 0.13 0.13 0.00 0.00 0.00 0.13 5.26 5.26 0.13 0.00 0.00 0.00 0.00 0.00 0.00	0.00 0.00 0.13 0.13 0.13 0.00 0.00 0.00	5/4/23 5/4/23 5/10/21 5/10/21 5/10/21 5/10/21 3/20/23 4/12/23 4/11/23 4/11/23 4/11/23 6/2/21 4/12/23 6/28/21 4/11/23 4/11/23 4/11/23 4/11/23 4/11/23 1/26/23 1/26/23	5/5/23 5/5/23 5/5/23 5/10/23 5/10/23 5/10/23 5/22/23 5/26/23 6/2/23 6/2/23 6/2/23 6/2/23 6/16/23 6/16/23 6/16/23 6/21/23 6/21/23 6/21/23 6/21/23 6/21/23 6/21/23 6/26/23	2,344 781 391 - - 1,563 - 10,417 - 5,208 - - - 115,517 8,011	6,875 6,875 6,875 1,184 395 197 83,300 44,850 94,250 588 101,611 203,222 2,633 203,868 5,851 20,236 202,361 203,438 203,438	- - - - - - - - - - - - - - - - - - -	6,875 6,875 3,527 1,176 588 83,300 44,850 94,250 2,150 101,611 203,222 13,050 203,868 11,060 20,236 202,361 203,438 203,438 115,517 21,366
Federal Agencies	313384FE4 313384FE4 3133EMYX4 3133EMYX4 3133EMYX4 313384FZ2 313384GB9 3130AMRY0 313384GJ2 313384GJ2 3133EMH96 313384GP8 313384HD4 313384HD4 313384HD4 313384HD4 313384HD4 313384HD4 313384HD4 313384HS9 3133EMSS9	Federal Home Loan Banks Federal Home Loan Banks Federal Home Loan Banks Federal Farm Credit Banks Funding Corpori Federal Farm Credit Banks Funding Corpori Federal Farm Credit Banks Funding Corpori Federal Home Loan Banks Federal Farm Credit Banks Funding Corpori Federal Home Loan Banks Federal Farm Credit Banks Funding Corpori Federal Farm Credit Banks Funding Corpori	15,000,000 25,000,000 50,000,000 50,000,000 50,000,00	0.00 0.00 0.13 0.13 0.00 0.00 0.00 0.13 5.26 5.26 0.13 0.00 0.00 0.00 0.00 0.00 0.00	0.00 0.00 0.13 0.13 0.00 0.00 0.00 0.17 4.79 0.16 4.81 0.26 4.78 4.78 4.80 4.80 4.78 0.53 0.22	5/4/23 5/4/23 5/10/21 5/10/21 5/10/21 5/10/21 3/20/23 4/12/23 4/11/23 6/4/21 4/11/23 6/2/21 4/12/23 6/28/21 4/11/23 4/11/23 4/11/23 4/11/23 4/11/23 4/12/23 4/11/23 4/12/23 4/12/23	5/5/23 5/5/23 5/5/23 5/10/23 5/10/23 5/10/23 5/22/23 5/24/23 6/2/23 6/2/23 6/2/23 6/2/23 6/16/23 6/16/23 6/16/23 6/21/23 6/21/23 6/21/23 6/21/23 6/21/23 6/21/23 6/21/23 6/21/23 6/26/23 6/26/23 6/26/23	2,344 781 391 - - 1,563 - 10,417 - 5,208	6,875 6,875 6,875 1,184 395 197 83,300 44,850 94,250 588 101,611 203,222 2,633 203,868 5,851 20,236 202,361 203,438 203,438 203,438	- - - - - - - - - - - - - - - - - - -	6,875 6,875 3,527 1,176 588 83,300 44,850 94,250 2,150 101,611 203,222 13,050 203,868 11,060 20,236 202,361 203,438 203,438 115,517 21,366 9,265
Federal Agencies	313384FE4 313384FE4 3133EMYX4 3133EMYX4 313384FX2 313384FZ7 313384GB9 3130AMRY0 313384GJ2 3133EMF31 3133EMF31 313384GP8 3133EMH96 313384GP9 313384HD4 313384HD4 3130AUNE0 3133EM3S9 3133EM3S9 3133EM3S9 3133EM3S9 3133EM3S9	Federal Home Loan Banks Federal Home Loan Banks Federal Home Loan Banks Federal Farm Credit Banks Funding Corpors Federal Farm Credit Banks Funding Corpors Federal Farm Credit Banks Funding Corpors Federal Home Loan Banks Federal Farm Credit Banks Funding Corpors Federal Home Loan Banks Federal Farm Credit Banks Funding Corpors	15,000,000 25,000,000 50,000,000 50,000,000 50,000,00	0.00 0.00 0.13 0.13 0.00 0.00 0.00 0.13 5.26 5.26 0.13 0.00 0.00 0.00 0.00 0.00 0.00 0.00	0.00 0.00 0.13 0.13 0.00 0.00 0.00 0.17 4.79 0.16 4.81 0.26 4.78 4.78 4.80 4.80 4.78 0.53 0.22 4.86	5/4/23 5/4/23 5/10/21 5/10/21 5/10/21 3/20/23 4/12/23 4/11/23 6/4/21 4/11/23 6/2/21 4/11/23 4/11/23 4/11/23 4/11/23 1/26/23 1/26/23 1/26/21 4/11/23	5/5/23 5/5/23 5/5/23 5/10/23 5/10/23 5/10/23 5/22/23 5/26/23 6/2/23 6/2/23 6/2/23 6/14/23 6/16/23 6/16/23 6/21/23 6/21/23 6/21/23 6/26/23 6/26/23 6/26/23 6/26/23 6/26/23	2,344 781 391 - - 1,563 - 10,417 - 5,208 - - - 115,517 8,011	6,875 6,875 6,875 1,184 395 197 83,300 44,850 94,250 94,250 22,633 203,868 5,851 20,236 202,361 203,438 203,438 203,438 203,438 203,438	- - - - - - - - - - - - - - - - - - -	6,875 6,875 3,527 1,176 588 83,300 44,850 94,250 2,150 101,611 203,222 13,050 203,868 11,060 20,236 202,361 203,438 203,438 115,517 21,366 9,265 69,974
Federal Agencies	313384FE4 313384FE4 3133EMYX4 3133EMYX4 3133EMYX4 3133EMYX4 313384FZ7 313384GB9 3130AMRY0 313384GJ2 313384GP8 3133EMF31 313384GP8 3133EMF9 313384GP9 313384GP9 313384GP9 313384GP9 3133EMS9 3133EMS9 3133EMS9 3133EMS9 3133EMS9 3133EMS9 3133EMS9	Federal Home Loan Banks Federal Home Loan Banks Federal Home Loan Banks Federal Farm Credit Banks Funding Corpors Federal Farm Credit Banks Funding Corpors Federal Farm Credit Banks Funding Corpors Federal Home Loan Banks Federal Farm Credit Banks Funding Corpors Federal Home Loan Banks Federal Farm Credit Banks Funding Corpors Federal Home Loan Banks	15,000,000 25,000,000 50,000,000 50,000,000 50,000,00	0.00 0.00 0.13 0.13 0.00 0.00 0.00 0.13 5.26 5.26 0.13 0.00 0.00 0.00 0.00 4.78 0.20 0.00	0.00 0.00 0.13 0.13 0.13 0.00 0.00 0.00	5/4/23 5/4/23 5/10/21 5/10/21 5/10/21 5/10/23 4/12/23 4/11/23 6/4/21 4/11/23 6/2/21 4/11/23 4/11/23 4/11/23 4/11/23 4/11/23 4/12/23 4/12/23 4/12/23 4/11/23 4/12/23 4/11/23 4/12/23 4/11/23 4/12/23 4/11/23 4/12/23 4/11/23 4/12/23	5/5/23 5/5/23 5/5/23 5/10/23 5/10/23 5/10/23 5/22/23 5/26/23 6/2/23 6/2/23 6/2/23 6/2/23 6/16/23 6/16/23 6/16/23 6/21/23 6/26/23 6/26/23 6/26/23 6/26/23 6/26/23	2,344 781 391 - - 1,563 - 10,417 - 5,208 - - - 115,517 8,011	6,875 6,875 6,875 1,184 395 197 83,300 44,850 94,250 94,250 203,868 5,851 20,236 202,361 203,438 203,438 203,438 203,438 203,438 203,438	- - - - - - - - - - - - - - - - - - -	6,875 6,875 3,527 1,176 588 83,300 44,850 94,250 2,150 101,611 203,222 13,050 203,868 11,060 20,236 202,361 203,438 203,438 115,517 21,366 9,265 69,974 207,313
Federal Agencies	313384FE4 313384FE4 3133EMYX4 3133EMYX4 313384FX2 313384FZ7 313384GB9 3130AMRY0 313384GJ2 3133EMF31 3133EMF31 313384GP8 3133EMH96 313384GP9 313384HD4 313384HD4 3130AUNE0 3133EM3S9 3133EM3S9 3133EM3S9 3133EM3S9 3133EM3S9	Federal Home Loan Banks Federal Home Loan Banks Federal Home Loan Banks Federal Farm Credit Banks Funding Corpors Federal Farm Credit Banks Funding Corpors Federal Farm Credit Banks Funding Corpors Federal Home Loan Banks Federal Farm Credit Banks Funding Corpors Federal Home Loan Banks Federal Farm Credit Banks Funding Corpors	15,000,000 25,000,000 50,000,000 50,000,000 50,000,00	0.00 0.00 0.13 0.13 0.00 0.00 0.00 0.13 5.26 5.26 0.13 0.00 0.00 0.00 0.00 0.00 0.00 0.00	0.00 0.00 0.13 0.13 0.00 0.00 0.00 0.17 4.79 0.16 4.81 0.26 4.78 4.78 4.80 4.80 4.78 0.53 0.22 4.86	5/4/23 5/4/23 5/10/21 5/10/21 5/10/21 3/20/23 4/12/23 4/11/23 6/4/21 4/11/23 6/2/21 4/11/23 4/11/23 4/11/23 4/11/23 1/26/23 1/26/23 1/26/21 4/11/23	5/5/23 5/5/23 5/5/23 5/10/23 5/10/23 5/10/23 5/22/23 5/26/23 6/2/23 6/2/23 6/2/23 6/14/23 6/16/23 6/16/23 6/21/23 6/21/23 6/21/23 6/26/23 6/26/23 6/26/23 6/26/23 6/26/23	2,344 781 391 - - 1,563 - 10,417 - 5,208 - - - 115,517 8,011	6,875 6,875 6,875 1,184 395 197 83,300 44,850 94,250 94,250 22,633 203,868 5,851 20,236 202,361 203,438 203,438 203,438 203,438 203,438	- - - - - - - - - - - - - - - - - - -	6,875 6,875 3,527 1,176 588 83,300 44,850 94,250 2,150 101,611 203,222 13,050 203,868 11,060 20,236 202,361 203,438 203,438 115,517 21,366 9,265 69,974

	011015			_	\1		Maturity		_ <u>Amort.</u>	Realized	Earned Income
Type of Investment	CUSIP	Issuer Name	Par Value		YTM ¹	Settle Date		Earned Interest	Expense	<u>Gain/(Loss)</u>	/Net Earnings
Federal Agencies	3133EMS37	Federal Farm Credit Banks Funding Corpora	50,000,000	0.13	0.20	7/14/21	7/14/23	5,208	3,066	-	8,275
Federal Agencies	3133EMS37	Federal Farm Credit Banks Funding Corpora	50,000,000	0.13	0.22	7/14/21	7/14/23	5,208	3,939	-	9,147
Federal Agencies	313384JK6 313384JK6	Federal Home Loan Banks	15,000,000 40,000,000	0.00 0.00	5.24 5.04	5/26/23 5/2/23	7/21/23 7/21/23	-	12,875 165,000	-	12,875 165,000
Federal Agencies	313384JK6 3133ENEY2	Federal Home Loan Banks	50,000,000	0.00	5.04 0.45	5/2/23 11/24/21	7/24/23	18,750	179	-	
Federal Agencies	313384JQ3	Federal Farm Credit Banks Funding Corpora Federal Home Loan Banks		0.43	5.04	5/2/23	7/24/23	10,730	103.125	-	18,929
Federal Agencies Federal Agencies	313384JS9	Federal Home Loan Banks	25,000,000 50,000,000	0.00	4.89	4/10/23	7/28/23	-	206,667	-	103,125 206,667
Federal Agencies	313384KF5	Federal Home Loan Banks	25,000,000	0.00	4.09	4/10/23	8/10/23	-	103,764	_	103,764
Federal Agencies	313384KF5	Federal Home Loan Banks	50,000,000	0.00	4.92	4/10/23	8/10/23	-	207,528	-	207,528
Federal Agencies	3133EM2E1	Federal Farm Credit Banks Funding Corpora	50,000,000	0.00	0.19	8/10/21	8/10/23	6.667	1,274	-	7,941
Federal Agencies	313384KP3	Federal Home Loan Banks	15,000,000	0.00	5.11	5/17/23	8/18/23	0,007	31,313	- -	31,313
Federal Agencies	313384KU2	Federal Home Loan Banks	10,000,000	0.00	5.30	5/26/23	8/23/23	=	8,667	_	8,667
Federal Agencies	3137EAEV7	Federal Home Loan Mortgage Corporation	40,776,000	0.00	0.58	12/6/21	8/24/23	8.495	11,550	- -	20,045
Federal Agencies	313384LJ6	Federal Home Loan Banks	50.000.000	0.23	4.77	11/7/22	9/6/23	0,433	198.917	- -	198,917
Federal Agencies	3130AJXD6	Federal Home Loan Banks	20,975,000	0.00	0.59	12/14/21	9/8/23	2,185	8,259	-	10,444
Federal Agencies	313383YJ4	Federal Home Loan Banks	25,000,000	3.38	3.11	7/27/22	9/8/23	70,313	(5,452)	_	64,861
Federal Agencies	313383YJ4	Federal Home Loan Banks	25,000,000	3.38	3.12	7/27/22	9/8/23	70,313	(5,319)		64,994
Federal Agencies	313383YJ4	Federal Home Loan Banks	40,000,000	3.38	3.14	7/28/22	9/8/23	112,500	(7,769)	- -	104,731
Federal Agencies	3135G0U43	Federal National Mortgage Association	29,648,000	2.88	0.66	12/9/21	9/12/23	71,032	(55,303)	-	15,729
Federal Agencies	313384LR8	Federal Home Loan Banks	25,000,000	0.00	5.31	5/26/23	9/13/23	7 1,002	21,667	_	21,667
Federal Agencies	313384LY3	Federal Home Loan Banks	50,000,000	0.00	4.99	4/21/23	9/20/23	_	210,111	_	210,111
Federal Agencies	313384MD8	Federal Home Loan Banks	25,000,000	0.00	5.02	4/24/23	9/25/23	_	105,594	_	105,594
Federal Agencies	313384MD8	Federal Home Loan Banks	25,000,000	0.00	5.02	4/24/23	9/25/23	_	105,594	-	105,594
Federal Agencies	3133EM6N7	Federal Farm Credit Banks Funding Corpora	50,000,000	0.17	0.22	9/27/21	9/27/23	7,083	2,123	_	9,207
Federal Agencies	313384MH9	Federal Home Loan Banks	25,000,000	0.00	5.02	4/20/23	9/29/23	- ,000	105,486	_	105,486
Federal Agencies	313384MH9	Federal Home Loan Banks	25,000,000	0.00	5.02	4/20/23	9/29/23	_	105,486	_	105,486
Federal Agencies	313384MQ9	Federal Home Loan Banks	30,000,000	0.00	5.02	4/24/23	10/6/23	_	126,583	_	126,583
Federal Agencies	313384MQ9	Federal Home Loan Banks	36,000,000	0.00	5.02	4/24/23	10/6/23	_	151,900	_	151,900
Federal Agencies	313384MV8	Federal Home Loan Banks	10.000.000	0.00	4.92	4/12/23	10/11/23	_	41,333	_	41,333
Federal Agencies	313384MV8	Federal Home Loan Banks	25,000,000	0.00	5.04	5/5/23	10/11/23	_	92,250	_	92,250
Federal Agencies	313384MV8	Federal Home Loan Banks	25,000,000	0.00	5.04	5/5/23	10/11/23	_	92,250	_	92,250
Federal Agencies	313384MV8	Federal Home Loan Banks	40,000,000	0.00	4.92	4/12/23	10/11/23	_	165,333	_	165,333
Federal Agencies	313384MV8	Federal Home Loan Banks	50,000,000	0.00	4.92	4/12/23	10/11/23	-	206,667	-	206,667
Federal Agencies	313384NE5	Federal Home Loan Banks	4,113,000	0.00	5.02	4/21/23	10/20/23	-	17,355	-	17,355
Federal Agencies	313384NE5	Federal Home Loan Banks	35,000,000	0.00	5.02	4/21/23	10/20/23	-	147,681	-	147,681
Federal Agencies	313384NE5	Federal Home Loan Banks	50,000,000	0.00	5.02	4/21/23	10/20/23	-	210,972	-	210,972
Federal Agencies	3133ENGF1	Federal Farm Credit Banks Funding Corpora	25,000,000	0.50	0.57	12/3/21	12/1/23	10,417	1,544	-	11,960
Federal Agencies	3133ENGF1	Federal Farm Credit Banks Funding Corpora	25,000,000	0.50	0.57	12/3/21	12/1/23	10,417	1,544	-	11,960
Federal Agencies	3133ENGF1	Federal Farm Credit Banks Funding Corpora	75,000,000	0.50	0.57	12/3/21	12/1/23	31,250	4,631	-	35,881
Federal Agencies	3130A3VC5	Federal Home Loan Banks	10,000,000	2.25	0.73	12/10/21	12/8/23	18,750	(12,817)	-	5,933
Federal Agencies	3130A3VC5	Federal Home Loan Banks	30,000,000	2.25	0.73	12/10/21	12/8/23	56,250	(38,452)	-	17,798
Federal Agencies	3133ENHR4	Federal Farm Credit Banks Funding Corpora	25,000,000	0.68	0.70	12/20/21	12/20/23	14,167	` 510 [′]	-	14,676
Federal Agencies	3133ENHR4	Federal Farm Credit Banks Funding Corpora	25,000,000	0.68	0.70	12/20/21	12/20/23	14,167	527	-	14,693
Federal Agencies	3133ENHR4	Federal Farm Credit Banks Funding Corpora	62,000,000	0.68	0.70	12/20/21	12/20/23	35,133	1,253	-	36,387
Federal Agencies	3130AU4V3	Federal Home Loan Banks	11,000,000	4.80	4.81	12/8/22	1/8/24	44,000	86	-	44,086
Federal Agencies	3130AU4V3	Federal Home Loan Banks	25,000,000	4.80	4.85	12/8/22	1/8/24	100,000	979	-	100,979
Federal Agencies	3133ENLF5	Federal Farm Credit Banks Funding Corpora	11,856,000	0.90	1.44	3/3/22	1/18/24	8,892	5,296	-	14,188
Federal Agencies	3133ENLF5	Federal Farm Credit Banks Funding Corpora	50,000,000	0.90	1.21	2/1/22	1/18/24	37,500	12,946	-	50,446
Federal Agencies	313384ST7	Federal Home Loan Banks	10,650,000	0.00	4.96	4/21/23	2/6/24	-	44,020	-	44,020
Federal Agencies	3130AFW94	Federal Home Loan Banks	39,010,000	2.50	0.62	11/12/21	2/13/24	81,271	(61,729)	-	19,542
Federal Agencies	3133ELNE0	Federal Farm Credit Banks Funding Corpora	20,495,000	1.43	0.85	3/18/20	2/14/24	24,423	(9,891)	-	14,533
Federal Agencies	3130AUYG3	Federal Home Loan Banks	25,000,000	5.10	5.11	2/16/23	2/16/24	106,250	297	-	106,547
Federal Agencies	3133EMRZ7	Federal Farm Credit Banks Funding Corpora	5,000,000	0.25	0.26	2/26/21	2/26/24	1,042	51	-	1,093
Federal Agencies	3133EMRZ7	Federal Farm Credit Banks Funding Corpora	5,000,000	0.25	0.26	2/26/21	2/26/24	1,042	51	-	1,093

							<u>Maturity</u>		Amort.	Realized	Earned Income
Type of Investment	CUSIP	Issuer Name	<u>Par Value</u>		YTM ¹	Settle Date		Earned Interest	<u>Expense</u>	Gain/(Loss)	/Net Earnings
Federal Agencies	3133EMRZ7	Federal Farm Credit Banks Funding Corpora	100,000,000	0.25	0.26	2/26/21	2/26/24	20,833	1,019	-	21,853
Federal Agencies	3130ARHG9	Federal Home Loan Banks	11,000,000	2.13	2.18	3/25/22	2/28/24	19,479	551	=	20,031
Federal Agencies	3130ARHG9	Federal Home Loan Banks	25,000,000	2.13	2.18	3/25/22	2/28/24	44,271	1,253	-	45,524
Federal Agencies	3130ATUQ8	Federal Home Loan Banks	10,000,000	4.75	4.65	11/15/22	3/8/24	39,583	(861)	-	38,723
Federal Agencies	3130ATUQ8	Federal Home Loan Banks	20,000,000	4.75	4.75	11/18/22	3/8/24	79,167	(52)	-	79,115
Federal Agencies	3130ATUQ8	Federal Home Loan Banks	25,000,000	4.75	4.81	12/8/22	3/8/24	98,958	1,224	-	100,182
Federal Agencies	3130ATUQ8	Federal Home Loan Banks	30,000,000	4.75	4.81	12/8/22	3/8/24	118,750	1,468	-	120,218
Federal Agencies	3130ATUQ8	Federal Home Loan Banks	30,000,000	4.75	4.75	11/18/22	3/8/24	118,750	(117)	-	118,633
Federal Agencies		Federal Farm Credit Banks Funding Corpora	50,000,000	0.30	0.34	3/18/21	3/18/24	12,500	1,713	-	14,213
Federal Agencies		Federal Farm Credit Banks Funding Corpora	50,000,000	0.30	0.34	3/18/21	3/18/24	12,500	1,711	-	14,211
Federal Agencies		Federal Farm Credit Banks Funding Corpora	16,545,000	0.35	0.34	5/4/21	4/22/24	4,826	(132)	-	4,693
Federal Agencies		Federal Farm Credit Banks Funding Corpora	29,424,000	0.35	0.34	5/4/21	4/22/24	8,582	(236)	-	8,346
Federal Agencies		Federal Farm Credit Banks Funding Corpora	39,000,000	0.35	0.34	5/4/21	4/22/24	11,375	(312)	-	11,063
Federal Agencies	3133ENWP1	Federal Farm Credit Banks Funding Corpora	45,000,000	2.63	2.69	5/16/22	5/16/24	98,438	2,576	-	101,014
Federal Agencies	3133ENWP1	5 .	50,000,000	2.63	2.69	5/16/22	5/16/24	109,375	2,863	-	112,238
Federal Agencies	3133ENYH7	Federal Farm Credit Banks Funding Corpora	50,000,000	2.63	2.69	6/10/22	6/10/24	109,375	2,735	-	112,110
Federal Agencies	3133ENYH7	Federal Farm Credit Banks Funding Corpora	50,000,000	2.63	2.69	6/10/22	6/10/24	109,375	2,735	-	112,110
Federal Agencies	3130A1XJ2	Federal Home Loan Banks	15,955,000	2.88	2.71	5/18/22	6/14/24	38,226	(2,186)	-	36,040
Federal Agencies	3130A1XJ2	Federal Home Loan Banks	17,980,000	2.88	2.70	5/18/22	6/14/24	43,077	(2,610)	-	40,467
Federal Agencies	3130A1XJ2	Federal Home Loan Banks	25,500,000	2.88	2.77	5/12/22	6/14/24	61,094	(2,131)	=	58,962
Federal Agencies	3130A1XJ2	Federal Home Loan Banks	50,000,000	2.88	2.67	5/16/22	6/14/24	119,792	(8,321)	=	111,471
Federal Agencies	3130ASHK8	Federal Home Loan Banks	28,000,000	3.13	3.31	7/22/22	6/14/24	72,917	4,271	=	77,188
Federal Agencies	3130ASHK8	Federal Home Loan Banks	28,210,000	3.13	3.31	7/22/22	6/14/24	73,464	4,253	=	77,716
Federal Agencies	3133ENYX2	Federal Farm Credit Banks Funding Corpora	25,000,000	3.25	3.31	6/17/22	6/17/24	67,708	1,240	-	68,949
Federal Agencies	3133ENYX2	Federal Farm Credit Banks Funding Corpora	25,000,000	3.25	3.31	6/17/22	6/17/24	67,708	1,251	-	68,959
Federal Agencies	3133ENYX2	Federal Farm Credit Banks Funding Corpora	50,000,000	3.25	3.28	6/17/22	6/17/24	135,417	1,272	-	136,689
Federal Agencies	3133ENZS2	Federal Farm Credit Banks Funding Corpora	25,000,000	3.10	3.13	6/28/22	6/28/24	64,583	573	-	65,156
Federal Agencies	3133ENZS2	Federal Farm Credit Banks Funding Corpora	25,000,000	3.10	3.13	6/28/22	6/28/24	64,583	530	-	65,113
Federal Agencies	3133ENZS2	Federal Farm Credit Banks Funding Corpora	50,000,000	3.10	3.13	6/28/22	6/28/24	129,167	1,145	=	130,312
Federal Agencies	3130ASME6	Federal Home Loan Banks	10,000,000	3.00	3.10	7/8/22	7/8/24	25,000	823	-	25,823
Federal Agencies	3130ASME6	Federal Home Loan Banks	15,000,000	3.00	3.10	7/8/22	7/8/24	37,500	1,234	-	38,734
Federal Agencies	3130ASME6	Federal Home Loan Banks	17,500,000	3.00	3.10	7/8/22	7/8/24	43,750	1,440	-	45,190
Federal Agencies	3133EMV25	Federal Farm Credit Banks Funding Corpora	50,000,000	0.45	0.39	8/6/21	7/23/24	18,750	(2,636)	=	16,114
Federal Agencies	3133EPBF1	Federal Farm Credit Banks Funding Corpora	10,000,000	4.88	4.91	2/21/23	8/21/24	40,625	244	-	40,869
Federal Agencies	3133EPBF1	Federal Farm Credit Banks Funding Corpora	20,000,000	4.88	4.90	2/21/23	8/21/24	81,250	453	=	81,703
Federal Agencies	3133EPBF1	Federal Farm Credit Banks Funding Corpora	25,000,000	4.88	4.90	2/21/23	8/21/24	101,563	567	-	102,129
Federal Agencies	3133ENJ84	Federal Farm Credit Banks Funding Corpora	50,000,000	3.38	3.46	8/26/22	8/26/24	140,625	3,541	=	144,166
Federal Agencies	3130ATVD6	Federal Home Loan Banks	50,000,000	4.88	4.81	11/10/22	9/13/24	203,125	(2,856)	=	200,269
Federal Agencies	3133EM5X6	Federal Farm Credit Banks Funding Corpora	25,000,000	0.43	0.46	9/23/21	9/23/24	8,958	714	-	9,673
Federal Agencies	3133EM5X6	Federal Farm Credit Banks Funding Corpora	50,000,000	0.43	0.46	9/23/21	9/23/24	17,917	1,428	-	19,345
Federal Agencies	3133EM5X6	Federal Farm Credit Banks Funding Corpora	50,000,000	0.43	0.46	9/23/21	9/23/24	17,917	1,428	-	19,345
Federal Agencies	3133ENP79	Federal Farm Credit Banks Funding Corpora	50,000,000	4.25	4.25	9/26/22	9/26/24	177,083	170	-	177,253
Federal Agencies	3130ATT31	Federal Home Loan Banks	50,000,000	4.50	4.65	11/1/22	10/3/24	187,500	6,160	=	193,660
Federal Agencies	3135GAFY2	Federal National Mortgage Association	25,000,000	5.32	5.32	4/3/23	10/3/24	110,833	, <u>-</u>	-	110,833
Federal Agencies	3135GAFY2	Federal National Mortgage Association	25,000,000	5.32	5.32	4/3/23	10/3/24	110,833	_	=	110,833
Federal Agencies	3135GAFY2	Federal National Mortgage Association	50,000,000	5.32	5.32	4/3/23	10/3/24	221,667	=	-	221,667
Federal Agencies	3133EPHD0	Federal Farm Credit Banks Funding Corpora	20,000,000	4.50	4.61	4/28/23	10/28/24	75,000	1,784	_	76,784
Federal Agencies	3133EPHD0	Federal Farm Credit Banks Funding Corpora	25,000,000	4.50	4.61	4/28/23	10/28/24	93,750	2,315	-	96,065
Federal Agencies	3133ENEJ5	Federal Farm Credit Banks Funding Corpora	10,000,000	0.88	0.91	11/18/21	11/18/24	7,292	325	-	7,617
Federal Agencies	3133ENEJ5	Federal Farm Credit Banks Funding Corpora	10,000,000	0.88	0.91	11/18/21	11/18/24	7,292	325	_	7,617
Federal Agencies	3133ENEJ5	Federal Farm Credit Banks Funding Corpora	50,000,000	0.88	0.91	11/18/21	11/18/24	36,458	1,626	_	38,085
Federal Agencies	3133ENZ94	Federal Farm Credit Banks Funding Corpora	25,000,000	4.50	4.56	11/18/22	11/18/24	93,750	1,124	_	94,874
Federal Agencies	3133ELCP7	Federal Farm Credit Banks Funding Corpora	25,000,000	1.63	1.66	12/3/19	12/3/24	33,854	679	_	34,533
Federal Agencies		Federal Farm Credit Banks Funding Corpora	50,000,000	0.92	0.95	12/9/21	12/9/24	38,333	1,047	_	39,380
. 545.4.7.90110100	3.002.100/		23,200,000	J.J_	0.00	,0,_1	, 0, _ +	30,000	1,011		00,000

							<u>Maturity</u>		Amort.	<u>Realized</u>	Earned Income
Type of Investment	CUSIP	Issuer Name	Par Value		YTM ¹	Settle Date		Earned Interest	<u>Expense</u>	Gain/(Loss)	/Net Earnings
Federal Agencies	3133ENGQ7	Federal Farm Credit Banks Funding Corpora	50,000,000	0.92	0.93	12/9/21	12/9/24	38,333	424	-	38,758
Federal Agencies	3133EN4N7	Federal Farm Credit Banks Funding Corpora	10,000,000	4.25	4.34	12/20/22	12/20/24	35,417	725	=	36,142
Federal Agencies	3133EN4N7	Federal Farm Credit Banks Funding Corpora	25,000,000	4.25	4.35	12/20/22	12/20/24	88,542	1,930	=	90,471
Federal Agencies	3133EN4N7	Federal Farm Credit Banks Funding Corpora	25,000,000	4.25	4.35	12/20/22	12/20/24	88,542	1,930	=	90,471
Federal Agencies	3135GAG39	Federal National Mortgage Association	25,000,000	5.38	5.38	3/30/23	12/30/24	111,979	=	=	111,979
Federal Agencies	3135GAG39	Federal National Mortgage Association	25,000,000	5.38	5.38	3/30/23	12/30/24	111,979	=	=	111,979
Federal Agencies	3135GAG39	Federal National Mortgage Association	25,000,000	5.38	5.38	3/30/23	12/30/24	111,979	=	=	111,979
Federal Agencies	3135GAG39	Federal National Mortgage Association	25,000,000	5.38	5.38	3/30/23	12/30/24	111,979		-	111,979
Federal Agencies	3133ENKS8	Federal Farm Credit Banks Funding Corpora	20,000,000	1.13	1.20	1/11/22	1/6/25	18,750	1,279	-	20,029
Federal Agencies	3133ENKS8	Federal Farm Credit Banks Funding Corpora	25,000,000	1.13	1.20	1/11/22	1/6/25	23,438	1,598	-	25,036
Federal Agencies	3133ENKS8	Federal Farm Credit Banks Funding Corpora	25,000,000	1.13	1.20	1/11/22	1/6/25	23,438	1,598	-	25,036
Federal Agencies	3135G0X24	Federal National Mortgage Association	39,060,000	1.63	0.53	4/21/21	1/7/25	52,894	(35,924)	-	16,969
Federal Agencies	3133ENZ37	Federal Farm Credit Banks Funding Corpora	10,000,000	4.88	4.88	11/10/22	1/10/25	40,625	23	-	40,648
Federal Agencies	3133ENZ37	Federal Farm Credit Banks Funding Corpora	20,000,000	4.88	4.88	11/10/22	1/10/25	81,250	47	-	81,297
Federal Agencies	3133ENZ37	Federal Farm Credit Banks Funding Corpora	20,000,000	4.88	4.88	11/10/22	1/10/25	81,250	16	-	81,266
Federal Agencies	3133EPAG0	Federal Farm Credit Banks Funding Corpora	10,000,000	4.25	4.53	2/10/23	2/10/25	35,417	2,239	-	37,656
Federal Agencies	3133EPAG0	Federal Farm Credit Banks Funding Corpora	29,875,000	4.25	4.53	2/10/23	2/10/25	105,807	6,740	-	112,547
Federal Agencies	3137EAEP0	Federal Home Loan Mortgage Corporation	5,000,000	1.50	1.52	2/14/20	2/12/25	6,250	65	-	6,315
Federal Agencies	3137EAEP0	Federal Home Loan Mortgage Corporation	5,000,000	1.50	1.52	2/14/20	2/12/25	6,250	65	-	6,315
Federal Agencies	3137EAEP0	Federal Home Loan Mortgage Corporation	5,000,000	1.50	1.52	2/14/20	2/12/25	6,250	65	-	6,315
Federal Agencies	3137EAEP0	Federal Home Loan Mortgage Corporation	15,000,000	1.50	1.52	2/14/20	2/12/25	18,750	196	=	18,946
Federal Agencies	3137EAEP0	Federal Home Loan Mortgage Corporation	50,000,000	1.50	1.52	2/14/20	2/12/25	62,500	654	-	63,154
Federal Agencies	3137EAEP0	Federal Home Loan Mortgage Corporation	53,532,000	1.50	0.55	4/21/21	2/12/25	66,915	(42,685)	=	24,230
Federal Agencies	3130AUVZ4	Federal Home Loan Banks	50,000,000	4.50	4.58	2/13/23	2/13/25	187,500	3,329	=	190,829
Federal Agencies	3130AV7L0	Federal Home Loan Banks	25,000,000	5.00	5.07	3/3/23	2/28/25	104,167	1,405	-	105,572
Federal Agencies	3130AV7L0	Federal Home Loan Banks	35,000,000	5.00	5.07	3/3/23	2/28/25	145,833	1,967	=	147,801
Federal Agencies	3133ELQY3	Federal Farm Credit Banks Funding Corpora	16,000,000	1.21	1.22	3/23/20	3/3/25	16,133	159	-	16,293
Federal Agencies	3133ELQY3	Federal Farm Credit Banks Funding Corpora	24,000,000	1.21	1.24	3/23/20	3/3/25	24,200	614	-	24,814
Federal Agencies	3133EMWT5	- 3 - 1	50,000,000	0.60	0.61	4/21/21	4/21/25	25,000	562	-	25,562
Federal Agencies	3135G03U5	Federal National Mortgage Association	37,938,000	0.63	1.08	12/8/21	4/22/25	19,759	14,359	=	34,119
Federal Agencies	3135G03U5	Federal National Mortgage Association	50,000,000	0.63	1.08	12/8/21	4/22/25	26,042	19,039	-	45,081
Federal Agencies	3135G03U5	Federal National Mortgage Association	50,000,000	0.63	0.57	7/12/21	4/22/25	26,042	(2,426)	-	23,616
Federal Agencies	3133ENXE5	Federal Farm Credit Banks Funding Corpora	6,000,000	2.85	2.90	5/23/22	5/23/25	14,250	238	-	14,488
Federal Agencies	3133ENXE5	Federal Farm Credit Banks Funding Corpora	20,000,000	2.85	2.90	5/23/22	5/23/25	47,500	792	-	48,292
Federal Agencies	3130ASG86	Federal Home Loan Banks	11,940,000	3.38	3.19	8/4/22	6/13/25	33,581	(1,787)	-	31,794
Federal Agencies	3130ASG86	Federal Home Loan Banks	12,700,000	3.38	3.07	8/3/22	6/13/25	35,719	(3,146)	-	32,573
Federal Agencies	3130ATST5	Federal Home Loan Banks	3,000,000	4.38	4.17	5/10/23	6/13/25	7,656	(353)	-	7,303
Federal Agencies	3130ATST5	Federal Home Loan Banks	9,915,000	4.38	4.06	5/8/23	6/13/25	27,714	(1,905)	-	25,809
Federal Agencies	3130ATST5	Federal Home Loan Banks	10,000,000	4.38	4.19	5/11/23	6/13/25	24,306	(990)	-	23,316
Federal Agencies	3130ATST5	Federal Home Loan Banks	10,000,000	4.38	4.05	5/8/23	6/13/25	27,951	(2,034)	-	25,917
Federal Agencies	3130ATST5	Federal Home Loan Banks	24,000,000	4.38	4.20	5/17/23	6/13/25	40,833	(1,572)	-	39,261
Federal Agencies	3130ATST5	Federal Home Loan Banks	25,500,000	4.38	4.13	5/9/23	6/13/25	68,177	(3,744)	-	64,433
Federal Agencies	3133EN4B3	Federal Farm Credit Banks Funding Corpora	15,000,000	4.25	4.28	12/13/22	6/13/25	53,125	394	-	53,519
Federal Agencies	3133EN4B3	Federal Farm Credit Banks Funding Corpora	15,000,000	4.25	4.28	12/13/22	6/13/25	53,125	346	-	53,471
Federal Agencies	3133EN4B3	Federal Farm Credit Banks Funding Corpora	15,000,000	4.25	4.28	12/13/22	6/13/25	53,125	372	=	53,497
Federal Agencies	3133ENYQ7	Federal Farm Credit Banks Funding Corpora	50,000,000	2.95	2.97	6/13/22	6/13/25	122,917	693	=	123,610
Federal Agencies	3135G04Z3	Federal National Mortgage Association	4,655,000	0.50	1.11	12/8/21	6/17/25	1,940	2,369	-	4,309
Federal Agencies	3135G04Z3	Federal National Mortgage Association	10,000,000	0.50	1.11	12/8/21	6/17/25	4,167	5,068	-	9,235
Federal Agencies	3130AN4A5	Federal Home Loan Banks	17,680,000	0.70	0.62	7/12/21	6/30/25	10,313	(1,169)	-	9,145
Federal Agencies	3133EPKA2	Federal Farm Credit Banks Funding Corpora	25,000,000	4.00	4.04	5/18/23	8/18/25	36,111	306	-	36,417
Federal Agencies	3133EPKA2	Federal Farm Credit Banks Funding Corpora	26,500,000	4.00	4.03	5/18/23	8/18/25	38,278	275	-	38,553
Federal Agencies	3133EPKA2	Federal Farm Credit Banks Funding Corpora	30,000,000	4.00	4.03	5/18/23	8/18/25	43,333	311	-	43,645
Federal Agencies	3135G05X7	Federal National Mortgage Association	25,000,000	0.38	0.66	3/4/21	8/25/25	7,813	5,987	-	13,799
Federal Agencies	3135G05X7	Federal National Mortgage Association	72,500,000	0.38	0.57	2/25/21	8/25/25	22,656	12,045	-	34,701

15

							Maturity		Amort.	Realized	Earned Income
Type of Investment	CUSIP	Issuer Name	Par Value	Coupon	YTM ¹	Settle Date		Earned Interest	Expense	Gain/(Loss)	/Net Earnings
Federal Agencies	3130A8ZQ9	Federal Home Loan Banks	10,295,000	1.75	1.03	11/2/21	9/12/25	15,014	(6,163)	<u>Ouri/(E033)</u>	8,850
Federal Agencies	3137EAEX3	Federal Home Loan Mortgage Corporation	22,600,000	0.38	0.67	3/4/21	9/23/25	7,063	5,676	_	12,738
Federal Agencies	3133EPDL6	Federal Farm Credit Banks Funding Corpora	50,000,000	4.85	4.85	3/15/23	10/1/25	202,083	-	_	202,083
Federal Agencies	3133ENEG1	Federal Farm Credit Banks Funding Corpora	39,675,000	1.05	1.08	11/17/21	11/17/25	34,716	1,120	_	35,835
Federal Agencies	3133ENEG1	Federal Farm Credit Banks Funding Corpora	55,000,000	1.05	1.09	11/17/21	11/17/25	48,125	1,634	_	49,759
Federal Agencies	3133ENHM5	Federal Farm Credit Banks Funding Corpora	45,000,000	1.17	1.20	12/16/21	12/16/25	43,875	974	_	44,849
Federal Agencies	3133ENHM5	Federal Farm Credit Banks Funding Corpora	50,000,000	1.17	1.20	12/16/21	12/16/25	48,750	1,082	_	49,832
Federal Agencies	3133EN5E6	Federal Farm Credit Banks Funding Corpora	15,000,000	4.00	4.11	12/29/22	12/29/25	50,000	1,281	_	51,281
Federal Agencies	3133EN5E6	Federal Farm Credit Banks Funding Corpora	20,000,000	4.00	4.11	12/29/22	12/29/25	66,667	1,708	_	68,375
Federal Agencies	3133EN5E6	Federal Farm Credit Banks Funding Corpora	25,000,000	4.00	4.11	12/29/22	12/29/25	83,333	2,157	_	85,490
Federal Agencies	3133EN6A3	Federal Farm Credit Banks Funding Corpora	20,000,000	4.00	4.03	1/13/23	1/13/26	66,667	498	_	67,164
Federal Agencies	3133EN6A3	Federal Farm Credit Banks Funding Corpora	30,000,000	4.00	4.03	1/13/23	1/13/26	100,000	645	_	100,645
Federal Agencies	3130AUTC8	Federal Home Loan Banks	21,100,000	4.01	4.21	2/9/23	2/6/26	70,509	3,250	_	73,759
Federal Agencies	3133EPJX4	Federal Farm Credit Banks Funding Corpora	25,000,000	3.63	3.74	5/17/23	2/17/26	35,243	1,065	_	36,308
Federal Agencies	3133EPJX4	Federal Farm Credit Banks Funding Corpora	30,000,000	3.63	3.75	5/17/23	2/17/26	42,292	1,408	_	43,699
Federal Agencies	3133EPBJ3	Federal Farm Credit Banks Funding Corpora	25,000,000	4.38	4.44	2/23/23	2/23/26	91,146	1,315	_	92,461
Federal Agencies	3133EPBJ3	Federal Farm Credit Banks Funding Corpora	28,000,000	4.38	4.43	2/23/23	2/23/26	102,083	1,299	_	103,382
Federal Agencies	3133EPBJ3	Federal Farm Credit Banks Funding Corpora	50,000,000	4.38	4.43	2/23/23	2/23/26	182,292	2,319	_	184,611
Federal Agencies	3133ENJ35	Federal Farm Credit Banks Funding Corpora	35,000,000	3.32	3.36	8/25/22	2/25/26	96,833	1,026	_	97,859
Federal Agencies	3133EMZ21	Federal Farm Credit Banks Funding Corpora	15,500,000	0.69	0.75	8/9/21	4/6/26	8,913	763	_	9,675
Federal Agencies	3133ENUD0	Federal Farm Credit Banks Funding Corpora	20,000,000	2.64	2.69	4/8/22	4/8/26	44,000	823	_	44,823
Federal Agencies	3133ENUD0	Federal Farm Credit Banks Funding Corpora	30,000,000	2.64	2.69	4/8/22	4/8/26	66,000	1,235	_	67,235
Federal Agencies	3130AVWS7	Federal Home Loan Banks	17,045,000	3.75	3.86	5/10/23	6/12/26	37,286	1,043	_	38,329
Federal Agencies	3130AVWS7	Federal Home Loan Banks	20,000,000	3.75	3.85	5/17/23	6/12/26	29,167	813	_	29,980
Federal Agencies	3130ANNM8	Federal Home Loan Banks	25,000,000	1.05	1.05	8/19/21	7/13/26	21,875	-	_	21,875
Federal Agencies	3130ANNM8	Federal Home Loan Banks	25,000,000	1.05	1.05	8/19/21	7/13/26	21,875	_	_	21,875
Federal Agencies	3130ANNM8	Federal Home Loan Banks	25,000,000	1.05	1.05	8/19/21	7/13/26	21,875	_	_	21,875
Federal Agencies	3130ANNM8	Federal Home Loan Banks	25,000,000	1.05	1.05	8/19/21	7/13/26	21,875			21,875
Federal Agencies	3130ANMP2	Federal Home Loan Banks	25,000,000	1.07	1.07	8/20/21	7/27/26	22,292		_	22,292
Federal Agencies	3130ANMP2	Federal Home Loan Banks	25,000,000	1.07	1.07	8/20/21	7/27/26	22,292	_	_	22,292
Federal Agencies	3130ANMP2	Federal Home Loan Banks	25,000,000	1.07	1.07	8/20/21	7/27/26	22,292	_	_	22,292
Federal Agencies	3130ANMP2	Federal Home Loan Banks	25,000,000	1.07	1.07	8/20/21	7/27/26	22,292			22,292
Federal Agencies	3130ANTG5	Federal Home Loan Banks	25,000,000	1.05	1.05	9/13/21	8/10/26	21,875	_	_	21,875
Federal Agencies	3130ANTG5	Federal Home Loan Banks	25,000,000	1.05	1.05	9/13/21	8/10/26	21,875		_	21,875
Federal Agencies	3130ANTG5	Federal Home Loan Banks	25,000,000	1.05	1.05	9/13/21	8/10/26	21,875	_	_	21,875
Federal Agencies	3130ANTG5	Federal Home Loan Banks	25,000,000	1.05	1.05	9/13/21	8/10/26	21,875	_	=	21,875
Federal Agencies	3130AP6T7	Federal Home Loan Banks	25,000,000	1.03	1.03	10/1/21	9/3/26	22,396	-	-	22,396
Federal Agencies	3130AP6T7	Federal Home Loan Banks	25,000,000	1.08	1.07	10/1/21	9/3/26	22,396	_	_	22,396
Federal Agencies	3130AP6T7	Federal Home Loan Banks	25,000,000	1.08	1.07	10/1/21	9/3/26	22,396	-	_	22,396
Federal Agencies	3130AP6T7	Federal Home Loan Banks	25,000,000	1.08	1.07	10/1/21	9/3/26	22,396	-	_	22,396
Federal Agencies	3130APPR0	Federal Home Loan Banks	25,000,000	1.43	1.43	11/18/21	10/19/26	29,792	-	_	29,792
Federal Agencies	3130APPR0	Federal Home Loan Banks	25,000,000	1.43	1.43	11/18/21	10/19/26	29,792	-	_	29,792
Federal Agencies	3130APPR0	Federal Home Loan Banks	25,000,000	1.43	1.43	11/18/21	10/19/26	29,792	-	-	29,792
- U	3130APPR0	Federal Home Loan Banks	25,000,000	1.43	1.43	11/18/21	10/19/26	29,792	-	-	29,792 29,792
Federal Agencies				5.29					-	-	
Federal Agencies	3134GYRY0	Federal Home Loan Mortgage Corporation	25,000,000		5.29	5/9/23	11/2/26	80,819	-	-	80,819
Federal Agencies	3134GYRY0	Federal Home Loan Mortgage Corporation	25,000,000	5.29	5.29	5/9/23	11/2/26	80,819	-	-	80,819
Federal Agencies	3134GYRY0	Federal Home Loan Mortgage Corporation	25,000,000	5.29	5.29	5/9/23	11/2/26	80,819	-	-	80,819
Federal Agencies	3134GYRY0	Federal Home Loan Mortgage Corporation	25,000,000	5.29	5.29	5/9/23	11/2/26	80,819	-	-	80,819
Federal Agencies	3130AQ7L1	Federal Home Loan Banks	25,000,000	1.61	1.61	12/16/21	11/16/26	33,438	=	=	33,438
Federal Agencies	3130AQ7L1	Federal Home Loan Banks	25,000,000	1.61	1.61	12/16/21	11/16/26	33,438	=	-	33,438
Federal Agencies	3130AQ7L1	Federal Home Loan Banks	25,000,000	1.61	1.61	12/16/21	11/16/26	33,438	=	-	33,438
Federal Agencies	3130AQ7L1	Federal Home Loan Banks	25,000,000	1.61	1.61	12/16/21	11/16/26	33,438	-	-	33,438
Federal Agencies	3130AQJ95	Federal Home Loan Banks	25,000,000	1.65	1.65	1/14/22	12/14/26	34,271	-	-	34,271
Federal Agencies	3130AQJ95	Federal Home Loan Banks	25,000,000	1.65	1.65	1/14/22	12/14/26	34,271	=	-	34,271

								Maturity		Amort.	Realized	Earned Income
Type of Investment	CUSIP	Issuer Name		Par Value	Coupon	YTM ¹	Settle Date	Date	Earned Interest	Expense	Gain/(Loss)	/Net Earnings
Federal Agencies	3130AQJ95	Federal Home Loan Banks	-	25,000,000	1.65	1.65	1/14/22	12/14/26	34,271	LAPERISE	Gaili/(LUSS)	34,271
Federal Agencies	3130AQJ95	Federal Home Loan Banks		25,000,000	1.65	1.65	1/14/22	12/14/26	34,271	_	_	34,271
Federal Agencies	3130ARB59	Federal Home Loan Banks		25,000,000	2.35	2.35	3/22/22	3/8/27	48.958			48,958
Federal Agencies	3130ARB59	Federal Home Loan Banks		25,000,000	2.35	2.35	3/22/22	3/8/27	48,958			48,958
Federal Agencies	3130ARB59	Federal Home Loan Banks		25,000,000	2.35	2.35	3/22/22	3/8/27	48,958	_	_	48,958
Federal Agencies	3130ARB59	Federal Home Loan Banks		25,000,000	2.35	2.35	3/22/22	3/8/27	48,958	_	_	48,958
Federal Agencies	3133ENRD4	Federal Farm Credit Banks Funding Corpora		18,573,000	1.68	2.18	3/16/22	3/10/27	68.002	19.434	_	87,436
Federal Agencies	3133ENTS9	Federal Farm Credit Banks Funding Corpora		22,500,000	2.60	2.70	4/6/22	4/5/27	48,750	1,829	_	50,579
Federal Agencies	3133ENTS9	Federal Farm Credit Banks Funding Corpora		24,500,000	2.60	2.71	4/6/22	4/5/27	53,083	2,089	_	55,172
Federal Agencies	3133ENTS9	Federal Farm Credit Banks Funding Corpora		25,000,000	2.60	2.77	4/6/22	4/5/27	54,167	3,329	_	57,496
Federal Agencies	3133EN2L3	Federal Farm Credit Banks Funding Corpora		4.650.000	4.13	4.14	11/17/22	5/17/27	15.984	61	_	16,045
Federal Agencies	3133EN2L3	Federal Farm Credit Banks Funding Corpora		5,000,000	4.13	4.14	11/17/22	5/17/27	17,188	65	_	17,253
Federal Agencies	3133EN2L3	Federal Farm Credit Banks Funding Corpora		21,000,000	4.13	4.14	11/17/22	5/17/27	72,188	245	_	72,433
Federal Agencies	3133EN2L3	Federal Farm Credit Banks Funding Corpora		25,000,000	4.13	4.14	11/17/22	5/17/27	85,938	326	_	86,263
Federal Agencies	3130ASGU7	Federal Home Loan Banks		10,000,000	3.50	3.19	7/19/22	6/11/27	29,167	(2,453)	_	26,713
Federal Agencies	3130ASGU7	Federal Home Loan Banks		12,375,000	3.50	3.18	7/19/22	6/11/27	36,094	(3,083)	_	33,011
Federal Agencies	3130ASGU7	Federal Home Loan Banks		21,725,000	3.50	3.20	7/20/22	6/11/27	63,365	(5,058)	_	58,307
Federal Agencies	3133ENZK9	Federal Farm Credit Banks Funding Corpora		27,865,000	3.24	3.06	7/7/22	6/28/27	75,236	(3,993)	_	71,242
Federal Agencies	3133EPBM6	Federal Farm Credit Banks Funding Corpora		10,000,000	4.13	4.19	2/23/23	8/23/27	34,375	491	_	34,866
Subtotals	0.002. 20			16,902,000			2,20,20	5/26/21	\$ 11,176,033		\$ -	
			+ .,	0,000,000					¥ 11,110,000	+ 1,022,001	*	10,000,000
Public Time Deposits	PPFTL68P0	Bank of San Francisco	\$ 1	10,000,000	4.69	4.69	12/5/22	6/5/23	\$ 40,386	\$ -	\$ -	\$ 40,386
Public Time Deposits	PPG03UL74	Bridge Bank		10,000,000	4.72	4.72	12/19/22	6/19/23	40,088	· -	· _	40,088
Public Time Deposits	PPFTLUBP3	Bank of San Francisco	1	10,000,000	4.85	4.85	1/11/23	7/10/23	41,764	-	-	41,764
Subtotals			\$ 3	30,000,000					\$ 122,238	\$ -	\$ -	\$ 122,238
Negotiable CDs	65602Y3E8		\$	-	5.20	5.20	11/9/22	5/8/23		\$ -	\$ -	
Negotiable CDs	78012U6W0	Royal Bank of Canada New York Branch		50,000,000	3.71	3.71	6/21/22	6/15/23	159,736	=	-	159,736
Negotiable CDs	78012U7H2	Royal Bank of Canada New York Branch		50,000,000	3.68	3.68	6/28/22	6/15/23	158,444	=	-	158,444
Negotiable CDs	89115B3A6	Toronto-Dominion Bank - New York Branch		50,000,000	3.60	3.60	7/5/22	6/15/23	155,000	-	-	155,000
Negotiable CDs	89115B3A6	Toronto-Dominion Bank - New York Branch		50,000,000	3.60	3.60	7/5/22	6/15/23	155,000	-	-	155,000
Negotiable CDs	06367CX51	Bank of Montreal - Chicago Branch		50,000,000	3.92	3.92	7/21/22	6/30/23	168,778	-	-	168,778
Negotiable CDs	89115BAW0	Toronto-Dominion Bank - New York Branch		50,000,000	3.90	3.90	7/19/22	6/30/23	167,917	-	-	167,917
Negotiable CDs	06367CWT0	Bank of Montreal - Chicago Branch		50,000,000	3.75	3.75	7/12/22	7/3/23	161,458	-	-	161,458
Negotiable CDs	06367CXA0	Bank of Montreal - Chicago Branch		50,000,000	3.84	3.84	7/27/22	7/3/23	165,333	-	-	165,333
Negotiable CDs	06367D2M6	Bank of Montreal - Chicago Branch		50,000,000	5.30	5.30	12/5/22	7/3/23	228,194	-	-	228,194
Negotiable CDs	06417MB87	Bank of Nova Scotia - Houston Branch		50,000,000	3.73	3.73	8/1/22	7/3/23	160,597	-	-	160,597
Negotiable CDs	78015J3N5	Royal Bank of Canada New York Branch		50,000,000	3.73	3.73	7/12/22	7/3/23	160,597	-	-	160,597
Negotiable CDs	78015JAJ6	Royal Bank of Canada New York Branch		50,000,000	4.02	4.02	8/8/22	7/3/23	173,083	-	-	173,083
Negotiable CDs	65602Y7E4	Norinchukin Bank - New York Branch		50,000,000	5.05	5.05	2/8/23	8/16/23	217,431	-	-	217,431
Negotiable CDs	06367CXR3	Bank of Montreal - Chicago Branch		50,000,000	4.23	4.23	9/1/22	8/28/23	182,125	-	-	182,125
Negotiable CDs	78015JFJ1	Royal Bank of Canada New York Branch		50,000,000	4.75	4.75	9/20/22	9/20/23	204,514	-	-	204,514
Negotiable CDs	06367CY27	Bank of Montreal - Chicago Branch		50,000,000	4.80	4.80	10/3/22	9/22/23	206,667	-	-	206,667
Negotiable CDs	78015JHJ9	Royal Bank of Canada New York Branch		50,000,000	4.81	4.81	9/30/22	9/22/23	207,097	-	-	207,097
Negotiable CDs	06367CXX0	Bank of Montreal - Chicago Branch		50,000,000	4.82	4.82	9/28/22	9/25/23	207,528	-	-	207,528
Negotiable CDs	78015JH67	Royal Bank of Canada New York Branch		50,000,000	4.76	4.76	9/28/22	9/25/23	204,944	-	-	204,944
Negotiable CDs	06367CYA9	Bank of Montreal - Chicago Branch		50,000,000	4.97	4.97	10/6/22	10/6/23	213,986	=	-	213,986
Negotiable CDs	78015JMJ3	Royal Bank of Canada New York Branch		50,000,000	5.46	5.46	11/16/22	10/23/23	235,083	=	-	235,083
Negotiable CDs	89115BC73	Toronto-Dominion Bank - New York Branch		50,000,000	5.57	5.57	11/2/22	10/23/23	239,819	=	-	239,819
Negotiable CDs	06367D4E2	Bank of Montreal - Chicago Branch		50,000,000	5.42	5.42	3/1/23	10/24/23	233,361	-	-	233,361
Negotiable CDs	06367D4E2	Bank of Montreal - Chicago Branch		50,000,000	5.42	5.42	3/1/23	10/24/23	233,361	-	-	233,361
Negotiable CDs	13606KRZ1	Canadian Imperial Bank of Commerce (New		50,000,000	5.32	5.32	1/10/23	11/6/23	229,056	-	-	229,056
Negotiable CDs	89115BJX9	Toronto-Dominion Bank - New York Branch		50,000,000	5.51	5.51	12/2/22	11/20/23	237,236	-	-	237,236
Negotiable CDs	06417MN84	Bank of Nova Scotia - Houston Branch	ŧ	50,000,000	5.50	5.50	12/5/22	11/21/23	236,806	=	-	236,806

							Maturity			Amort.	Realized	Fa	rned Income
Type of Investment	CUSIP	Issuer Name	Par Value	Coupon	YTM ¹	Settle Date		Earned Interest		Expense	Gain/(Loss)		Net Earnings
Negotiable CDs	78015JPE1	Royal Bank of Canada New York Branch	50,000,000	5.37	5.37	12/19/22	12/18/23	231,208		<u> </u>	<u> </u>		231,208
Negotiable CDs	78015JRE9	Royal Bank of Canada New York Branch	50,000,000	5.43	5.43	1/5/23	12/29/23	233,792		_	_		233,792
Negotiable CDs	78015JRE9	Royal Bank of Canada New York Branch	50,000,000	5.43	5.43	1/5/23	12/29/23	233,792		_	_		233.792
Negotiable CDs	89115BPB0	Toronto-Dominion Bank - New York Branch	50,000,000	5.43	5.43	1/5/23	1/3/24	233,792		_	_		233,792
Negotiable CDs	89115BPF1	Toronto-Dominion Bank - New York Branch	50,000,000	5.43	5.43	1/5/23	1/5/24	233,792		_	-		233,792
Negotiable CDs	06367D3V5	Bank of Montreal - Chicago Branch	20.000.000	5.24	5.24	1/13/23	1/12/24	90.244		_	_		90.244
Negotiable CDs	06367D3V5	Bank of Montreal - Chicago Branch	50,000,000	5.24	5.24	1/13/23	1/12/24	225,611		_	-		225,611
Negotiable CDs	89115BQB9	Toronto-Dominion Bank - New York Branch	50,000,000	5.24	5.24	1/17/23	1/17/24	225,611		-	_		225,611
Negotiable CDs	89115BST8	Toronto-Dominion Bank - New York Branch	50,000,000	5.21	5.21	1/30/23	1/29/24	224,319		-	_		224,319
Negotiable CDs	89115BST8	Toronto-Dominion Bank - New York Branch	50,000,000	5.21	5.21	1/30/23	1/29/24	224,319		-	_		224,319
Negotiable CDs	89115BY79	Toronto-Dominion Bank - New York Branch	50,000,000	5.75	5.75	3/8/23	1/29/24	247,569		_	-		247,569
Negotiable CDs	06417MT47	Bank of Nova Scotia - Houston Branch	50,000,000	5.43	5.43	2/10/23	2/9/24	233,792		-	_		233,792
Negotiable CDs	89115BWK2	Toronto-Dominion Bank - New York Branch	50,000,000	5.58	5.58	3/1/23	2/22/24	240,250		-	_		240,250
Negotiable CDs	89115BXF2	Toronto-Dominion Bank - New York Branch	50,000,000	5.60	5.60	3/6/23	3/6/24	241,111		_	-		241,111
Subtotals			2,020,000,000				,	\$ 8,472,911	\$	-	\$ -	\$	8,472,911
Commercial Paper	62479MTG8	MUFG Bank - New York Branch \$	50,000,000	0.00	5.15	12/19/22	6/16/23	¢	\$	216,139	¢	\$	216,139
Commercial Paper Commercial Paper	62479MTW3	·	50,000,000	0.00	5.15 5.16	12/19/22	6/30/23	φ -		216,139	φ -	Φ	216,139
Commercial Paper	62479MTW3		50,000,000	0.00	5.16	12/21/22	6/30/23	-		216,569	-		216,569
Commercial Paper	89233HTW4		50,000,000	0.00	5.10	11/8/22	6/30/23	-		221,736	-		221,736
Commercial Paper	89233HTW4		50,000,000	0.00	5.28	11/2/22	6/30/23	-		220,444	-		220,444
Commercial Paper	89233HTW4	Toyota Motor Credit Corporation	50,000,000	0.00	5.26 4.66	10/3/22	6/30/23	-		195.042	-		195.042
Commercial Paper	62479MU35	MUFG Bank - New York Branch	50,000,000	0.00	5.23	12/5/22	7/3/23	-		219,153	-		219,153
Commercial Paper	62479MV26	MUFG Bank - New York Branch	50,000,000	0.00	5.23 5.10	2/7/23	8/2/23	-		213,133	_		213,986
Commercial Paper	62479MV75	MUFG Bank - New York Branch	50,000,000	0.00	5.10	2/7/23	8/7/23	-		213,986	-		213,986
Commercial Paper	89233HVB7	Toyota Motor Credit Corporation	50,000,000	0.00	5.10	2/1/23 2/13/23	8/11/23	-		215,966	-		215,966
Commercial Paper	62479MVE0	MUFG Bank - New York Branch	, ,	0.00	5.15	1/30/23	8/14/23	-		211,833	-		211,833
Commercial Paper	62479MVU4	MUFG Bank - New York Branch	50,000,000 50,000,000	0.00	5.12	1/30/23	8/28/23	-		214,417	-		214,417
Commercial Paper	89233HVW1		50,000,000	0.00	5.12	2/10/23	8/30/23	-		215,708	-		215.708
Subtotals	09233117771	1 Oyota Motor Credit Corporation	650,000,000	0.00	5.15	2/10/23		<u>-</u>		,790,861	\$ -	\$	2,790,861
		•	,,					•		,,	· •	<u> </u>	
Money Market Funds	262006208	Dreyfus Government Cash Management Fu \$	789,712,370	4.99	4.99	5/31/23	6/1/23	\$ 3,052,669	\$	-	\$ -	\$	3,052,669
Money Market Funds	608919718	Money Market Obligations Trust - Federated	21,795,831	4.95	4.96	5/31/23	6/1/23	393,428		-	-		393,428
Money Market Funds	09248U718	BlackRock Liquidity Funds - T-Fund	10,467,193	4.99	5.01	5/31/23	6/1/23	118,581		-	-		118,581
Money Market Funds	31607A703	Fidelity Colchester Street Trust - Governme	831,386,176	5.02	5.02	5/31/23	6/1/23	3,365,983		-	-		3,365,983
Money Market Funds	61747C319	Morgan Stanley Institutional Liquidity Funds	830,164,272	4.99	5.00	5/31/23	6/1/23	3,270,041		-	-		3,270,041
Money Market Funds	85749T517	State Street Institutional U.S. Government N	176,036,348	4.97	4.99	5/31/23	6/1/23	1,526,849		-	-		1,526,849
Subtotals		\$	2,659,562,189					\$ 11,727,550	\$	-	\$ -	\$	11,727,550
Supranationals	4581X0CC0	Inter-American Development Bank \$	25,756,000	3.00	0.66	12/15/21	10/4/23	\$ 64,390	\$	(50,964)	\$ -	\$	13,426
Supranationals	45906M3B5	International Bank for Reconstruction and D	100,000,000	1.98	1.98	3/23/22	6/14/24	165,000	Ψ	-	-	Ψ	165.000
Supranationals	4581X0EE4	Inter-American Development Bank	30,000,000	3.25	3.26	7/1/22	7/1/24	81,250		127	_		81,377
Supranationals	4581X0EE4	Inter-American Development Bank	50,000,000	3.25	3.26	7/1/22	7/1/24	135,417		212	-		135,629
Supranationals	459056HV2	International Bank for Reconstruction and D	50,000,000	1.50	0.79	11/2/21	8/28/24	62,500		(29,623)	-		32,877
Supranationals	4581X0DZ8	Inter-American Development Bank	50,000,000	0.50	0.78	11/4/21	9/23/24	20,833		11,897	-		32,730
Supranationals	45950VQG4	International Finance Corporation	10,000,000	0.44	0.72	10/22/21	9/23/24	3,667		2,362	-		6,029
Supranationals	4581X0CM8	Inter-American Development Bank	100,000,000	2.13	0.58	4/26/21	1/15/25	177,083	((129,379)	-		47,704
Supranationals	459058JB0 4581X0DN5	International Bank for Reconstruction and D Inter-American Development Bank	40,000,000 28.900.000	0.63 0.63	0.57 0.99	7/23/21 11/1/21	4/22/25 7/15/25	20,867 15.052		(1,947) 8,734	-		18,919 23.786
Supranationals Supranationals	45950VRU2	Inter-American Development Bank International Finance Corporation	50,000,000	4.02	4.02	1/26/23	1/15/25	167,625		0,134	-		23,786 167,625
Supranationals	45950VRU2 45950VRU2	International Finance Corporation	50,000,000	4.02	4.02	1/26/23	1/26/26	167,625		-	-		167,625
Supranationals	45818WDG8		19,500,000	0.82	0.75	8/25/21	2/27/26	13,325		(1,071)	-		12,254
Subtotals	130.0200	\$	604,156,000	0.02	<u> </u>	3,23,21	2,2.,20	\$ 1,094,634	\$ (\$ -	\$	904,981
Grand Totals			17,185,620,189					\$ 35,525,649	\$ 7,	,430,786	\$ -	\$	42,956,435

Investment Transactions

For month	ended May	v 31. 2023
-----------	-----------	------------

For month ended		023									
<u>Transaction</u>	<u>Settle</u>	<u>Maturity</u>		<u>Issuer Name</u> <u>CUSIP</u>			<u>Coupon</u>	YTM	<u>Price</u>	<u>Interest</u>	Transaction Amount
Purchase	5/1/23	6/1/23	Money Market Funds	BlackRock Liquidity Funds - T-Fund 09248U718	\$	446,402	4.99	4.72 \$		\$-	\$ (446,402)
Purchase	5/2/23	7/26/23	Federal Agencies	Federal Home Loan Banks 313384JQ3		25,000,000	0.00	5.03	98.83	-	(24,707,813)
Purchase	5/2/23	7/7/23	Federal Agencies	Federal Home Loan Banks 313384HV4		25,000,000	0.00	4.96	99.10	-	(24,775,417)
Purchase	5/2/23	7/21/23	Federal Agencies	Federal Home Loan Banks 313384JK6		40,000,000	0.00	5.01	98.90	-	(39,560,000)
Purchase	5/4/23	5/5/23	Federal Agencies	Federal Home Loan Banks 313384FE4		50,000,000	0.00	4.82	99.99	-	(49,993,125)
Purchase	5/4/23	5/5/23	Federal Agencies	Federal Home Loan Banks 313384FE4		50,000,000	0.00	4.82	99.99	-	(49,993,125)
Purchase	5/4/23	5/5/23	Federal Agencies	Federal Home Loan Banks 313384FE4		50,000,000	0.00	4.82	99.99	_	(49,993,125)
Purchase	5/4/23	5/5/23	Federal Agencies	Federal Home Loan Banks 313384FE4		50,000,000	0.00	4.82	99.99	_	(49,993,125)
Purchase	5/5/23	10/11/23	Federal Agencies	Federal Home Loan Banks 313384MV8		25,000,000	0.00	5.01	97.83	_	(24,456,750)
Purchase	5/5/23	10/11/23	Federal Agencies	Federal Home Loan Banks 313384MV8		25,000,000	0.00	5.01	97.83	_	(24,456,750)
Purchase	5/5/23	6/1/23	Money Market Funds	State Street Institutional U.S. Goverr 85749T517		45,000,000	4.97	4.91	1.00	_	(45,000,000)
Purchase	5/5/23	6/1/23	Money Market Funds	BlackRock Liquidity Funds - T-Fund 09248U718		133.000.000	4.99	4.93	1.00	_	(133,000,000)
Purchase	5/8/23	6/13/25	Federal Agencies	Federal Home Loan Banks 3130ATST5		10,000,000	4.38	3.99	100.65	232,118	(10,297,118)
Purchase	5/8/23	6/13/25	Federal Agencies	Federal Home Loan Banks 3130ATST5		9,915,000	4.38	3.99	100.61	230,145	(10,206,023)
Purchase	5/9/23	11/2/26	Federal Agencies	Federal Home Loan Mortgage Corpt 3134GYRY0		25,000,000	5.29	5.29	100.01	230,143	(25,000,000)
Purchase	5/9/23	11/2/26	Federal Agencies	Federal Home Loan Mortgage Corpt 3134GYRY0		25,000,000	5.29	5.29	100.00	_	(25,000,000)
Purchase	5/9/23	11/2/26	Federal Agencies	Federal Home Loan Mortgage Corpt 3134GYRY0		25,000,000	5.29	5.29	100.00	-	(25,000,000)
										-	
Purchase	5/9/23	11/2/26	Federal Agencies	Federal Home Loan Mortgage Corpt 3134GYRY0		25,000,000	5.29	5.29	100.00	-	(25,000,000)
Purchase	5/9/23	6/13/25	Federal Agencies	Federal Home Loan Banks 3130ATST5		25,500,000	4.38	4.09	100.49	595,000	(26,219,695)
Purchase	5/10/23	6/13/25	Federal Agencies	Federal Home Loan Banks 3130ATST5		3,000,000	4.38	4.06	100.41	70,365	(3,082,635)
Purchase	5/10/23	6/12/26	Federal Agencies	Federal Home Loan Banks 3130AVWS7		17,045,000	3.75	3.86	99.69	8,878	(17,000,356)
Purchase	5/10/23	6/1/23	Money Market Funds	Fidelity Colchester Street Trust - Go 31607A703		115,000,000	5.02	5.00	1.00	-	(115,000,000)
Purchase	5/11/23	6/13/25	Federal Agencies	Federal Home Loan Banks 3130ATST5		10,000,000	4.38	4.06	100.36	235,764	(10,271,764)
Purchase	5/15/23	6/1/23	Money Market Funds	Morgan Stanley Institutional Liquidity 61747C319		140,000,000	4.99	4.99	1.00	-	(140,000,000)
Purchase	5/16/23	6/1/23	Money Market Funds	Morgan Stanley Institutional Liquidity 61747C319		10,000,000	4.99	4.99	1.00	-	(10,000,000)
Purchase	5/17/23	2/17/26	Federal Agencies	Federal Farm Credit Banks Funding 3133EPJX4		30,000,000	3.63	3.74	99.69	-	(29,905,500)
Purchase	5/17/23	2/17/26	Federal Agencies	Federal Farm Credit Banks Funding 3133EPJX4		25,000,000	3.63	3.74	99.71	-	(24,928,500)
Purchase	5/17/23	6/13/25	Federal Agencies	Federal Home Loan Banks 3130ATST5		24,000,000	4.38	4.10	100.33	583,333	(24,662,773)
Purchase	5/17/23	6/12/26	Federal Agencies	Federal Home Loan Banks 3130AVWS7		20,000,000	3.75	3.86	99.70	25,000	(19,964,200)
Purchase	5/17/23	8/18/23	Federal Agencies	Federal Home Loan Banks 313384KP3		15,000,000	0.00	5.08	98.71	-	(14,805,863)
Purchase	5/18/23	8/18/25	Federal Agencies	Federal Farm Credit Banks Funding 3133EPKA2		30,000,000	4.00	4.03	99.94	-	(29,981,700)
Purchase	5/18/23	8/18/25	Federal Agencies	Federal Farm Credit Banks Funding 3133EPKA2		26,500,000	4.00	4.03	99.94	-	(26,483,835)
Purchase	5/18/23	8/18/25	Federal Agencies	Federal Farm Credit Banks Funding 3133EPKA2		25,000,000	4.00	4.00	99.93	-	(24,982,000)
Purchase	5/26/23	7/21/23	Federal Agencies	Federal Home Loan Banks 313384JK6		15,000,000	0.00	4.84	99.20	-	(14,879,833)
Purchase	5/26/23	9/13/23	Federal Agencies	Federal Home Loan Banks 313384LR8		25,000,000	0.00	5.20	98.41	-	(24,602,778)
Purchase	5/26/23	8/23/23	Federal Agencies	Federal Home Loan Banks 313384KU2		10,000,000	0.00	5.08	98.71	_	(9,871,444)
Purchase	5/26/23	6/1/23	Money Market Funds	State Street Institutional U.S. Goverr 85749T517		17,000,000	4.97	4.99	1.00	_	(17,000,000)
Purchase	5/30/23	6/1/23	Money Market Funds	Dreyfus Government Cash Manager 262006208		65,000,000	4.99	4.99	1.00	_	(65,000,000)
Purchase	5/31/23	6/1/23	Money Market Funds	Morgan Stanley Institutional Liquidity 61747C319		3,270,041	4.99	5.00	1.00	_	(3,270,041)
Purchase	5/31/23	6/1/23	Money Market Funds	Dreyfus Government Cash Manager 262006208		3,052,669	4.99	4.99	1.00	_	(3,052,669)
Purchase	5/31/23	6/1/23	Money Market Funds	Fidelity Colchester Street Trust - Go ¹ 31607A703		3,365,983	5.02	5.02	1.00	_	(3,365,983)
Purchase	5/31/23	6/1/23	Money Market Funds	Money Market Obligations Trust - F€ 608919718		393,428	4.95	4.96	1.00	_	(393,428)
Purchase	5/31/23	6/1/23	Money Market Funds	State Street Institutional U.S. Goverr 85749T517		1,526,849	4.97	4.99	1.00	_	(1,526,849)
Subtotals	0.020	0, 1,20	meney maner and		\$	1,298,015,372	1.20	2.47 \$		\$ 1.980.603	\$ (1,297,130,618)
					_ 	1,200,000				, ,,,,,,,,,,,,,,,,,,,,,,,,,,,,,,,,,,,,,	+ (1)=11,111,111,
Sale	5/1/23	6/1/23	Money Market Funds	State Street Institutional U.S. Goverr 85749T517	\$	(90,000,000)	4.97	4.71 \$	100.00	\$ -	\$ 90,000,000
Sale	5/2/23	6/1/23	Money Market Funds	Money Market Obligations Trust - F∈ 608919718		(63,000,000)	4.95	4.71	100.00	-	63,000,000
Sale	5/4/23	6/1/23	Money Market Funds	Money Market Obligations Trust - F∈ 608919718		(193,000,000)		4.72	100.00	_	193,000,000
Sale	5/8/23	6/1/23	Money Market Funds	BlackRock Liquidity Funds - T-Fund 09248U718		(104,000,000)	4.99	4.95	100.00	-	104,000,000
Sale	5/9/23	6/1/23	Money Market Funds	Morgan Stanley Institutional Liquidity 61747C319		(63,000,000)	4.99	4.91	100.00	_	63,000,000
Sale	5/9/23	6/1/23	Money Market Funds	BlackRock Liquidity Funds - T-Fund 09248U718		(45,000,000)	4.99	4.95	100.00	_	45,000,000
Sale	5/11/23	6/1/23	Money Market Funds	Money Market Obligations Trust - Fe 608919718		(32,000,000)	4.95	4.93	100.00	_	32,000,000
Sale	5/12/23	6/1/23	Money Market Funds	Money Market Obligations Trust - Fe 608919718		(17,000,000)	4.95	4.93	100.00	-	17,000,000
Sale	5/17/23	6/1/23	Money Market Funds	State Street Institutional U.S. Goverr 85749T517		(130,000,000)		4.95	100.00	-	130,000,000
Sale	5/18/23	6/1/23	Money Market Funds	Money Market Obligations Trust - Fe 608919718		(57,000,000)		4.93	100.00	-	57,000,000
Sale	5/22/23	6/1/23	Money Market Funds	State Street Institutional U.S. Goverr 85749T517		(65,000,000)		4.95	100.00		65,000,000
Guic	SILLILO	0,1,20	money wanter ands	5.6.0 5.105t institutional 6.5. Govern 607491017		(00,000,000)	7.57	4.50	.00.00	_	00,000,000

Investment Transactions

Pooled Fund

<u>Transaction</u>	Settle	Maturity	Type of Investment	Issuer Name CUSIP		Par Value	Coupon	YTM	Price		Interest	Tra	ansaction Amount
Sale	5/23/23	6/1/23	Money Market Funds	Money Market Obligations Trust - Fe 608919718		(8,000,000)	4.95	4.93	100.00		-		8,000,000
Sale	5/24/23	6/1/23	Money Market Funds	State Street Institutional U.S. Goverr 85749T517		(88,000,000)	4.97	4.98	100.00		-		88,000,000
Sale	5/25/23	6/1/23	Money Market Funds	State Street Institutional U.S. Goverr 85749T517		(25,000,000)	4.97	4.98	100.00		-		25,000,000
Sale	5/31/23	6/1/23	Money Market Funds	State Street Institutional U.S. Goverr 85749T517		(15,000,000)	4.97	4.99	100.00		-		15,000,000
Subtotals			•		\$	(995,000,000)	1.40	1.37 \$	28.24	\$	-	\$	995,000,000
N 4 = 4	F/F/00	E/E/00	F	Federal Home Loan Banks 313384FE4	\$	(000 000 000)	0.00	4.82 \$	400.00	\$		\$	200 000 000
Maturity	5/5/23	5/5/23	Federal Agencies		Ф	(200,000,000)	0.00			Ф	-	Ф	200,000,000
Maturity	5/8/23	5/8/23	Negotiable CDs	Norinchukin Bank - New York Branc 65602Y3E8		(50,000,000.00)	5.20	5.06	100.00		-		50,000,000.00
Maturity	5/10/23	5/10/23	Federal Agencies	Federal Farm Credit Banks Funding 3133EMYX4	ł	(112,500,000.00)	0.13	5.02	100.00		-		112,500,000.00
Maturity	5/22/23	5/22/23	Federal Agencies	Federal Home Loan Banks 313384FX2		(30,000,000.00)	-	1.63	100.00		-		30,000,000.00
Maturity	5/24/23	5/24/23	Federal Agencies	Federal Home Loan Banks 313384FZ7		(15,000,000.00)	-	4.82	100.00		-		15,000,000.00
Maturity	5/26/23	5/26/23	Federal	Federal 313384GB9		(29,000,000)	0.00	4.89	100.00	•		_	29,000,000
Subtotals					\$	(436,500,000)	0.00	2.53 \$	52.46	\$	-	\$	436,500,000
Interest	5/1/23	4/30/26	U.S. Treasuries	United States Department of The Tre 91282CBW)		0.75	3.87			_	\$	375.000
Interest	5/1/23	10/31/24	U.S. Treasuries	United States Department of The Tre 912828YM6			1.50	4.51			-	*	375,000
Interest	5/1/23	4/30/25	U.S. Treasuries	United States Department of The Tre 912828ZL7			0.38	4.17			_		93,750
Interest	5/1/23	10/31/25	U.S. Treasuries	United States Department of The Tre 91282CAT8			0.25	3.99			_		187,500
Interest	5/1/23	6/1/23	Money Market Funds	BlackRock Liquidity Funds - T-Fund 09248U718			4.99	4.72			_		446,402
Interest	5/8/23	5/8/23	Negotiable CDs	Norinchukin Bank - New York Branc 65602Y3E8			5.20	5.06			_		1.300.000
Interest	5/10/23	5/10/23	Federal Agencies	Federal Farm Credit Banks Funding 3133EMYX4	1		0.13	5.02			-		70,313
Interest	5/15/23	5/15/24	U.S. Treasuries	United States Department of The Tre 91282CCC3			0.25	4.77			_		62,500
Interest	5/15/23	5/15/25	U.S. Treasuries	United States Department of The Tre 912828XB1			2.13	4.02			-		531,250
Interest	5/15/23	11/15/24	U.S. Treasuries	United States Department of The Tre 912828G38			2.25	4.35			_		1,125,000
Interest	5/15/23	11/15/23	U.S. Treasuries	United States Department of The Tre 912828WE6			2.75	5.06			_		687,500
Interest	5/15/23	5/15/26	U.S. Treasuries	United States Department of The Tre 912828R36			1.63	3.70			_		812,500
Interest	5/16/23	11/16/26	Federal Agencies	Federal Home Loan Banks 3130AQ7L1			1.61	4.15			_		802,500
Interest	5/16/23	5/16/24	Federal Agencies	Federal Farm Credit Banks Funding 3133ENWP	1		2.63	4.71			_		1,246,875
Interest	5/17/23	5/17/27	Federal Agencies	Federal Farm Credit Banks Funding 3133EN2L3			4.13	3.81			-		1,147,781
Interest	5/17/23	11/17/25	Federal Agencies	Federal Farm Credit Banks Funding 3133ENEG			1.05	4.02			-		497,044
Interest	5/18/23	11/18/24	Federal Agencies	Federal Farm Credit Banks Funding 3133ENZ94			4.50	4.73			-		562,500
Interest	5/18/23	10/19/26	Federal Agencies	Federal Home Loan Banks 3130APPR0			1.43	4.32			-		715,000
Interest	5/18/23	11/18/24	Federal Agencies	Federal Farm Credit Banks Funding 3133ENEJ5			0.88	4.65			-		306,250
Interest	5/23/23	5/23/25	Federal Agencies	Federal Farm Credit Banks Funding 3133ENXE5			2.85	4.40			-		370,500
Interest	5/31/23	6/1/23	Money Market Funds	Morgan Stanley Institutional Liquidity 61747C319			4.99	5.00			_		3,270,041
Interest	5/31/23	11/30/26	U.S. Treasuries	United States Department of The Tre 91282CDK4			1.25	3.97			-		937,500
Interest	5/31/23	5/31/24	U.S. Treasuries	United States Department of The Tre 912828XT2			2.00	5.25			-		500.000
Interest	5/31/23	6/1/23	Money Market Funds	Dreyfus Government Cash Manager 262006208			4.99	4.99			-		3,052,669
Interest	5/31/23	6/1/23	Money Market Funds	Fidelity Colchester Street Trust - Go 31607A703			5.02	5.02			-		3,365,983
Interest	5/31/23	6/1/23	Money Market Funds	Money Market Obligations Trust - Fe 608919718			4.95	4.96			-		393,428
Interest	5/31/23	6/1/23	Money Market Funds	State Street Institutional U.S. Goverr 85749T517			4.97	4.99			-		1,526,849
Subtotals	-		<u> </u>		\$	=	0.71	0.83 \$	-	\$	-	\$	24,761,634

43 Purchases (15) Sales (6) Maturities / Calls 22 Change in number **Grand Totals**

Change in number of positions