Office of the Treasurer & Tax Collector City and County of San Francisco

Tajel Shah, Chief Assistant Treasurer Hubert R White, III CFA, CTP, Chief Investment Officer



losé Cisneros, Treasurer

Investment Report for the month of October 2022

November 15, 2022

The Honorable London N. Breed Mayor of San Francisco City Hall, Room 200 1 Dr. Carlton B. Goodlett Place San Francisco, CA 94102-4638 The Honorable Board of Supervisors City and County of San Franicsco City Hall, Room 244 1 Dr. Carlton B. Goodlett Place San Francisco, CA 94102-4638

Colleagues,

In accordance with the provisions of California State Government Code, Section 53646, we forward this report detailing the City's pooled fund portfolio as of October 31, 2022. These investments provide sufficient liquidity to meet expenditure requirements for the next six months and are in compliance with our statement of investment policy and California Code.

This correspondence and its attachments show the investment activity for the month of October 2022 for the portfolios under the Treasurer's management. All pricing and valuation data is obtained from Interactive Data Corporation.

CCSF Pooled Fund Investment Earnings Statistics *

		Current Month	P	rior Month
(in \$ million)	Fiscal YTD	October 2022	Fiscal YTD Septe	mber 2022
Average Daily Balance	\$ 13,816	\$ 13,424	\$ 13,948	13,664
Net Earnings	62.29	17.41	44.88	15.58
Earned Income Yield	1.34%	1.53%	1.28%	1.39%

CCSF Pooled Fund Statistics *

(in \$ million)	% of	Book	Market	Wtd. Avg.	Wtd. Avg.	
Investment Type	Portfolio	Value	Value	Coupon	YTM	WAM
U.S. Treasuries	30.38%	\$ 4,180.5	\$ 3,856.5	0.89%	0.82%	825
Federal Agencies	37.80%	5,092.7	4,799.1	1.32%	1.30%	724
Public Time Deposits	0.24%	30.0	30.0	2.53%	2.53%	75
Negotiable CDs	14.55%	1,860.0	1,846.9	2.89%	2.89%	174
Commercial Paper	2.35%	296.9	298.2	0.00%	3.32%	49
Money Market Funds	10.16%	1,289.6	1,289.6	3.44%	2.84%	1
Supranationals	4.53%	611.0	574.5	0.69%	1.18%	619
Totals	100.0%	\$ 13,360.6	\$ 12,694.7	1.62%	1.59%	579

In the remainder of this report, we provide additional information and analytics at the security-level and portfolio-level, as recommended by the California Debt and Investment Advisory Commission.

Respectfully,



José Cisneros Treasurer

cc: Treasury Oversight Committee: Aimee Brown, Kevin Kone, Brenda Kwee McNulty, Meghan Wallace

Ben Rosenfield - Controller, Office of the Controller

Mark de la Rosa - Director of Audits, Office of the Controller

Mayor's Office of Public Policy and Finance

San Francisco County Transportation Authority

San Francisco Public Library

San Francisco Health Service System

Portfolio Summary Pooled Fund

As of October 31, 2022

(in \$ million)		Book	Market	Market/Book	Current %	Max. Policy	
Security Type	Par Value	Value	Value	Price	Allocation	Allocation	Compliant?
U.S. Treasuries	\$ 4,175.0	\$ 4,180.5	\$ 3,856.5	92.25	30.38%	100%	Yes
Federal Agencies	5,090.6	5,092.7	4,799.1	94.24	37.80%	100%	Yes
State & Local Government							
Agency Obligations	-	-	-	-	0.00%	20%	Yes
Public Time Deposits	30.0	30.0	30.0	100.00	0.24%	100%	Yes
Negotiable CDs	1,860.0	1,860.0	1,846.9	99.29	14.55%	30%	Yes
Bankers Acceptances	-	-	-	-	0.00%	40%	Yes
Commercial Paper	300.0	296.9	298.2	100.43	2.35%	25%	Yes
Medium Term Notes	-	-	-	-	0.00%	30%	Yes
Repurchase Agreements	-	-	-	-	0.00%	10%	Yes
Reverse Repurchase/							
Securities Lending Agreements	-	-	-	-	0.00%	\$75mm	Yes
Money Market Funds - Government	1,289.6	1,289.6	1,289.6	100.00	10.16%	20%	Yes
LAIF	-	-	-	-	0.00%	\$50mm	Yes
Supranationals	604.2	611.0	574.5	94.03	4.53%	30%	Yes
TOTAL	\$ 13,349.3	\$ 13,360.6	\$ 12,694.7	95.02	100.00%	-	Yes

The City and County of San Francisco uses the following methodology to determine compliance: Compliance is pre-trade and calculated on a par value basis of the overall portfolio value. Cash balances are included in the City's compliance calculations.

Please note the information in this report does not include cash balances. Due to fluctuations in the market value of the securities held in the Pooled Fund and changes in the City's cash position, the allocation limits may be exceeded on a post-trade compliance basis. In these instances, no compliance violation has occurred, as the policy limits were not exceeded prior to trade execution.

The full Investment Policy can be found at https://sftreasurer.org/banking-investments/investments

Totals may not add due to rounding.

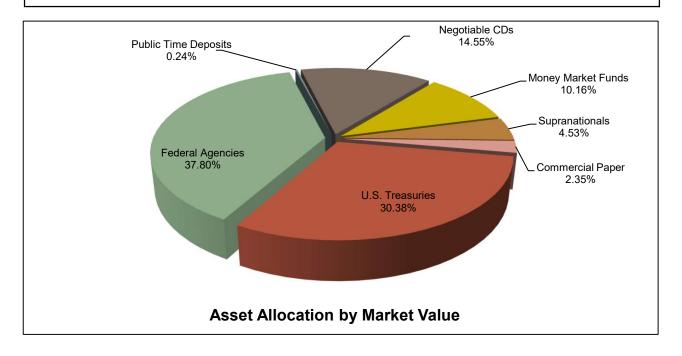
City and County of San Francisco

Pooled Fund Portfolio Statistics

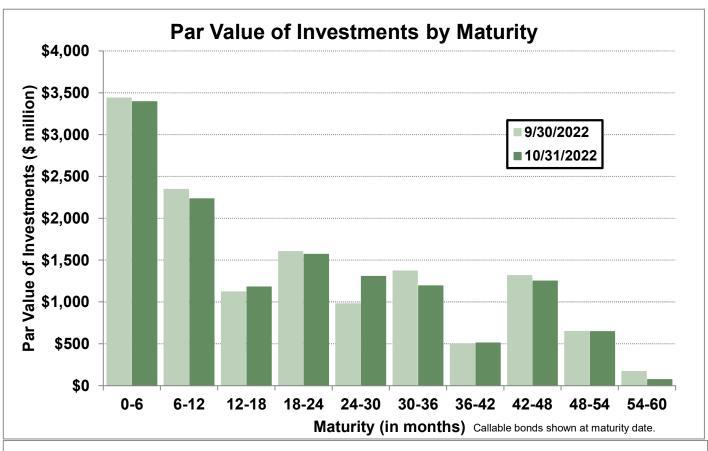
For the month ended October 31, 2022

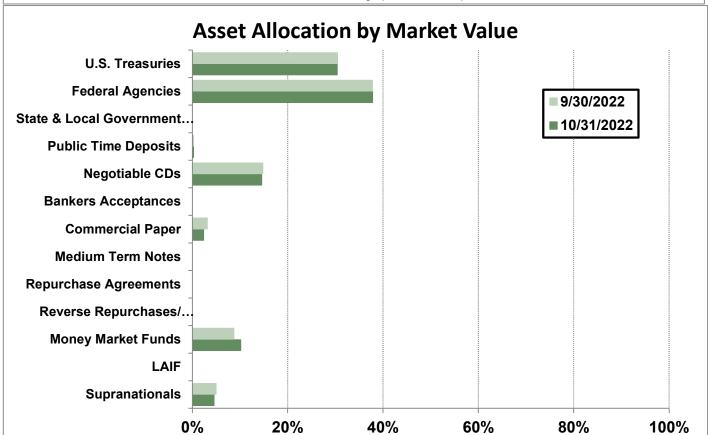
Average Daily Balance	\$13,424,457,826
Net Earnings	\$17,412,204
Earned Income Yield	1.53%
Weighted Average Maturity	579 days

Investment Type	(\$ million)	Par Value	Book Value	Market Value
U.S. Treasuries	\$	4,175.0	\$ 4,180.5	\$ 3,856.5
Federal Agencies		5,090.6	5,092.7	4,799.1
Public Time Deposits		30.0	30.0	30.0
Negotiable CDs		1,860.0	1,860.0	1,846.9
Commercial Paper		300.0	296.9	298.2
Money Market Funds		1,289.6	1,289.6	1,289.6
Supranationals		604.2	611.0	574.5
Total	\$	13,349.3	\$ 13,360.6	\$ 12,694.7

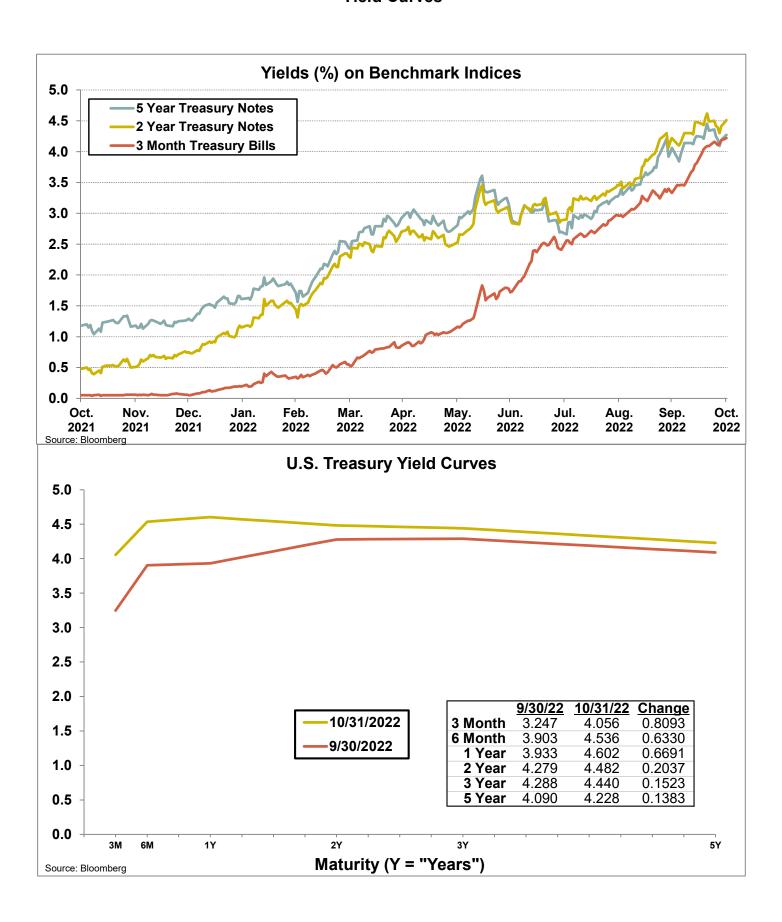


Portfolio Analysis Pooled Fund





Yield Curves



Investment Inventory Pooled Fund

As of October 31, 2022

As of October 31, 20	22							
			<u>Maturity</u>				<u>Amortized</u>	
Type of Investment	CUSIP	Issuer Name	<u>Date</u>	Coupon	Par Value	Book Value	Book Value	Market Value
U.S. Treasuries	912828TY6	UNITED STATES TREASURY	11/15/2022	1.63 \$	50,000,000 \$	51,201,172 \$	50,028,697 \$	49,945,313
U.S. Treasuries	912796P94	UNITED STATES TREASURY	12/1/2022	0.00	50,000,000	49,878,019	49,989,633	49,856,875
U.S. Treasuries	912828Z86	UNITED STATES TREASURY	2/15/2023	1.38	50,000,000	50,923,828	50,179,023	49,578,125
U.S. Treasuries	912828Z86	UNITED STATES TREASURY	2/15/2023	1.38	50,000,000	50,166,016	50,050,423	49,578,125
U.S. Treasuries	912828ZD5	UNITED STATES TREASURY	3/15/2023	0.50	50,000,000	50,335,938	50,061,920	49,281,250
U.S. Treasuries	91282CBU4	UNITED STATES TREASURY	3/31/2023	0.13	50,000,000	49,972,656	49,994,107	49,132,813
U.S. Treasuries	912828ZU7	UNITED STATES TREASURY	6/15/2023	0.25	50,000,000	50,066,406	50,018,191	48,679,688
U.S. Treasuries	912828ZU7	UNITED STATES TREASURY	6/15/2023	0.25	50,000,000	50,072,266	50,020,466	48,679,688
U.S. Treasuries	912828ZU7	UNITED STATES TREASURY	6/15/2023	0.25	50,000,000	49,998,047	49,999,388	48,679,688
U.S. Treasuries	912828S35	UNITED STATES TREASURY	6/30/2023	1.38	50,000,000	49,605,469	49,925,014	48,953,125
U.S. Treasuries	912828S35	UNITED STATES TREASURY	6/30/2023	1.38	50,000,000	51,138,672	50,372,853	48,953,125
U.S. Treasuries	91282CCK5	UNITED STATES TREASURY	6/30/2023	0.13	50,000,000	49,865,234	49,955,509	48,531,250
U.S. Treasuries	912828S92	UNITED STATES TREASURY	7/31/2023	1.25	50,000,000	51,220,703	50,390,166	48,750,000
U.S. Treasuries	912828S92	UNITED STATES TREASURY	7/31/2023	1.25	50,000,000	51,218,750	50,389,542	48,750,000
U.S. Treasuries	91282CAK7	UNITED STATES TREASURY	9/15/2023	0.13	50,000,000	49,886,719	49,952,972	48,078,125
U.S. Treasuries	912828WE6	UNITED STATES TREASURY	11/15/2023	2.75	50,000,000	51,960,938	50,520,081	49,031,250
U.S. Treasuries	91282CBA8	UNITED STATES TREASURY	12/15/2023	0.13	50,000,000	49,767,578	49,905,034	47,539,063
U.S. Treasuries	91282CBA8	UNITED STATES TREASURY	12/15/2023	0.13	50,000,000	49,402,344	49,667,879	47,539,063
U.S. Treasuries	91282CBA8	UNITED STATES TREASURY	12/15/2023	0.13	50,000,000	49,443,359	49,688,129	47,539,063
U.S. Treasuries	9128285Z9	UNITED STATES TREASURY	1/31/2024	2.50	50,000,000	52,511,719	51,349,050	48,679,688
U.S. Treasuries	91282CDV0	UNITED STATES TREASURY	1/31/2024	0.88	50,000,000	49,390,625	49,606,966	47,687,500
U.S. Treasuries	91282CDV0	UNITED STATES TREASURY	1/31/2024	0.88	50,000,000	48,605,469	49,036,506	47,687,500
U.S. Treasuries	912828B66	UNITED STATES TREASURY	2/15/2024	2.75	50,000,000	50,250,000	50,174,444	48,781,250
U.S. Treasuries	91282CBR1	UNITED STATES TREASURY	3/15/2024	0.25	50,000,000	48,708,984	49,125,328	47,078,125
U.S. Treasuries	91282CCC3	UNITED STATES TREASURY	5/15/2024	0.25	50,000,000	49,718,750	49,849,445	46,742,188
U.S. Treasuries	912828XT2	UNITED STATES TREASURY	5/31/2024	2.00	50,000,000	52,263,672	51,232,206	47,976,563
U.S. Treasuries	91282CCL3	UNITED STATES TREASURY	7/15/2024	0.38	50,000,000	49,998,047	49,998,869	46,546,875
U.S. Treasuries	91282CCL3	UNITED STATES TREASURY	7/15/2024	0.38	50,000,000	49,960,938	49,977,314	46,546,875
U.S. Treasuries	91282CCL3	UNITED STATES TREASURY	7/15/2024	0.38	50,000,000	47,572,266	48,169,635	46,546,875
U.S. Treasuries	912828Y87	UNITED STATES TREASURY	7/31/2024	1.75	50,000,000	52,210,938	51,157,160	47,593,750
U.S. Treasuries	91282CCT6	UNITED STATES TREASURY	8/15/2024	0.38	50,000,000	49,898,438	49,938,932	46,382,813
U.S. Treasuries	912828YM6	UNITED STATES TREASURY	10/31/2024	1.50	50,000,000	51,746,094	50,984,285	47,125,000
U.S. Treasuries	912828G38	UNITED STATES TREASURY	11/15/2024	2.25	50,000,000	53,160,156	51,747,822	47,789,063
U.S. Treasuries	912828G38	UNITED STATES TREASURY	11/15/2024	2.25	50,000,000	53,228,516	51,789,616	47,789,063
U.S. Treasuries	912828YY0	UNITED STATES TREASURY	12/31/2024	1.75	50,000,000	52,226,563	51,269,799	47,218,750
U.S. Treasuries	912828Z52	UNITED STATES TREASURY	1/31/2025	1.38	50,000,000	51,515,625	50,887,986	46,718,750
U.S. Treasuries	912828Z52	UNITED STATES TREASURY	1/31/2025	1.38	50,000,000	51,507,813	50,893,599	46,718,750
U.S. Treasuries	912828ZC7	UNITED STATES TREASURY	2/28/2025	1.13	50,000,000	51,011,719	50,594,717	46,312,500
U.S. Treasuries	912828ZC7	UNITED STATES TREASURY	2/28/2025	1.13	50,000,000	50,998,047	50,593,245	46,312,500
U.S. Treasuries	912828ZF0	UNITED STATES TREASURY	3/31/2025	0.50	50,000,000	49,779,297	49,865,533	45,554,688
U.S. Treasuries	912828ZF0	UNITED STATES TREASURY	3/31/2025	0.50	50,000,000	49,839,844	49,902,151	45,554,688
U.S. Treasuries	912828ZL7	UNITED STATES TREASURY	4/30/2025	0.38	50,000,000	49,615,234	49,757,088	45,250,000
U.S. Treasuries	912828XB1	UNITED STATES TREASURY	5/15/2025	2.13	50,000,000	52,849,609	51,953,174	47,164,063
U.S. Treasuries	912828ZW3	UNITED STATES TREASURY	6/30/2025	0.25	50,000,000	49,140,625	49,469,643	44,828,125
U.S. Treasuries	912828ZW3	UNITED STATES TREASURY	6/30/2025	0.25	50,000,000	49,042,969	49,409,000	44,828,125
U.S. Treasuries	912828ZW3	UNITED STATES TREASURY	6/30/2025	0.25	50,000,000	49,281,250	49,537,334	44,828,125
U.S. Treasuries	912828ZW3	UNITED STATES TREASURY	6/30/2025	0.25	50,000,000	49,183,594	49,474,124	44,828,125
U.S. Treasuries	912828ZW3	UNITED STATES TREASURY	6/30/2025	0.25	50,000,000	49,253,906	49,517,817	44,828,125
U.S. Treasuries	912828ZW3	UNITED STATES TREASURY	6/30/2025	0.25	50,000,000	49,310,547	49,537,510	44,828,125

Investment Inventory Pooled Fund

			Maturity				<u>Amortized</u>	
Type of Investment	CUSIP	Issuer Name	Date	Coupon	Par Value	Book Value	Book Value	Market Value
U.S. Treasuries	912828ZW3	UNITED STATES TREASURY	6/30/2025	0.25	50,000,000	49,500,000	49,658,947	44,828,125
U.S. Treasuries	912828ZW3	UNITED STATES TREASURY	6/30/2025	0.25	50.000.000	49,406,250	49,594,716	44,828,125
U.S. Treasuries	912828ZW3	UNITED STATES TREASURY	6/30/2025	0.25	50,000,000	48,628,906	48,975,632	44,828,125
U.S. Treasuries	91282CAB7	UNITED STATES TREASURY	7/31/2025	0.25	50,000,000	49,458,984	49,627,309	44,625,000
U.S. Treasuries	91282CAB7	UNITED STATES TREASURY	7/31/2025	0.25	50,000,000	49,363,281	49,561,080	44,625,000
U.S. Treasuries	91282CFK2	UNITED STATES TREASURY	9/15/2025	3.50	50,000,000	49,075,104	48,990,279	48,718,750
U.S. Treasuries	91282CAM3	UNITED STATES TREASURY	9/30/2025	0.25	50,000,000	49,109,375	49,408,474	44,367,188
U.S. Treasuries	91282CAM3	UNITED STATES TREASURY	9/30/2025	0.25	50,000,000	49,281,250	49,499,181	44,367,188
U.S. Treasuries	91282CAT8	UNITED STATES TREASURY	10/31/2025	0.25	50,000,000	49,298,828	49,550,741	44,164,063
U.S. Treasuries	91282CAT8	UNITED STATES TREASURY	10/31/2025	0.25	50,000,000	49,078,125	49,407,598	44,164,063
U.S. Treasuries	91282CAT8	UNITED STATES TREASURY	10/31/2025	0.25	50,000,000	49,048,828	49,388,053	44,164,063
U.S. Treasuries	91282CBC4	UNITED STATES TREASURY	12/31/2025	0.38	50,000,000	49,455,078	49,644,108	44,085,938
U.S. Treasuries	91282CBC4	UNITED STATES TREASURY	12/31/2025	0.38	50,000,000	49,271,484	49,523,932	44,085,938
U.S. Treasuries	91282CBW0	UNITED STATES TREASURY	4/30/2026	0.75	50,000,000	49,662,109	49,756,000	44,101,563
U.S. Treasuries	91282CBW0	UNITED STATES TREASURY	4/30/2026	0.75	50,000,000	49,730,469	49,804,922	44,101,563
U.S. Treasuries	912828R36	UNITED STATES TREASURY	5/15/2026	1.63	50,000,000	52,203,125	51,618,802	45,484,375
U.S. Treasuries	912828R36	UNITED STATES TREASURY	5/15/2026	1.63	50,000,000	51,890,625	51,417,420	45,484,375
U.S. Treasuries	91282CCJ8	UNITED STATES TREASURY	6/30/2026	0.88	50,000,000	49,931,641	49,949,892	44,078,125
U.S. Treasuries	91282CCJ8	UNITED STATES TREASURY	6/30/2026	0.88	50,000,000	50,070,313	50,051,881	44,078,125
U.S. Treasuries	91282CCJ8	UNITED STATES TREASURY	6/30/2026	0.88	50,000,000	50,328,125	50,243,184	44,078,125
U.S. Treasuries	91282CCJ8	UNITED STATES TREASURY	6/30/2026	0.88	50,000,000	50,345,703	50,256,211	44,078,125
U.S. Treasuries	91282CCJ8	UNITED STATES TREASURY	6/30/2026	0.88	50,000,000	50,406,250	50,303,609	44,078,125
U.S. Treasuries	91282CCJ8	UNITED STATES TREASURY	6/30/2026	0.88	50,000,000	50,240,234	50,179,940	44,078,125
U.S. Treasuries	91282CCJ8	UNITED STATES TREASURY	6/30/2026	0.88	50,000,000	49,937,500	49,951,976	44,078,125
U.S. Treasuries	91282CCJ8	UNITED STATES TREASURY	6/30/2026	0.88	50,000,000	49,593,750	49,684,211	44,078,125
U.S. Treasuries	91282CCJ8	UNITED STATES TREASURY	6/30/2026	0.88	50,000,000	49,027,344	49,206,080	44,078,125
U.S. Treasuries	91282CCW9	UNITED STATES TREASURY	8/31/2026	0.75	50,000,000	49,449,219	49,571,444	43,640,625
U.S. Treasuries	91282CCZ2	UNITED STATES TREASURY	9/30/2026	0.88	50,000,000	49,671,875	49,742,084	43,757,813
U.S. Treasuries	91282CCZ2	UNITED STATES TREASURY	9/30/2026	0.88	50,000,000	49,689,453	49,755,901	43,757,813
U.S. Treasuries	91282CCZ2	UNITED STATES TREASURY	9/30/2026	0.88	50,000,000	49,318,359	49,460,949	43,757,813
U.S. Treasuries	91282CDK4	UNITED STATES TREASURY	11/30/2026	1.25	50,000,000	50,072,266	50,059,065	44,250,000
U.S. Treasuries	91282CDK4	UNITED STATES TREASURY	11/30/2026	1.25	50,000,000	50,117,188	50,095,992	44,250,000
U.S. Treasuries	91282CDK4	UNITED STATES TREASURY	11/30/2026	1.25	50,000,000	47,078,125	47,449,564	44,250,000
U.S. Treasuries	91282CDQ1	UNITED STATES TREASURY	12/31/2026	1.25	50,000,000	47,107,422	47,468,578	44,164,063
U.S. Treasuries	91282CEF4	UNITED STATES TREASURY	3/31/2027	2.50	25,000,000	24,757,812	24,785,624	23,187,500
Subtotals				0.89 \$	4,175,000,000 \$	4,180,509,763 \$	4,171,552,706 \$	3,856,544,375
	0.400=140.:=				== === ÷	40.000.005	10.000.11: +	10 770 000
Federal Agencies	3133EMS45	FEDERAL FARM CREDIT BANKS FU		0.11 \$	50,000,000 \$	49,992,900 \$	49,999,411 \$	49,759,200
Federal Agencies		FEDERAL FARM CREDIT BANKS FU		0.14	60,000,000	59,987,400	59,998,371	59,474,700
Federal Agencies	3133ELJH8	FEDERAL FARM CREDIT BANKS FU		1.60	10,140,000	10,384,141	10,159,597	10,079,505
Federal Agencies	3133EMPH9	FEDERAL FARM CREDIT BANKS FU		0.13	45,500,000	45,096,315	45,387,399	45,023,570
Federal Agencies	3133827H0	FEDERAL HOME LOAN BANKS	2/6/2023	2.14	44,400,000	44,826,684	44,523,180	44,151,182
Federal Agencies	3133ENDQ0	FEDERAL FARM CREDIT BANKS FU		0.16	50,000,000	49,899,789	49,977,755	49,441,800
Federal Agencies	3133EMUH3	FEDERAL FARM CREDIT BANKS FU		0.13	65,000,000	64,955,150	64,991,179	63,930,945
Federal Agencies	3133EMVP4	FEDERAL FARM CREDIT BANKS FU		0.13	20,000,000	19,973,600	19,994,105	19,617,860
Federal Agencies	3133EMVP4	FEDERAL FARM CREDIT BANKS FL		0.13	25,000,000	24,967,000	24,992,632	24,522,325
Federal Agencies	3133EMVP4	FEDERAL FARM CREDIT BANKS FL		0.13	50,000,000	49,934,000	49,985,263	49,044,650
Federal Agencies	3133EMXM9	FEDERAL FARM CREDIT BANKS FL		0.13	44,500,000	44,462,233	44,490,741	43,569,550
Federal Agencies	3133EMYX4	FEDERAL FARM CREDIT BANKS FL		0.13	12,500,000	12,484,000	12,495,836	12,213,200
Federal Agencies	3133EMYX4	FEDERAL FARM CREDIT BANKS FU	J 5/10/2023	0.13	25,000,000	24,968,000	24,991,671	24,426,400

Investment Inventory

	011015		<u>Maturity</u>				Amortized	
Type of Investment	CUSIP	Issuer Name	Date	Coupon	Par Value	Book Value	Book Value	Market Value
Federal Agencies	3133EMYX4	FEDERAL FARM CREDIT BANKS FU	5/10/2023	0.13	75,000,000	74,904,000	74,975,014	73,279,200
Federal Agencies	3130AMRY0	FEDERAL HOME LOAN BANKS	6/2/2023	0.13	15,000,000	14,986,200	14,995,962	14,613,780
Federal Agencies	3133EMF31	FEDERAL FARM CREDIT BANKS FU	6/2/2023	0.13	100,000,000	99,938,000	99,981,910	97,425,200
Federal Agencies	3133EMH96	FEDERAL FARM CREDIT BANKS FU	6/14/2023	0.13	50,000,000	49,864,850	49,957,530	48,637,450
Federal Agencies	3133EM3S9	FEDERAL FARM CREDIT BANKS FU	6/26/2023	0.20	48,067,000	47,826,184	47,964,901	46,707,617
Federal Agencies	3133EM3S9	FEDERAL FARM CREDIT BANKS FU	6/26/2023	0.20	50,000,000	49,979,892	49,992,876	48,585,950
Federal Agencies	3133EMS37	FEDERAL FARM CREDIT BANKS FU	7/14/2023	0.13	50,000,000	49,927,791	49,974,776	48,450,450
Federal Agencies	3133EMS37	FEDERAL FARM CREDIT BANKS FU	7/14/2023	0.13	50,000,000	49,907,253	49,967,602	48,450,450
Federal Agencies	3133ENEY2	FEDERAL FARM CREDIT BANKS FU	7/24/2023	0.45	50,000,000	49,996,500	49,998,472	48,505,400
Federal Agencies	3133EM2E1	FEDERAL FARM CREDIT BANKS FU	8/10/2023	0.16	50,000,000	49,970,000	49,988,411	48,303,500
Federal Agencies	3137EAEV7	FEDERAL HOME LOAN MORTGAGE	8/24/2023	0.25	40,776,000	40,542,761	40,665,715	39,350,145
Federal Agencies	3130AJXD6	FEDERAL HOME LOAN BANKS	9/8/2023	0.13	20,975,000	20,806,361	20,892,146	20,183,886
Federal Agencies	313383YJ4	FEDERAL HOME LOAN BANKS	9/8/2023	3.38	25,000,000	25,070,000	25,053,358	24,727,625
Federal Agencies	313383YJ4	FEDERAL HOME LOAN BANKS	9/8/2023	3.38	25,000,000	25,071,750	25,054,692	24,727,625
Federal Agencies	313383YJ4	FEDERAL HOME LOAN BANKS	9/8/2023	3.38	40,000,000	40,102,000	40,077,941	39,564,200
Federal Agencies	3135G0U43	FEDERAL NATIONAL MORTGAGE A	9/12/2023	2.88	29,648,000	30,793,302	30,209,947	29,197,024
Federal Agencies	3133EM6N7	FEDERAL FARM CREDIT BANKS FU	9/27/2023	0.17	50,000,000	49,950,000	49,977,397	48,019,600
Federal Agencies	3133ENGF1	FEDERAL FARM CREDIT BANKS FU	12/1/2023	0.50	25,000,000	24,963,750	24,980,331	23,893,550
Federal Agencies	3133ENGF1	FEDERAL FARM CREDIT BANKS FU	12/1/2023	0.50	25,000,000	24,963,750	24,980,331	23,893,550
Federal Agencies	3133ENGF1	FEDERAL FARM CREDIT BANKS FU	12/1/2023	0.50	75,000,000	74,891,250	74,940,994	71,680,650
Federal Agencies	3130A3VC5	FEDERAL HOME LOAN BANKS	12/8/2023	2.25	10,000,000	10,301,000	10,166,212	9,735,400
Federal Agencies	3130A3VC5	FEDERAL HOME LOAN BANKS	12/8/2023	2.25	30,000,000	30,903,000	30,498,635	29,206,200
Federal Agencies	3133ENHR4	FEDERAL FARM CREDIT BANKS FU		0.68	25,000,000	24,987,600	24,992,968	23,890,175
Federal Agencies	3133ENHR4	FEDERAL FARM CREDIT BANKS FU		0.68	25,000,000	24,988,000	24,993,195	23,890,175
Federal Agencies	3133ENHR4	FEDERAL FARM CREDIT BANKS FU		0.68	62,000,000	61,970,488	61,983,263	59,247,634
Federal Agencies	3133ENLF5	FEDERAL FARM CREDIT BANKS FU	1/18/2024	0.90	11,856,000	11,738,815	11,780,325	11,329,048
Federal Agencies	3133ENLF5	FEDERAL FARM CREDIT BANKS FU	1/18/2024	0.90	50,000,000	49,701,000	49,815,004	47,777,700
Federal Agencies	3130AFW94	FEDERAL HOME LOAN BANKS	2/13/2024	2.50	39,010,000	40,648,810	39,943,903	37,957,003
Federal Agencies	3133ELNE0	FEDERAL FARM CREDIT BANKS FU	2/14/2024	1.43	20,495,000	20,950,604	20,644,954	19,670,281
Federal Agencies	3133EMRZ7	FEDERAL FARM CREDIT BANKS FU	2/26/2024	0.25	5,000,000	4,998,200	4,999,208	4,719,190
Federal Agencies	3133EMRZ7	FEDERAL FARM CREDIT BANKS FU	2/26/2024	0.25	5,000,000	4,998,200	4,999,208	4,719,190
Federal Agencies	3133EMRZ7	FEDERAL FARM CREDIT BANKS FU	2/26/2024	0.25	100,000,000	99,964,000	99,984,153	94,383,800
Federal Agencies	3130ARHG9	FEDERAL HOME LOAN BANKS	2/28/2024	2.13	11,000,000	10,987,460	10,991,391	10,641,422
Federal Agencies	3130ARHG9	FEDERAL HOME LOAN BANKS	2/28/2024	2.13	25,000,000	24,971,500	24,980,434	24,185,050
Federal Agencies		FEDERAL FARM CREDIT BANKS FU	3/18/2024	0.30	50,000,000	49,939,500	49,972,234	47,105,350
Federal Agencies		FEDERAL FARM CREDIT BANKS FU	3/18/2024	0.30	50,000,000	49,939,450	49,972,211	47,105,350
Federal Agencies		FEDERAL FARM CREDIT BANKS FU	4/22/2024	0.35	16,545,000	16,549,633	16,547,299	15,537,773
Federal Agencies		FEDERAL FARM CREDIT BANKS FU	4/22/2024	0.35	29,424,000	29,432,239	29,428,089	27,632,726
Federal Agencies		FEDERAL FARM CREDIT BANKS FU	4/22/2024	0.35	39,000,000	39,010,920	39,005,420	36,625,758
Federal Agencies	3133ENWP1	FEDERAL FARM CREDIT BANKS FU	5/16/2024	2.63	45,000,000	44,939,250	44,953,295	
	3133ENWP1	FEDERAL FARM CREDIT BANKS FU	5/16/2024	2.63				43,652,970
Federal Agencies	3133ENYH7		6/10/2024		50,000,000	49,932,500	49,948,105	48,503,300
Federal Agencies				2.63	50,000,000	49,935,500	49,948,206	48,447,800
Federal Agencies	3133ENYH7	FEDERAL HOME LOAN BANKS FU	6/10/2024	2.63	50,000,000	49,935,500	49,948,206	48,447,800
Federal Agencies	3130A1XJ2	FEDERAL HOME LOAN BANKS	6/14/2024	2.88	15,955,000	16,008,449	15,996,673	15,517,865
Federal Agencies	3130A1XJ2	FEDERAL HOME LOAN BANKS	6/14/2024	2.88	17,980,000	18,043,829	18,029,766	17,487,384
Federal Agencies	3130A1XJ2	FEDERAL HOME LOAN BANKS	6/14/2024	2.88	25,500,000	25,552,530	25,540,635	24,801,351
Federal Agencies	3130A1XJ2	FEDERAL HOME LOAN BANKS	6/14/2024	2.88	50,000,000	50,204,000	50,158,637	48,630,100
Federal Agencies	3130ASHK8	FEDERAL HOME LOAN BANKS	6/14/2024	3.13	28,000,000	27,979,867	27,918,573	27,340,852
Federal Agencies	3130ASHK8	FEDERAL HOME LOAN BANKS	6/14/2024	3.13	28,210,000	28,190,845	28,128,925	27,545,908
Federal Agencies	3133ENYX2	FEDERAL FARM CREDIT BANKS FU	6/17/2024	3.25	25,000,000	24,970,500	24,976,029	24,456,875

Investment Inventory Pooled Fund

			Maturity				Amortized	
Type of Investment	CUSIP	Issuer Name	Date	Coupon	Par Value	Book Value	Book Value	Market Value
Federal Agencies	3133ENYX2	FEDERAL FARM CREDIT BANKS FU	6/17/2024	3.25	25,000,000	24,970,750	24,976,232	24,456,875
Federal Agencies	3133ENYX2	FEDERAL FARM CREDIT BANKS FU	6/17/2024	3.25	50,000,000	49,970,000	49,975,622	48,913,750
Federal Agencies	3133ENZS2	FEDERAL FARM CREDIT BANKS FU	6/28/2024	3.10	25,000,000	24,986,500	24,988,827	24,387,800
Federal Agencies	3133ENZS2	FEDERAL FARM CREDIT BANKS FU	6/28/2024	3.10	25,000,000	24,987,500	24,989,655	24,387,800
Federal Agencies	3133ENZS2	FEDERAL FARM CREDIT BANKS FU	6/28/2024	3.10	50,000,000	49,973,000	49,977,654	48,775,600
Federal Agencies	3130ASME6	FEDERAL HOME LOAN BANKS	7/8/2024	3.00	10,000,000	9,980,600	9,983,679	9,738,960
Federal Agencies	3130ASME6	FEDERAL HOME LOAN BANKS	7/8/2024	3.00	15,000,000	14,970,900	14,975,518	14,608,440
Federal Agencies	3130ASME6	FEDERAL HOME LOAN BANKS	7/8/2024	3.00	17,500,000	17,466,050	17,471,437	17,043,180
Federal Agencies	3133EMV25	FEDERAL FARM CREDIT BANKS FU	7/23/2024	0.45	50,000,000	50,092,000	50,053,567	46,571,500
Federal Agencies	3133ENJ84	FEDERAL FARM CREDIT BANKS FU	8/26/2024	3.38	50,000,000	49,916,500	49,924,153	48,927,850
Federal Agencies	3133EM5X6	FEDERAL FARM CREDIT BANKS FU	9/23/2024	0.43	25,000,000	24,974,750	24,984,057	23,127,075
Federal Agencies	3133EM5X6	FEDERAL FARM CREDIT BANKS FU	9/23/2024	0.43	50,000,000	49,949,500	49,968,115	46,254,150
Federal Agencies	3133EM5X6	FEDERAL FARM CREDIT BANKS FU	9/23/2024	0.43	50,000,000	49,949,500	49,968,115	46,254,150
Federal Agencies	3133ENP79	FEDERAL FARM CREDIT BANKS FU	9/26/2024	4.25	50,000,000	49,996,000	49,996,197	49,678,550
Federal Agencies	3130ATT31	FEDERAL HOME LOAN BANKS	10/3/2024	4.50	50,000,000	49,879,250	49,860,500	49,906,100
Federal Agencies	3133ENEJ5	FEDERAL FARM CREDIT BANKS FU		0.88	10,000,000	9,988,500	9,992,151	9,281,020
Federal Agencies	3133ENEJ5	FEDERAL FARM CREDIT BANKS FU		0.88	10,000,000	9,988,500	9,992,151	9,281,020
Federal Agencies	3133ENEJ5	FEDERAL FARM CREDIT BANKS FU		0.88	50,000,000	49,942,500	49,960,757	46,405,100
Federal Agencies	3133ELCP7	FEDERAL FARM CREDIT BANKS FU	12/3/2024	1.63	25,000,000	24,960,000	24,983,295	23,536,875
Federal Agencies		FEDERAL FARM CREDIT BANKS FU	12/9/2024	0.92	50,000,000	49,963,000	49,974,039	46,351,950
Federal Agencies	3133ENGQ7	FEDERAL FARM CREDIT BANKS FU	12/9/2024	0.92	50,000,000	49,985,000	49,989,475	46,351,950
Federal Agencies	3133ENKS8	FEDERAL FARM CREDIT BANKS FU	1/6/2025	1.13	20,000,000	19,955,000	19,967,126	18,579,300
Federal Agencies	3133ENKS8	FEDERAL FARM CREDIT BANKS FU	1/6/2025	1.13	25,000,000	24,943,750	24,958,908	23,224,125
Federal Agencies	3133ENKS8	FEDERAL FARM CREDIT BANKS FU	1/6/2025	1.13	25,000,000	24,943,750	24,958,908	23,224,125
Federal Agencies	3135G0X24	FEDERAL NATIONAL MORTGAGE A	1/7/2025	1.63	39,060,000	40,632,556	39,984,760	36,683,160
Federal Agencies	3137EAEP0	FEDERAL HOME LOAN MORTGAGE	2/12/2025	1.50	5,000,000	4,996,150	4,998,241	4,669,500
Federal Agencies	3137EAEP0	FEDERAL HOME LOAN MORTGAGE	2/12/2025	1.50	5.000.000	4,996,150	4,998,241	4,669,500
Federal Agencies	3137EAEP0	FEDERAL HOME LOAN MORTGAGE	2/12/2025	1.50	5,000,000	4,996,150	4,998,241	4,669,500
Federal Agencies	3137EAEP0	FEDERAL HOME LOAN MORTGAGE	2/12/2025	1.50	15,000,000	14,988,450	14,994,722	14,008,500
Federal Agencies	3137EAEP0	FEDERAL HOME LOAN MORTGAGE	2/12/2025	1.50	50,000,000	49,961,500	49,982,406	46,695,000
Federal Agencies	3137EAEP0	FEDERAL HOME LOAN MORTGAGE	2/12/2025	1.50	53,532,000	55,450,052	54,680,352	49,993,535
Federal Agencies	3133ELQY3	FEDERAL FARM CREDIT BANKS FU	3/3/2025	1.21	16,000,000	15,990,720	15,995,617	14,815,056
Federal Agencies	3133ELQY3	FEDERAL FARM CREDIT BANKS FU	3/3/2025	1.21	24,000,000	23,964,240	23,983,110	22,222,584
Federal Agencies	3133EMWT5		4/21/2025	0.60	50,000,000	49,973,500	49,983,639	45,403,900
Federal Agencies	3135G03U5	FEDERAL NATIONAL MORTGAGE A	4/22/2025	0.63	37,938,000	37,367,792	37,519,724	34,468,911
Federal Agencies	3135G03U5	FEDERAL NATIONAL MORTGAGE A	4/22/2025	0.63	50,000,000	50,108,000	50,070,670	45,427,950
Federal Agencies	3135G03U5	FEDERAL NATIONAL MORTGAGE A	4/22/2025	0.63	50,000,000	49,243,950	49,445,400	45,427,950
Federal Agencies	3133ENXE5	FEDERAL FARM CREDIT BANKS FU	5/23/2025	2.85	6,000,000	5,991,600	5,992,842	5,752,470
Federal Agencies	3133ENXE5	FEDERAL FARM CREDIT BANKS FU	5/23/2025	2.85	20,000,000	19,972,000	19,976,139	19,174,900
Federal Agencies	3130ASG86	FEDERAL HOME LOAN BANKS	6/13/2025	3.38	11,940,000	12,055,027	11,995,048	11,590,110
Federal Agencies	3130ASG86	FEDERAL HOME LOAN BANKS	6/13/2025	3.38	12,700,000	12,863,195	12,796,912	12,327,839
Federal Agencies	3133ENYQ7	FEDERAL FARM CREDIT BANKS FU	6/13/2025	2.95	50,000,000	49,975,500	49,978,652	48,016,450
Federal Agencies	3135G04Z3	FEDERAL NATIONAL MORTGAGE A	6/17/2025	0.50	4,655,000	4,556,640	4,581,708	4,190,324
Federal Agencies	3135G04Z3	FEDERAL NATIONAL MORTGAGE A	6/17/2025	0.50	10,000,000	9,789,600	9,843,222	9,001,770
Federal Agencies	3130AN4A5	FEDERAL HOME LOAN BANKS	6/30/2025	0.70	17,680,000	17,734,631	17,716,647	15,979,997
Federal Agencies	3135G05X7	FEDERAL NATIONAL MORTGAGE A	8/25/2025	0.38	25,000,000	24,684,250	24,801,473	22,260,625
Federal Agencies	3135G05X7	FEDERAL NATIONAL MORTGAGE A		0.38	72,500,000	71,862,000	72,100,570	64,555,813
Federal Agencies	3130A8ZQ9	FEDERAL HOME LOAN BANKS	9/12/2025	1.75	10,295,000	10,575,333	10,502,963	9,527,693
Federal Agencies	3137EAEX3	FEDERAL HOME LOAN MORTGAGE	9/23/2025	0.38	22,600,000	22,295,352	22,406,483	20,065,274
Federal Agencies	3133ENEG1	FEDERAL FARM CREDIT BANKS FU		1.05	39,675,000	39,622,232	39,634,837	35,791,770
3					• • •	, ,	• •	

Investment Inventory Pooled Fund

Page of Investment				Maturity				Amortized	
Federal Agencies 3133ENEG1 FEDERAL FARM RCEDIT BANKS FU 11/17/2025 1.05 55,000,000 54,981,304 49,861,33 40,842,380 Federal Agencies 3133ENHM5 FEDERAL FARM RCEDIT BANKS FU 12/18/2025 1.17 45,000,000 44,984,010 44,984,153 40,842,380 Federal Agencies 313SENLZI SEDERAL FARM RCEDIT BANKS FU 12/18/2025 1.17 45,000,000 44,984,000 44,986,0170 45,158,200 Federal Agencies 313SENLZI FEDERAL FARM RCEDIT BANKS FU 12/18/2025 1.17 50,000,000 44,987,000 34,959,000 37,207,750 Federal Agencies 313SENLZI FEDERAL FARM RCEDIT BANKS FU 12/18/2025 1.17 50,000,000 44,957,000 34,959,000 37,207,750 Federal Agencies 313SENLZI FEDERAL FARM RCEDIT BANKS FU 46/2026 2.84 43,000,000 2.94 1.86 1.86 1.97 71,2026 Federal Agencies 313SENLZI FEDERAL FARM RCEDIT BANKS FU 46/2026 2.84 43,000,000 2.94 1.86 1.80 2.95 50.06 2.20 68,950 Federal Agencies 3130ANM8 FEDERAL HOME LOAN BANKS 71/3/2026 1.05 25,000,000 25,000,000 25,000,000 22,006,950 Federal Agencies 3130ANM8 FEDERAL HOME LOAN BANKS 71/3/2026 1.05 25,000,000 25,000,000 25,000,000 22,006,950 Federal Agencies 3130ANM8 FEDERAL HOME LOAN BANKS 71/3/2026 1.05 25,000,000 25,000,000 25,000,000 22,006,950 Federal Agencies 3130ANM8 FEDERAL HOME LOAN BANKS 71/3/2026 1.05 25,000,000 25,000,000 25,000,000 22,006,950 Federal Agencies 3130ANM8 FEDERAL HOME LOAN BANKS 71/3/2026 1.05 25,000,000 25	Type of Investment	CUSIP	Issuer Name		Coupon	Par Value	Book Value		Market Value
Federal Agencies 3133ENIM6 FEDERAL FARM CREDIT BANKS FU 12/16/2025 1.17 45,000,000 44,964,103 44,964,163 40,642,380 Federal Agencies 3133ENIA35 FEDERAL FARM CREDIT BANKS FU 12/16/2025 1.17 50,000,000 49,949,000 49,969,00 49,969,00 33,720,750 Federal Agencies 313SENIA35 FEDERAL FARM CREDIT BANKS FU 12/16/2026 3.32 35,000,000 49,949,000 49,969,00 33,720,750 Federal Agencies 313SENIA00 FEDERAL FARM CREDIT BANKS FU 4/8/2026 89 15,550,000 15,489,159 15,466,197 13,642,992 Federal Agencies 313SENIA00 FEDERAL FARM CREDIT BANKS FU 4/8/2026 2.64 20,000,000 19,961,000 19,966,697 18,828,980 Federal Agencies 313SENIA00 FEDERAL FARM CREDIT BANKS FU 4/8/2026 2.64 30,000,000 29,941,800 29,950,046 29,343,470 Federal Agencies 313SENIA00 FEDERAL FARM CREDIT BANKS FU 4/8/2026 2.64 30,000,000 29,941,800 29,950,046 29,343,470 Federal Agencies 3130ANNM8 FEDERAL HOME LOAN BANKS FU 4/8/2026 1.05 50,000,000 25,000,									
Federal Agencies 3133ENHM5 FEDERAL FARM CREDIT BANKS FU 12/16/2025 1.17 50,000,000 49,940,000 49,960,170 45,158,200 47,070,700 49,960,170 4									
Federal Agencies 3133EMJS5 FEDERAL FARM CREDIT BANKS FU 425/2026 33,322 \$5,000,000 34,957,650 34,959,900 33,720,750 Federal Agencies 3133EMUD0 FEDERAL FARM CREDIT BANKS FU 48/2026 2.64 20,000,000 19,861,200 19,966,897 18,828,980 Federal Agencies 3133EMUD0 FEDERAL FARM CREDIT BANKS FU 48/2026 2.64 20,000,000 29,941,800 29,960,046 28,243,470 24,243,240						, ,			
Federal Agencies 3138AW27 FEDERAL FARM CREDIT BANKS FU 4/8/2026 2.64 20,000,000 19,648,150 15,469,197 13,642,992 Federal Agencies 3138AW100 FEDERAL FARM CREDIT BANKS FU 4/8/2026 2.64 20,000,000 29,941,800 29,950,046 28,243,470 Federal Agencies 3130ANNM8 FEDERAL HOME LOAN BANKS 7/13/2026 1.05 25,000,000 25,000,000 25,000,000 22,006,950 Federal Agencies 3130ANNM8 FEDERAL HOME LOAN BANKS 7/13/2026 1.05 25,000,000 25,000,000 25,000,000 22,006,950 Federal Agencies 3130ANNM8 FEDERAL HOME LOAN BANKS 7/13/2026 1.05 25,000,000 25,000,000 25,000,000 22,006,950 Federal Agencies 3130ANNM8 FEDERAL HOME LOAN BANKS 7/13/2026 1.05 25,000,000 25,000,000 25,000,000 22,000,950 Federal Agencies 3130ANNM8 FEDERAL HOME LOAN BANKS 7/13/2026 1.05 25,000,000 25,000,000 25,000,000 22,000,850 Federal Agencies 3130ANNM8 FEDERAL HOME LOAN BANKS 7/13/2026 1.07 25,000,000 25,000,000 25,000,000 20,000,000						, ,	, ,	, ,	
Federal Agencies 3133ENUD0 FEDERAL FARM CREDIT BANKS FU 48/2026 2.64 20,000,000 19,961,200 19,966,897 18,828,980 Federal Agencies 3130ANNM8 FEDERAL HOME LOAN BANKS 71,3/2026 1.05 25,000,000 25,000,000 25,000,000 22,006,950 Federal Agencies 3130ANNM8 FEDERAL HOME LOAN BANKS 71,3/2026 1.05 25,000,000 25,000,000 25,000,000 22,006,950 Federal Agencies 3130ANNM8 FEDERAL HOME LOAN BANKS 71,3/2026 1.05 25,000,000 25,000,000 25,000,000 22,006,950 Federal Agencies 3130ANNM8 FEDERAL HOME LOAN BANKS 71,3/2026 1.05 25,000,000 25,000,000 25,000,000 22,006,950 Federal Agencies 3130ANNM8 FEDERAL HOME LOAN BANKS 71,3/2026 1.05 25,000,000 25,000,000 25,000,000 22,006,950 Federal Agencies 3130ANNM9 FEDERAL HOME LOAN BANKS 77,2/2026 1.07 25,000,000 25,000,000 25,000,000 21,997,800 Federal Agencies 3130ANNM9 FEDERAL HOME LOAN BANKS 77,2/2026 1.07 25,000,000 25,000,000 25,000,000 21,997,800 Federal Agencies 3130ANNM9 FEDERAL HOME LOAN BANKS 77,2/2026 1.07 25,000,000 25,000,000 25,000,000 21,997,800 Federal Agencies 3130ANNM9 FEDERAL HOME LOAN BANKS 77,2/2026 1.07 25,000,000 25,000,000 25,000,000 21,997,800 Federal Agencies 3130ANNT6 FEDERAL HOME LOAN BANKS 810,2026 1.05 25,000,000 25,000,000 25,000,000 21,997,800 Federal Agencies 3130ANNT6 FEDERAL HOME LOAN BANKS 810,2026 1.05 25,000,000 25,000,000 25,000,000 21,997,800 Federal Agencies 3130ANT6 FEDERAL HOME LOAN BANKS 810,2026 1.05 25,000,000 25,000,000 25,000,000 21,997,800 76,000,000 25,000,000 25,000,000 21,997,800 76,000,000 21,997,800 76,000,000 21,997,800 76,000,000 21,997,800 76,000,000 21,997,800 76,000,000 21,997,800 76,000,000 21,997,800 76,000,000 21,997,800 76,000,000 21,997,800 76,000,000 21,997,800 76,000,000 21,997,800 76,000,000 21,997,800 76,000,000 21,997,800 76,000,000 21,9	J					, ,			
Federal Agencies 3139SHUDD FEDERAL FARM CREDIT BANKS FU 4/8/2026 2.64 30,000.000 29,941,800 29,950,046 28,243,470 Federal Agencies 3130ANNM8 FEDERAL HOME LOAN BANKS 7/13/2026 1.05 25,000,000 25,000,000 22,006,950 Federal Agencies 3130ANNM8 FEDERAL HOME LOAN BANKS 7/13/2026 1.05 25,000,000 25,000,000 25,000,000 22,006,950 Federal Agencies 3130ANNM8 FEDERAL HOME LOAN BANKS 7/13/2026 1.05 25,000,000 25,000,000 25,000,000 22,006,950 Federal Agencies 3130ANNM8 FEDERAL HOME LOAN BANKS 7/13/2026 1.05 25,000,000 25,000,000 25,000,000 25,000,000 25,000,000 25,000,000 25,000,000 27,97800 Federal Agencies 3130ANNP2 FEDERAL HOME LOAN BANKS 7/27/2026 1.07 25,000,000 25,000,000 25,000,000 21,997.800 Federal Agencies 3130ANNP2 FEDERAL HOME LOAN BANKS 7/27/2026 1.07 25,000,000 25,000,000 25,000,000 21,997.800 Federal Agencies 3130ANNP2 FEDERAL HOME LOAN BANKS 7/27/2026 1.07 25,000,000 25,000,000 25,000,000 21,997.800 Federal Agencies 3130ANNP2 FEDERAL HOME LOAN BANKS 8/10/2026 1.05 25,000,000 25,000,000 25,000,000 21,997.800 Federal Agencies 3130ANTG5 FEDERAL HOME LOAN BANKS 8/10/2026 1.05 25,000,000 25,000,000 25,000,000 21,995.725 Federal Agencies 3130ANTG5 FEDERAL HOME LOAN BANKS 8/10/2026 1.05 25,000,000 25,000,000 25,000,000 21,995.725 Federal Agencies 3130ANTG5 FEDERAL HOME LOAN BANKS 8/10/2026 1.05 25,000,000 25,000,000 25,000,000 21,995.725 Federal Agencies 3130ANTG5 FEDERAL HOME LOAN BANKS 8/10/2026 1.05 25,000,000 25,000,000 25,000,000 21,995.725 Federal Agencies 3130ANTG5 FEDERAL HOME LOAN BANKS 8/10/2026 1.05 25,000,000 25,000,000 25,000,000 21,995.725 Federal Agencies 3130ANTG5 FEDERAL HOME LOAN BANKS 8/10/2026 1.05 25,000,000 25,000,000 25,000,000 21,995.725 Federal Agencies 3130ANFG7 FEDERAL HOME LOAN BANKS 8/10/2026 1.05 25,000,									
Federal Agencies 3130ANNM8 FEDERAL HOME LOAN BANKS 7/13/2026 1.05 25,000,000 25,000,000 22,006,805 Federal Agencies 3130ANNM8 FEDERAL HOME LOAN BANKS 7/13/2026 1.05 25,000,000 25,000,000 22,006,805 Federal Agencies 3130ANNM8 FEDERAL HOME LOAN BANKS 7/13/2026 1.05 25,000,000 25,000,000 22,006,805 Federal Agencies 3130ANNM9 FEDERAL HOME LOAN BANKS 7/13/2026 1.07 25,000,000 25,000,000 25,000,000 21,997,800 Federal Agencies 3130ANNP2 FEDERAL HOME LOAN BANKS 7/27/2026 1.07 25,000,000 25,000,000 25,000,000 21,997,800 Federal Agencies 3130ANNP2 FEDERAL HOME LOAN BANKS 7/27/2026 1.07 25,000,000 25,000,000 25,000,000 21,997,800 Federal Agencies 3130ANNP2 FEDERAL HOME LOAN BANKS 7/27/2026 1.07 25,000,000 25,000,000 25,000,000 21,997,800 Federal Agencies 3130ANNP2 FEDERAL HOME LOAN BANKS 8/10/2026 1.07 25,000,000 25,000,000 25,000,000 21,997,800 Federal Agencies 3130ANTGS FEDERAL HOME LOAN BANKS 8/10/2026 1.05 25,000,000 25,000,000 25,000,000 21,995,725 Federal Agencies 3130ANTGS FEDERAL HOME LOAN BANKS 8/10/2026 1.05 25,000,000 25,000,000 25,000,000 21,995,725 Federal Agencies 3130ANTGS FEDERAL HOME LOAN BANKS 8/10/2026 1.05 25,000,000 25,000,000 25,000,000 21,995,725 Federal Agencies 3130APG17 FEDERAL HOME LOAN BANKS 8/10/2026 1.05 25,000,000 25,000,000 25,000,000 21,995,725 Federal Agencies 3130APG17 FEDERAL HOME LOAN BANKS 8/10/2026 1.08 25,000,000 25,000,000 25,000,000 21,995,725 Federal Agencies 3130APG17 FEDERAL HOME LOAN BANKS 8/10/2026 1.08 25,000,000 25,000,000 25,000,000 21,993,330 Federal Agencies 3130APG17 FEDERAL HOME LOAN BANKS 8/10/2026 1.08 25,000,000 25,000,000 25,000,000 21,993,330 Federal Agencies 3130APG17 FEDERAL HOME LOAN BANKS 8/10/2026 1.08 25,000,000 25,000,000 25,000,000 22,000,000 22,000,000 22,000,000 22,000,00									
Federal Agencies 3130ANNM8 FEDERAL HOME LOAN BANKS 713/2026 1.05 25,000,000 25,000,000 25,000,000 26,000						, ,			, ,
Federal Agencies 3130ANNM8 FEDERAL HOME LOAN BANKS 713/2026 1.05 25,000,000 25,000,000 25,000,000 25,000,000 25,000,000 25,000,000 25,000,000 26,000,000 26,000,000 26,000,000 26,000,000 21,997.800 26,000,000 25,000,000 25,000,000 21,997.800 26,000,000 25,000,000 25,000,000 21,997.800 26,000,000 25,000,000 25,000,000 25,000,000 25,000,000 25,000,000 26,000						, ,			
Federal Agencies 3130ANNMP FEDERAL HOME LOAN BANKS 7/37/2026 1.07 25,000,000 25,000,000 25,000,000 21,997,800 Federal Agencies 3130ANMP2 FEDERAL HOME LOAN BANKS 7/27/2026 1.07 25,000,000 25,000,000 25,000,000 21,997,800 Federal Agencies 3130ANMP2 FEDERAL HOME LOAN BANKS 7/27/2026 1.07 25,000,000 25,000,000 25,000,000 21,997,800 Federal Agencies 3130ANMP2 FEDERAL HOME LOAN BANKS 7/27/2026 1.07 25,000,000 25,000,000 25,000,000 21,997,800 Federal Agencies 3130ANTG5 FEDERAL HOME LOAN BANKS 8/10/2026 1.05 25,000,000 25,000,000 25,000,000 21,997,800 Federal Agencies 3130ANTG5 FEDERAL HOME LOAN BANKS 8/10/2026 1.05 25,000,000 25,000,000 25,000,000 21,957,275 Federal Agencies 3130ANTG5 FEDERAL HOME LOAN BANKS 8/10/2026 1.05 25,000,000 25,000,000 25,000,000 21,957,275 Federal Agencies 3130ANTG5 FEDERAL HOME LOAN BANKS 8/10/2026 1.05 25,000,000 25,000,000 25,000,000 21,957,275 Federal Agencies 3130ANTG5 FEDERAL HOME LOAN BANKS 8/10/2026 1.05 25,000,000 25,000,000 25,000,000 21,957,275 Federal Agencies 3130AP617 FEDERAL HOME LOAN BANKS 9/3/2026 1.08 25,000,000 25,000,000 25,000,000 21,935,725 Federal Agencies 3130AP617 FEDERAL HOME LOAN BANKS 9/3/2026 1.08 25,000,000 25,000,000 25,000,000 21,933,350 Federal Agencies 3130AP617 FEDERAL HOME LOAN BANKS 9/3/2026 1.08 25,000,000 25,000,000 25,000,000 21,933,350 Federal Agencies 3130AP617 FEDERAL HOME LOAN BANKS 9/3/2026 1.08 25,000,000 25,000,000 25,000,000 21,933,350 Federal Agencies 3130AP617 FEDERAL HOME LOAN BANKS 9/3/2026 1.08 25,000,000 25,000,000 25,000,000 22,183,375 Federal Agencies 3130AP617 FEDERAL HOME LOAN BANKS 9/3/2026 1.08 25,000,000 25,000,000 25,000,000 22,183,375 Federal Agencies 3130AP617 FEDERAL HOME LOAN BANKS 9/3/2026 1.08 25,000,000 25,000,000 25,000,000 22,183,375 Fed							, ,		, ,
Federal Agencies 3130ANMP2 FEDERAL HOME LOAN BANKS 7/27/2026 1.07 25.000.000 25.000.000 25.000.000 21.997.800 Federal Agencies 3130ANMP2 FEDERAL HOME LOAN BANKS 7/27/2026 1.07 25.000.000 25.000.000 25.000.000 21.997.800 Federal Agencies 3130ANMP2 FEDERAL HOME LOAN BANKS 7/27/2026 1.07 25.000.000 25.000.000 25.000.000 21.997.800 Federal Agencies 3130ANTG5 FEDERAL HOME LOAN BANKS 8/10/2026 1.05 25.000.000 25.000.000 25.000.000 21.957.255 Federal Agencies 3130ANTG5 FEDERAL HOME LOAN BANKS 8/10/2026 1.05 25.000.000 25.000.000 25.000.000 21.955.725 Federal Agencies 3130ANTG5 FEDERAL HOME LOAN BANKS 8/10/2026 1.05 25.000.000 25.000.000 25.000.000 21.955.725 Federal Agencies 3130ANTG5 FEDERAL HOME LOAN BANKS 8/10/2026 1.05 25.000.000 25.000.000 25.000.000 21.955.725 Federal Agencies 3130AP617 FEDERAL HOME LOAN BANKS 8/10/2026 1.05 25.000.000 25.000.000 25.000.000 21.955.725 Federal Agencies 3130AP617 FEDERAL HOME LOAN BANKS 9/3/2026 1.08 25.000.000 25.000.000 25.000.000 21.955.725 Federal Agencies 3130AP617 FEDERAL HOME LOAN BANKS 9/3/2026 1.08 25.000.000 25.000.000 25.000.000 21.933.350 Federal Agencies 3130AP617 FEDERAL HOME LOAN BANKS 9/3/2026 1.08 25.000.000 25.000.000 25.000.000 21.933.350 Federal Agencies 3130AP617 FEDERAL HOME LOAN BANKS 9/3/2026 1.08 25.000.000 25.00									, ,
Federal Agencies 3130ANMP2 FEDERAL HOME LOAN BANKS 7277/2026 1.07 25,000,000 25,000,000 25,000,000 21,997,800 Federal Agencies 3130ANMP2 FEDERAL HOME LOAN BANKS 7277/2026 1.07 25,000,000 25,000,000 25,000,000 21,997,800 Federal Agencies 3130ANTG5 FEDERAL HOME LOAN BANKS 81/10/2026 1.05 25,000,000 25,000,000 25,000,000 21,985,725 Federal Agencies 3130ANTG5 FEDERAL HOME LOAN BANKS 81/10/2026 1.05 25,000,000 25,000,000 25,000,000 21,985,725 Federal Agencies 3130ANTG5 FEDERAL HOME LOAN BANKS 81/10/2026 1.05 25,000,000 25,000,000 25,000,000 21,985,725 Federal Agencies 3130ANTG5 FEDERAL HOME LOAN BANKS 81/10/2026 1.05 25,000,000 25,000,000 25,000,000 21,985,725 Federal Agencies 3130ANTG5 FEDERAL HOME LOAN BANKS 81/10/2026 1.05 25,000,000 25,000,000 25,000,000 21,985,725 Federal Agencies 3130APF07 FEDERAL HOME LOAN BANKS 9/3/2026 1.08 25,000,000 25,000,000 25,000,000 21,983,355 Federal Agencies 3130APF07 FEDERAL HOME LOAN BANKS 9/3/2026 1.08 25,000,000 25,000,000 25,000,000 21,933,350 Federal Agencies 3130APF07 FEDERAL HOME LOAN BANKS 9/3/2026 1.08 25,000,000 25,000,000 25,000,000 21,933,350 Federal Agencies 3130APF07 FEDERAL HOME LOAN BANKS 9/3/2026 1.08 25,000,000 25,000,000 21,933,350 Federal Agencies 3130APF07 FEDERAL HOME LOAN BANKS 9/3/2026 1.08 25,000,000 25,000,000 21,933,350 Federal Agencies 3130APF07 FEDERAL HOME LOAN BANKS 10/19/2026 1.43 25,000,000 25,000,000 22,000,000 22,108,375 Federal Agencies 3130APF07 FEDERAL HOME LOAN BANKS 10/19/2026 1.43 25,000,000 25,000,000 25,000,000 22,108,375 Federal Agencies 3130APF07 FEDERAL HOME LOAN BANKS 10/19/2026 1.43 25,000,000 25,000,000 25,000,000 22,108,375 Federal Agencies 3130APF07 FEDERAL HOME LOAN BANKS 10/19/2026 1.43 25,000,000 25,000,000 25,000,000 22,208,255 Federal Agencies						, ,	, ,	, ,	
Federal Agencies 3130ANMP2 FEDERAL HOME LOAN BANKS 7/27/2026 1.07 25,000,000 25,000,000 25,000,000 21,997,800 Federal Agencies 3130ANMP2 FEDERAL HOME LOAN BANKS 7/27/2026 1.05 25,000,000 25,000,000 25,000,000 21,995,725 Federal Agencies 3130ANTG5 FEDERAL HOME LOAN BANKS 8/10/2026 1.05 25,000,000 25,000,000 25,000,000 21,955,725 Federal Agencies 3130ANTG5 FEDERAL HOME LOAN BANKS 8/10/2026 1.05 25,000,000 25,000,000 25,000,000 21,955,725 Federal Agencies 3130ANTG5 FEDERAL HOME LOAN BANKS 8/10/2026 1.05 25,000,000 25,000,000 25,000,000 21,955,725 Federal Agencies 3130AP617 FEDERAL HOME LOAN BANKS 8/10/2026 1.05 25,000,000 25,000,000 25,000,000 21,955,725 Federal Agencies 3130AP617 FEDERAL HOME LOAN BANKS 9/3/2026 1.08 25,000,000 25,000,000 25,000,000 21,933,350 Federal Agencies 3130AP617 FEDERAL HOME LOAN BANKS 9/3/2026 1.08 25,000,000 25,000,000 25,000,000 21,933,350 Federal Agencies 3130AP617 FEDERAL HOME LOAN BANKS 9/3/2026 1.08 25,000,000 25,000,000 25,000,000 21,933,350 Federal Agencies 3130AP617 FEDERAL HOME LOAN BANKS 9/3/2026 1.08 25,000,000 25,000,000 25,000,000 21,933,350 Federal Agencies 3130AP617 FEDERAL HOME LOAN BANKS 9/3/2026 1.08 25,000,000 25,000,000 25,000,000 21,933,350 Federal Agencies 3130APPR0 FEDERAL HOME LOAN BANKS 10/19/2026 1.43 25,000,000 25,000,000 25,000,000 22,168,375 Federal Agencies 3130APPR0 FEDERAL HOME LOAN BANKS 10/19/2026 1.43 25,000,000 25,000,000 25,000,000 22,168,375 Federal Agencies 3130AP7R0 FEDERAL HOME LOAN BANKS 11/16/2026 1.61 25,000,000 25,000,000 25,000,000 22,269,250 Federal Agencies 3130AQ7L1 FEDERAL HOME LOAN BANKS 11/16/2026 1.61 25,000,000 25,000,000 25,000,000 22,269,250 Federal Agencies 3130AQ711 FEDERAL HOME LOAN BANKS 11/16/2026 1.61 25,000,000 25,000,000 25,000,000 22,269,25	0					, ,	, ,	, ,	, ,
Federal Agencies 3130ANMP2 FEDERAL HOME LOAN BANKS 7/27/2026 1.07 25,000,000 25,000,000 25,000,000 21,995,725 7.07						, ,	, ,	, ,	, ,
Federal Agencies 3130ANTG5 FEDERAL HOME LOAN BANKS 8/10/2026 1.05 25,000,000 25,000,000 25,000,000 21,955,725 Federal Agencies 3130ANTG5 FEDERAL HOME LOAN BANKS 8/10/2026 1.05 25,000,000 25,000,000 25,000,000 21,955,725 Federal Agencies 3130ANTG5 FEDERAL HOME LOAN BANKS 8/10/2026 1.05 25,000,000 25,000,000 25,000,000 21,955,725 Federal Agencies 3130APG77 FEDERAL HOME LOAN BANKS 8/10/2026 1.08 25,000,000 25,000,000 25,000,000 21,933,350 Federal Agencies 3130APG77 FEDERAL HOME LOAN BANKS 9/3/2026 1.08 25,000,000 25,000,000 25,000,000 21,933,350 Federal Agencies 3130APG77 FEDERAL HOME LOAN BANKS 9/3/2026 1.08 25,000,000 25,000,000 25,000,000 21,933,350 Federal Agencies 3130APG77 FEDERAL HOME LOAN BANKS 9/3/2026 1.08 25,000,000 25,000,000 25,000,000 21,933,350 Federal Agencies 3130APG77 FEDERAL HOME LOAN BANKS 9/3/2026 1.08 25,000,000 25,000,000 25,000,000 21,933,350 Federal Agencies 3130APG77 FEDERAL HOME LOAN BANKS 9/3/2026 1.08 25,000,000 25,000,000 25,000,000 21,933,350 Federal Agencies 3130APG77 FEDERAL HOME LOAN BANKS 9/3/2026 1.08 25,000,000 25,000,000 25,000,000 21,933,350 Federal Agencies 3130APG77 FEDERAL HOME LOAN BANKS 10/19/2026 1.43 25,000,000 25,000,000 25,000,000 22,168,375 Federal Agencies 3130APG74 FEDERAL HOME LOAN BANKS 10/19/2026 1.43 25,000,000 25,000,000 25,000,000 22,168,375 Federal Agencies 3130APG74 FEDERAL HOME LOAN BANKS 11/16/2026 1.61 25,000,000 25,000,000 25,000,000 22,269,250 Federal Agencies 3130AQ7L1 FEDERAL HOME LOAN BANKS 11/16/2026 1.61 25,000,000 25,000,000 25,000,000 22,269,250 Federal Agencies 3130AQ7L1 FEDERAL HOME LOAN BANKS 11/16/2026 1.61 25,000,000 25,000,000 25,000,000 22,264,250 Federal Agencies 3130AQ7L1 FEDERAL HOME LOAN BANKS 11/16/2026 1.61 25,000,000 25,000,000 25,000,000 22,264,45	ū					, ,	, ,	, ,	, ,
Federal Agencies 3130ANTG5 FEDERAL HOME LOAN BANKS 8/10/2026 1.05 25,000,000 25,000,000 21,955,725 Federal Agencies 3130ANTG5 FEDERAL HOME LOAN BANKS 8/10/2026 1.05 25,000,000 25,000,000 25,000,000 21,955,725 Federal Agencies 3130APG77 FEDERAL HOME LOAN BANKS 8/10/2026 1.08 25,000,000 25,000,000 25,000,000 21,933,355 Federal Agencies 3130APG77 FEDERAL HOME LOAN BANKS 9/3/2026 1.08 25,000,000 25,000,000 25,000,000 21,933,355 Federal Agencies 3130APG77 FEDERAL HOME LOAN BANKS 9/3/2026 1.08 25,000,000 25,000,000 25,000,000 21,933,355 Federal Agencies 3130APG77 FEDERAL HOME LOAN BANKS 9/3/2026 1.08 25,000,000 25,000,000 25,000,000 21,933,355 Federal Agencies 3130APG77 FEDERAL HOME LOAN BANKS 9/3/2026 1.08 25,000,000 25,000,000 25,000,000 21,933,355 Federal Agencies 3130APG77 FEDERAL HOME LOAN BANKS 9/3/2026 1.08 25,000,000 25,000,000 25,000,000 21,933,355 Federal Agencies 3130APG77 FEDERAL HOME LOAN BANKS 9/3/2026 1.08 25,000,000 25,000,000 25,000,000 21,933,355 Federal Agencies 3130APG77 FEDERAL HOME LOAN BANKS 10/19/2026 1.43 25,000,000 25,000,000 25,000,000 22,168,375 Federal Agencies 3130APG71 FEDERAL HOME LOAN BANKS 10/19/2026 1.43 25,000,000 25,000,000 25,000,000 22,168,375 Federal Agencies 3130AQ711 FEDERAL HOME LOAN BANKS 11/16/2026 1.61 25,000,000 25,000,000 25,000,000 22,268,250 Federal Agencies 3130AQ711 FEDERAL HOME LOAN BANKS 11/16/2026 1.61 25,000,000 25,000,000 22,268,250 Federal Agencies 3130AQ715 FEDERAL HOME LOAN BANKS 11/16/2026 1.61 25,000,000 25,000,000 25,000,000 22,268,250 Federal Agencies 3130AQ715 FEDERAL HOME LOAN BANKS 11/16/2026 1.61 25,000,000 25,000,000 25,000,000 22,268,250 Federal Agencies 3130AQ75 FEDERAL HOME LOAN BANKS 11/16/2026 1.61 25,000,000 25,000,000 25,000,000 22,268,250 Federal Agencies 313									· · · · · · · · · · · · · · · · · · ·
Federal Agencies 3130ANTG5 FEDERAL HOME LOAN BANKS 8/10/2026 1.05 25,000,000 25,000,000 21,955,725 Federal Agencies 3130APG77 FEDERAL HOME LOAN BANKS 9/3/2026 1.08 25,000,000 25,000,000 25,000,000 21,933,350 Federal Agencies 3130APG77 FEDERAL HOME LOAN BANKS 9/3/2026 1.08 25,000,000 25,000,000 25,000,000 21,933,350 Federal Agencies 3130APG77 FEDERAL HOME LOAN BANKS 9/3/2026 1.08 25,000,000 25,000,000 25,000,000 21,933,350 Federal Agencies 3130APG77 FEDERAL HOME LOAN BANKS 9/3/2026 1.08 25,000,000 25,000,000 25,000,000 21,933,350 Federal Agencies 3130APG77 FEDERAL HOME LOAN BANKS 9/3/2026 1.08 25,000,000 25,000,000 25,000,000 21,933,350 Federal Agencies 3130APG77 FEDERAL HOME LOAN BANKS 9/3/2026 1.08 25,000,000 25,000,000 25,000,000 21,933,350 Federal Agencies 3130APG77 FEDERAL HOME LOAN BANKS 10/19/2026 1.43 25,000,000 25,000,000 25,000,000 22,168,375 Federal Agencies 3130APG70 FEDERAL HOME LOAN BANKS 10/19/2026 1.43 25,000,000 25,000,000 25,000,000 22,168,375 Federal Agencies 3130APG71 FEDERAL HOME LOAN BANKS 10/19/2026 1.43 25,000,000 25,000,000 25,000,000 22,168,375 Federal Agencies 3130AQ7L1 FEDERAL HOME LOAN BANKS 11/16/2026 1.43 25,000,000 25,000,000 25,000,000 22,269,250 Federal Agencies 3130AQ7L1 FEDERAL HOME LOAN BANKS 11/16/2026 1.61 25,000,000 25,000,000 25,000,000 22,269,250 Federal Agencies 3130AQ7L1 FEDERAL HOME LOAN BANKS 11/16/2026 1.61 25,000,000 25,000,000 25,000,000 22,269,250 Federal Agencies 3130AQ7L1 FEDERAL HOME LOAN BANKS 11/16/2026 1.61 25,000,000 25,000,000 25,000,000 22,269,250 Federal Agencies 3130AQ7L1 FEDERAL HOME LOAN BANKS 11/16/2026 1.61 25,000,000 25,000,000 25,000,000 22,269,250 Federal Agencies 3130AQ7L1 FEDERAL HOME LOAN BANKS 11/16/2026 1.61 25,000,000 25,000,000 25,000,000 22,269,250 Federa						, ,			
Federal Agencies 3130APTG FEDERAL HOME LOAN BANKS 9/3/2026 1.08 25,000,000 25,000,000 21,933,350 Federal Agencies 3130AP6T7 FEDERAL HOME LOAN BANKS 9/3/2026 1.08 25,000,000 25,000,000 25,000,000 21,933,350 Federal Agencies 3130AP6T7 FEDERAL HOME LOAN BANKS 9/3/2026 1.08 25,000,000 25,000,000 25,000,000 21,933,350 Federal Agencies 3130AP6T7 FEDERAL HOME LOAN BANKS 9/3/2026 1.08 25,000,000 25,000,000 25,000,000 21,933,350 Federal Agencies 3130AP6T7 FEDERAL HOME LOAN BANKS 9/3/2026 1.08 25,000,000 25,000,000 25,000,000 21,933,350 Federal Agencies 3130AP6T7 FEDERAL HOME LOAN BANKS 10/19/2026 1.43 25,000,000 25,000,000 25,000,000 22,168,375 Federal Agencies 3130AP70 FEDERAL HOME LOAN BANKS 10/19/2026 1.43 25,000,000 25,000,000 25,000,000 22,168,375 Federal Agencies 3130AP70 FEDERAL HOME LOAN BANKS 10/19/2026 1.43 25,000,000 25,000,000 25,000,000 22,168,375 Federal Agencies 3130AQ7L1 FEDERAL HOME LOAN BANKS 10/19/2026 1.43 25,000,000 25,000,000 25,000,000 22,168,375 Federal Agencies 3130AQ7L1 FEDERAL HOME LOAN BANKS 11/16/2026 1.61 25,000,000 25,000,000 25,000,000 22,269,250 Federal Agencies 3130AQ7L1 FEDERAL HOME LOAN BANKS 11/16/2026 1.61 25,000,000 25,000,000 22,000,000 22,269,250 Federal Agencies 3130AQ7L1 FEDERAL HOME LOAN BANKS 11/16/2026 1.61 25,000,000 25,000,000 22,000,000 22,269,250 Federal Agencies 3130AQ7L1 FEDERAL HOME LOAN BANKS 11/16/2026 1.61 25,000,000 25,000,000 22,269,250 Federal Agencies 3130AQ3495 FEDERAL HOME LOAN BANKS 11/16/2026 1.61 25,000,000 25,000,000 22,269,250 Federal Agencies 3130AQ3495 FEDERAL HOME LOAN BANKS 12/14/2026 1.65 25,000,000 25,000,000 22,264,450 Federal Agencies 3130AQ3495 FEDERAL HOME LOAN BANKS 12/14/2026 1.65 25,000,000 25,000,000 25,000,000 22,264,450 Federal Ag									
Federal Agencies 3130AP6T7 FEDERAL HOME LOAN BANKS 9/3/2026 1.08 25,000,000 25,000,000 25,000,000 21,933,350 Federal Agencies 3130AP6T7 FEDERAL HOME LOAN BANKS 9/3/2026 1.08 25,000,000 25,000,000 25,000,000 21,933,350 Federal Agencies 3130AP6T7 FEDERAL HOME LOAN BANKS 9/3/2026 1.08 25,000,000 25,000,000 25,000,000 21,933,350 Federal Agencies 3130AP6T7 FEDERAL HOME LOAN BANKS 9/3/2026 1.08 25,000,000 25,000,000 25,000,000 22,000,000 21,933,350 Federal Agencies 3130AP6T7 FEDERAL HOME LOAN BANKS 9/3/2026 1.43 25,000,000 25,000,000 25,000,000 22,000,000						, ,			
Federal Agencies 3130AP6T7 FEDERAL HOME LOAN BANKS 9/3/2026 1.08 25,000,000 25,000,000 25,000,000 21,933,350 Federal Agencies 3130AP6T7 FEDERAL HOME LOAN BANKS 9/3/2026 1.08 25,000,000 25,000,000 25,000,000 21,933,350 Federal Agencies 3130AP6T7 FEDERAL HOME LOAN BANKS 9/3/2026 1.08 25,000,000 25,000,000 25,000,000 21,933,350 Federal Agencies 3130AP6T7 FEDERAL HOME LOAN BANKS 9/3/2026 1.08 25,000,000 25,000,000 25,000,000 22,168,375 Federal Agencies 3130AP6T8 FEDERAL HOME LOAN BANKS 10/19/2026 1.43 25,000,000 25,000,000 25,000,000 22,168,375 Federal Agencies 3130AP6T8 FEDERAL HOME LOAN BANKS 10/19/2026 1.43 25,000,000 25,000,000 25,000,000 22,168,375 Federal Agencies 3130AP780 FEDERAL HOME LOAN BANKS 10/19/2026 1.43 25,000,000 25,000,000 25,000,000 22,168,375 Federal Agencies 3130AQ7L1 FEDERAL HOME LOAN BANKS 11/16/2026 1.61 25,000,000 25,000,000 25,000,000 22,269,250 Federal Agencies 3130AQ7L1 FEDERAL HOME LOAN BANKS 11/16/2026 1.61 25,000,000 25,000,000 25,000,000 22,269,250 Federal Agencies 3130AQ7L1 FEDERAL HOME LOAN BANKS 11/16/2026 1.61 25,000,000 25,000,000 25,000,000 22,269,250 Federal Agencies 3130AQ7L1 FEDERAL HOME LOAN BANKS 11/16/2026 1.61 25,000,000 25,000,000 25,000,000 22,269,250 Federal Agencies 3130AQ3/L1 FEDERAL HOME LOAN BANKS 11/16/2026 1.61 25,000,000 25,000,000 25,000,000 22,269,250 Federal Agencies 3130AQ3/L1 FEDERAL HOME LOAN BANKS 11/16/2026 1.61 25,000,000 25,000,000 25,000,000 22,269,250 Federal Agencies 3130AQ3/L1 FEDERAL HOME LOAN BANKS 11/16/2026 1.61 25,000,000 25,000,000 25,000,000 22,264,450 Federal Agencies 3130AB68 FEDERAL HOME LOAN BANKS 12/14/2026 1.65 25,000,000 25,000,000 25,000,000 22,264,450 Federal Agencies 3130AB68 FEDERAL HOME LOAN BANKS 3/8/2027 2.55 25,000,000						, ,		, ,	
Federal Agencies 3130APET7 FEDERAL HOME LOAN BANKS 9/3/2026 1.08 25,000,000 25,000,000 25,000,000 21,933,350 Federal Agencies 3130APPR0 FEDERAL HOME LOAN BANKS 9/3/2026 1.08 25,000,000 25,000,000 25,000,000 21,933,350 Federal Agencies 3130APPR0 FEDERAL HOME LOAN BANKS 10/19/2026 1.43 25,000,000 25,000,000 25,000,000 22,168,375 Federal Agencies 3130APPR0 FEDERAL HOME LOAN BANKS 10/19/2026 1.43 25,000,000 25,000,000 25,000,000 22,168,375 Federal Agencies 3130APPR0 FEDERAL HOME LOAN BANKS 10/19/2026 1.43 25,000,000 25,000,000 25,000,000 22,168,375 Federal Agencies 3130APPR0 FEDERAL HOME LOAN BANKS 10/19/2026 1.43 25,000,000 25,000,000 25,000,000 22,168,375 Federal Agencies 3130AQ7L1 FEDERAL HOME LOAN BANKS 11/16/2026 1.61 25,000,000 25,000,000 25,000,000 22,269,250 Federal Agencies 3130AQ7L1 FEDERAL HOME LOAN BANKS 11/16/2026 1.61 25,000,000 25,000,000 25,000,000 22,269,250 Federal Agencies 3130AQ7L1 FEDERAL HOME LOAN BANKS 11/16/2026 1.61 25,000,000 25,000,000 25,000,000 22,269,250 Federal Agencies 3130AQ3/5 FEDERAL HOME LOAN BANKS 11/16/2026 1.61 25,000,000 25,000,000 25,000,000 22,269,250 Federal Agencies 3130AQ3/5 FEDERAL HOME LOAN BANKS 11/16/2026 1.61 25,000,000 25,000,000 25,000,000 22,269,250 Federal Agencies 3130AQ3/5 FEDERAL HOME LOAN BANKS 11/16/2026 1.61 25,000,000 25,000,000 25,000,000 22,254,450 Federal Agencies 3130AQ3/5 FEDERAL HOME LOAN BANKS 12/14/2026 1.65 25,000,000 25,000,000 25,000,000 22,254,450 Federal Agencies 3130ARB59 FEDERAL HOME LOAN BANKS 3/8/2027 2.35 25,000,000 25,000,000 25,000,000 22,254,450 Federal Agencies 3130ARB59 FEDERAL HOME LOAN BANKS 3/8/2027 2.35 25,000,000 25,000,000 25,000,000 22,254,450 Federal Agencies 3130ARB59 FEDERAL HOME LOAN BANKS 3/8/2027 2.35 25,000,000 25,000,000 25,000,000 22,						, ,		, ,	
Federal Agencies 3130APRTO FEDERAL HOME LOAN BANKS 9/3/2026 1.08 25,000,000 25,000,000 25,000,000 22,000,000 22,168,375						, ,	, ,		, ,
Federal Agencies 3130APPR0 FEDERAL HOME LOAN BANKS 10/19/2026 1.43 25,000,000 25,000,000 25,000,000 22,168,375									
Federal Agencies 3130APPR0 FEDERAL HOME LOAN BANKS 10/19/2026 1.43 25,000,000 25,000,000 22,000,000 22,168,375								, ,	
Federal Agencies 3130APPR0 FEDERAL HOME LOAN BANKS 10/19/2026 1.43 25,000,000 25,000,000 25,000,000 22,168,375							, ,		
Federal Agencies 3130APPR0 FEDERAL HOME LOAN BANKS 10/19/2026 1.43 25,000,000 25,000,000 25,000,000 22,168,375 Federal Agencies 3130AQ7L1 FEDERAL HOME LOAN BANKS 11/16/2026 1.61 25,000,000 25,000,000 25,000,000 22,269,250 Federal Agencies 3130AQ7L1 FEDERAL HOME LOAN BANKS 11/16/2026 1.61 25,000,000 25,000,000 25,000,000 22,269,250 Federal Agencies 3130AQ7L1 FEDERAL HOME LOAN BANKS 11/16/2026 1.61 25,000,000 25,000,000 25,000,000 22,269,250 Federal Agencies 3130AQ395 FEDERAL HOME LOAN BANKS 11/16/2026 1.61 25,000,000 25,000,000 25,000,000 22,269,250 Federal Agencies 3130AQ395 FEDERAL HOME LOAN BANKS 12/14/2026 1.65 25,000,000 25,000,000 25,000,000 22,264,450 Federal Agencies 3130AQ395 FEDERAL HOME LOAN BANKS 12/14/2026 1.65 25,000,000 25,000,000 25,000,000 22,254,450 Federal Agencies 3130AQ395 FEDERAL HOME LOAN BANKS 12/14/2026 1.65 25,000,000 25,000,000 25,000,000 22,254,450 Federal Agencies 3130AQ395 FEDERAL HOME LOAN BANKS 12/14/2026 1.65 25,000,000 25,000,000 25,000,000 22,254,450 Federal Agencies 3130ACB39 FEDERAL HOME LOAN BANKS 12/14/2026 1.65 25,000,000 25,000,000 25,000,000 22,254,450 Federal Agencies 3130ACB39 FEDERAL HOME LOAN BANKS 3/8/2027 2.35 25,000,000 25,000,000 25,000,000 22,843,675 Federal Agencies 3130ACB39 FEDERAL HOME LOAN BANKS 3/8/2027 2.35 25,000,000 25,000,000 25,000,000 22,843,675 Federal Agencies 3130ACB39 FEDERAL HOME LOAN BANKS 3/8/2027 2.35 25,000,000 25,000,000 25,000,000 22,843,675 Federal Agencies 3130ACB39 FEDERAL HOME LOAN BANKS 3/8/2027 2.35 25,000,000 25,000,000 25,000,000 22,843,675 Federal Agencies 3133ENTS9 FEDERAL FARM CREDIT BANKS FU 4/5/2027 2.60 24,000,000 24,377,010 24,391,095 22,735,706 Federal Agencies 3133ENTS9 FEDERAL FARM CREDIT BANKS FU 4/5/2027 2.60 24,500,000 24,826,446 23,199,0						, ,	, ,	, ,	, ,
Federal Agencies 3130AQ7L1 FEDERAL HOME LOAN BANKS 11/16/2026 1.61 25,000,000 25,000,000 25,000,000 22,269,250 Federal Agencies 3130AQ7L1 FEDERAL HOME LOAN BANKS 11/16/2026 1.61 25,000,000 25,000,000 25,000,000 22,269,250 Federal Agencies 3130AQ7L1 FEDERAL HOME LOAN BANKS 11/16/2026 1.61 25,000,000 25,000,000 25,000,000 22,269,250 Federal Agencies 3130AQJ95 FEDERAL HOME LOAN BANKS 11/16/2026 1.61 25,000,000 25,000,000 25,000,000 22,269,250 Federal Agencies 3130AQJ95 FEDERAL HOME LOAN BANKS 12/14/2026 1.65 25,000,000 25,000,000 25,000,000 22,254,450 Federal Agencies 3130AQJ95 FEDERAL HOME LOAN BANKS 12/14/2026 1.65 25,000,000 25,000,000 25,000,000 22,254,450 Federal Agencies 3130ARB59 FEDERAL HOME LOAN BANKS 3/14/2026 1.65 25,000,000 25,000,000 25,000,000 22,254,450 Federal Agencies 3130ARB59	J					, ,	, ,	, ,	
Federal Agencies 3130AQ7L1 FEDERAL HOME LOAN BANKS 11/16/2026 1.61 25,000,000 25,000,000 25,000,000 22,269,250 Federal Agencies 3130AQ7L1 FEDERAL HOME LOAN BANKS 11/16/2026 1.61 25,000,000 25,000,000 25,000,000 22,269,250 Federal Agencies 3130AQ715 FEDERAL HOME LOAN BANKS 11/16/2026 1.61 25,000,000 25,000,000 25,000,000 25,000,000 22,269,250 Federal Agencies 3130AQJ95 FEDERAL HOME LOAN BANKS 12/14/2026 1.65 25,000,000 25,000,000 25,000,000 22,254,450 Federal Agencies 3130AQJ95 FEDERAL HOME LOAN BANKS 12/14/2026 1.65 25,000,000 25,000,000 25,000,000 22,504,450 Federal Agencies 3130AQJ95 FEDERAL HOME LOAN BANKS 12/14/2026 1.65 25,000,000 25,000,000 25,000,000 22,254,450 Federal Agencies 3130ARB59 FEDERAL HOME LOAN BANKS 3/8/2027 2.35 25,000,000 25,000,000 25,000,000 25,000,000 22,843,675	U					, ,	, ,	, ,	, ,
Federal Agencies 3130AQ7L1 FEDERAL HOME LOAN BANKS 11/16/2026 1.61 25,000,000 25,000,000 25,000,000 22,269,250	0					, ,	, ,	, ,	, ,
Federal Agencies 3130AQ7L1 FEDERAL HOME LOAN BANKS 11/16/2026 1.61 25,000,000 25,000,000 25,000,000 22,269,250 Federal Agencies 3130AQJ95 FEDERAL HOME LOAN BANKS 12/14/2026 1.65 25,000,000 25,000,000 25,000,000 22,254,450 Federal Agencies 3130AQJ95 FEDERAL HOME LOAN BANKS 12/14/2026 1.65 25,000,000 25,000,000 25,000,000 22,254,450 Federal Agencies 3130AQJ95 FEDERAL HOME LOAN BANKS 12/14/2026 1.65 25,000,000 25,000,000 25,000,000 22,254,450 Federal Agencies 3130ARB59 FEDERAL HOME LOAN BANKS 12/14/2026 1.65 25,000,000 25,000,000 25,000,000 22,254,450 Federal Agencies 3130ARB59 FEDERAL HOME LOAN BANKS 3/8/2027 2.35 25,000,000 25,000,000 25,000,000 22,843,675 Federal Agencies 3130ARB59 FEDERAL HOME LOAN BANKS 3/8/2027 2.35 25,000,000 25,000,000 25,000,000 22,843,675 Federal Agencies 3133ENRD4 <td></td> <td></td> <td></td> <td></td> <td></td> <td>, ,</td> <td>, ,</td> <td>, ,</td> <td>, ,</td>						, ,	, ,	, ,	, ,
Federal Agencies 3130AQJ95 FEDERAL HOME LOAN BANKS 12/14/2026 1.65 25,000,000 25,000,000 25,000,000 22,254,450 Federal Agencies 3130AQJ95 FEDERAL HOME LOAN BANKS 12/14/2026 1.65 25,000,000 25,000,000 25,000,000 22,254,450 Federal Agencies 3130AQJ95 FEDERAL HOME LOAN BANKS 12/14/2026 1.65 25,000,000 25,000,000 25,000,000 22,254,450 Federal Agencies 3130ARB59 FEDERAL HOME LOAN BANKS 12/14/2026 1.65 25,000,000 25,000,000 22,000,000 22,254,450 Federal Agencies 3130ARB59 FEDERAL HOME LOAN BANKS 3/8/2027 2.35 25,000,000 25,000,000 25,000,000 22,843,675 Federal Agencies 3130ARB59 FEDERAL HOME LOAN BANKS 3/8/2027 2.35 25,000,000 25,000,000 22,843,675 Federal Agencies 3130ARB59 FEDERAL HOME LOAN BANKS 3/8/2027 2.35 25,000,000 25,000,000 22,000,000 22,843,675 Federal Agencies 3133ENRD4 FEDERAL HOME LO						, ,	, ,	, ,	
Federal Agencies 3130AQJ95 FEDERAL HOME LOAN BANKS 12/14/2026 1.65 25,000,000 25,000,000 25,000,000 22,254,450 Federal Agencies 3130AQJ95 FEDERAL HOME LOAN BANKS 12/14/2026 1.65 25,000,000 25,000,000 25,000,000 22,254,450 Federal Agencies 3130ARB59 FEDERAL HOME LOAN BANKS 12/14/2026 1.65 25,000,000 25,000,000 25,000,000 25,000,000 25,000,000 22,254,450 Federal Agencies 3130ARB59 FEDERAL HOME LOAN BANKS 3/8/2027 2.35 25,000,000 25,000,000 25,000,000 25,000,000 22,843,675 Federal Agencies 3130ARB59 FEDERAL HOME LOAN BANKS 3/8/2027 2.35 25,000,000 25,000,000 25,000,000 22,843,675 Federal Agencies 3130ARB59 FEDERAL HOME LOAN BANKS 3/8/2027 2.35 25,000,000 25,000,000 25,000,000 22,843,675 Federal Agencies 3133ENRD4 FEDERAL HOME LOAN BANKS 3/8/2027 2.35 25,000,000 25,000,000 25,000,000 22,843,675 <td></td> <td></td> <td></td> <td></td> <td></td> <td>, ,</td> <td></td> <td>, ,</td> <td></td>						, ,		, ,	
Federal Agencies 3130AQJ95 FEDERAL HOME LOAN BANKS 12/14/2026 1.65 25,000,000 25,000,000 25,000,000 22,254,450 Federal Agencies 3130AQJ95 FEDERAL HOME LOAN BANKS 12/14/2026 1.65 25,000,000 25,000,000 25,000,000 22,254,450 Federal Agencies 3130ARB59 FEDERAL HOME LOAN BANKS 3/8/2027 2.35 25,000,000 25,000,000 25,000,000 22,843,675 Federal Agencies 3130ARB59 FEDERAL HOME LOAN BANKS 3/8/2027 2.35 25,000,000 25,000,000 25,000,000 22,843,675 Federal Agencies 3130ARB59 FEDERAL HOME LOAN BANKS 3/8/2027 2.35 25,000,000 25,000,000 25,000,000 22,843,675 Federal Agencies 3130ARB59 FEDERAL HOME LOAN BANKS 3/8/2027 2.35 25,000,000 25,000,000 25,000,000 22,843,675 Federal Agencies 3133ENTS9 FEDERAL FARM CREDIT BANKS FU 3/10/2027 1.68 48,573,000 47,432,020 47,576,210 43,370,395 Federal Agencies 3133ENTS9 <td></td> <td></td> <td></td> <td></td> <td></td> <td></td> <td></td> <td></td> <td></td>									
Federal Agencies 3130AQJ95 FEDERAL HOME LOAN BANKS 12/14/2026 1.65 25,000,000 25,000,000 25,000,000 25,000,000 22,504,450 Federal Agencies 3130ARB59 FEDERAL HOME LOAN BANKS 3/8/2027 2.35 25,000,000 25,000,000 25,000,000 25,000,000 22,843,675 Federal Agencies 3130ARB59 FEDERAL HOME LOAN BANKS 3/8/2027 2.35 25,000,000 25,000,000 25,000,000 25,000,000 22,843,675 Federal Agencies 3130ARB59 FEDERAL HOME LOAN BANKS 3/8/2027 2.35 25,000,000 25,000,000 25,000,000 22,843,675 Federal Agencies 3133ENR59 FEDERAL HOME LOAN BANKS 3/8/2027 2.35 25,000,000 25,000,000 25,000,000 22,843,675 Federal Agencies 3133ENRD4 FEDERAL FARM CREDIT BANKS FU 3/10/2027 1.68 48,573,000 47,432,020 47,576,210 43,370,395 Federal Agencies 3133ENTS9 FEDERAL FARM CREDIT BANKS FU 4/5/2027 2.60 22,500,000 22,392,338 22,404,667 20,879									
Federal Agencies 3130ARB59 FEDERAL HOME LOAN BANKS 3/8/2027 2.35 25,000,000 25,000,000 25,000,000 25,000,000 22,843,675 Federal Agencies 3130ARB59 FEDERAL HOME LOAN BANKS 3/8/2027 2.35 25,000,000 25,000,000 25,000,000 22,843,675 Federal Agencies 3130ARB59 FEDERAL HOME LOAN BANKS 3/8/2027 2.35 25,000,000 25,000,000 25,000,000 22,843,675 Federal Agencies 3133ENRD9 FEDERAL HOME LOAN BANKS 3/8/2027 2.35 25,000,000 25,000,000 25,000,000 22,843,675 Federal Agencies 3133ENRD4 FEDERAL FARM CREDIT BANKS FU 3/10/2027 1.68 48,573,000 47,432,020 47,576,210 43,370,395 Federal Agencies 3133ENTS9 FEDERAL FARM CREDIT BANKS FU 4/5/2027 2.60 22,500,000 22,392,338 22,404,667 20,879,730 Federal Agencies 3133ENTS9 FEDERAL FARM CREDIT BANKS FU 4/5/2027 2.60 24,500,000 24,377,010 24,391,095 22,735,706 Federal Agen						, ,		, ,	
Federal Agencies 3130ARB59 FEDERAL HOME LOAN BANKS 3/8/2027 2.35 25,000,000 25,000,000 25,000,000 25,000,000 22,843,675 Federal Agencies 3130ARB59 FEDERAL HOME LOAN BANKS 3/8/2027 2.35 25,000,000 25,000,000 25,000,000 22,843,675 Federal Agencies 3133ENRD4 FEDERAL HOME LOAN BANKS 3/8/2027 2.35 25,000,000 25,000,000 25,000,000 22,843,675 Federal Agencies 3133ENRD4 FEDERAL FARM CREDIT BANKS FU 3/10/2027 1.68 48,573,000 47,432,020 47,576,210 43,370,395 Federal Agencies 3133ENTS9 FEDERAL FARM CREDIT BANKS FU 4/5/2027 2.60 22,500,000 22,392,338 22,404,667 20,879,730 Federal Agencies 3133ENTS9 FEDERAL FARM CREDIT BANKS FU 4/5/2027 2.60 24,500,000 24,377,010 24,391,095 22,735,706 Federal Agencies 3133ENTS9 FEDERAL FARM CREDIT BANKS FU 4/5/2027 2.60 25,000,000 24,804,000 24,826,446 23,199,700 Federal						, ,		, ,	, ,
Federal Agencies 3130ARB59 FEDERAL HOME LOAN BANKS 3/8/2027 2.35 25,000,000 25,000,000 25,000,000 25,000,000 22,843,675 Federal Agencies 3130ARB59 FEDERAL HOME LOAN BANKS 3/8/2027 2.35 25,000,000 25,000,000 25,000,000 22,843,675 Federal Agencies 3133ENRD4 FEDERAL FARM CREDIT BANKS FU 3/10/2027 1.68 48,573,000 47,432,020 47,576,210 43,370,395 Federal Agencies 3133ENTS9 FEDERAL FARM CREDIT BANKS FU 4/5/2027 2.60 22,500,000 22,392,338 22,404,667 20,879,730 Federal Agencies 3133ENTS9 FEDERAL FARM CREDIT BANKS FU 4/5/2027 2.60 24,500,000 24,377,010 24,391,095 22,735,706 Federal Agencies 3133ENTS9 FEDERAL FARM CREDIT BANKS FU 4/5/2027 2.60 25,000,000 24,377,010 24,391,095 22,735,706 Federal Agencies 3133ENTS9 FEDERAL FARM CREDIT BANKS FU 4/5/2027 2.60 25,000,000 24,804,000 24,826,446 23,199,700 Fe			FEDERAL HOME LOAN BANKS	3/8/2027		25,000,000	25,000,000	25,000,000	22,843,675
Federal Agencies 3130ARB59 FEDERAL HOME LOAN BANKS 3/8/2027 2.35 25,000,000 25,000,000 25,000,000 25,000,000 22,843,675 Federal Agencies 3133ENRD4 FEDERAL FARM CREDIT BANKS FU 3/10/2027 1.68 48,573,000 47,432,020 47,576,210 43,370,395 Federal Agencies 3133ENTS9 FEDERAL FARM CREDIT BANKS FU 4/5/2027 2.60 22,500,000 22,392,338 22,404,667 20,879,730 Federal Agencies 3133ENTS9 FEDERAL FARM CREDIT BANKS FU 4/5/2027 2.60 24,500,000 24,377,010 24,391,095 22,735,706 Federal Agencies 3133ENTS9 FEDERAL FARM CREDIT BANKS FU 4/5/2027 2.60 25,000,000 24,804,000 24,826,446 23,199,700 Federal Agencies 3130ASGU7 FEDERAL HOME LOAN BANKS 6/11/2027 3.50 10,000,000 10,173,583 10,133,190 9,624,690 Federal Agencies 3130ASGU7 FEDERAL HOME LOAN BANKS 6/11/2027 3.50 12,375,000 12,592,532 12,542,386 11,910,554 Federa	Federal Agencies		FEDERAL HOME LOAN BANKS			25,000,000	25,000,000		22,843,675
Federal Agencies 3133ENRD4 FEDERAL FARM CREDIT BANKS FU 4/5/2027 3/10/2027 1.68 48,573,000 47,432,020 47,576,210 43,370,395 Federal Agencies 3133ENTS9 FEDERAL FARM CREDIT BANKS FU 4/5/2027 2.60 22,500,000 22,392,338 22,404,667 20,879,730 Federal Agencies 3133ENTS9 FEDERAL FARM CREDIT BANKS FU 4/5/2027 2.60 24,500,000 24,377,010 24,391,095 22,735,706 Federal Agencies 3130ASGU7 FEDERAL FARM CREDIT BANKS FU 4/5/2027 2.60 25,000,000 24,804,000 24,826,446 23,199,700 Federal Agencies 3130ASGU7 FEDERAL HOME LOAN BANKS 6/11/2027 3.50 10,000,000 10,173,583 10,133,190 9,624,690 Federal Agencies 3130ASGU7 FEDERAL HOME LOAN BANKS 6/11/2027 3.50 12,375,000 12,592,532 12,542,386 11,910,554 Federal Agencies 3133ENZK9 FEDERAL FARM CREDIT BANKS FU 6/28/2027 3.50 21,725,000 22,088,363 21,999,582 20,909,639 Federal Agencies 3133ENZK9 FEDERAL FARM CREDIT BANKS		3130ARB59	FEDERAL HOME LOAN BANKS	3/8/2027	2.35			25,000,000	22,843,675
Federal Agencies 3133ENTS9 FEDERAL FARM CREDIT BANKS FU 4/5/2027 2.60 22,500,000 22,392,338 22,404,667 20,879,730 Federal Agencies 3133ENTS9 FEDERAL FARM CREDIT BANKS FU 4/5/2027 2.60 24,500,000 24,377,010 24,391,095 22,735,706 Federal Agencies 3133ENTS9 FEDERAL FARM CREDIT BANKS FU 4/5/2027 2.60 25,000,000 24,804,000 24,826,446 23,199,700 Federal Agencies 3130ASGU7 FEDERAL HOME LOAN BANKS 6/11/2027 3.50 10,000,000 10,173,583 10,133,190 9,624,690 Federal Agencies 3130ASGU7 FEDERAL HOME LOAN BANKS 6/11/2027 3.50 12,375,000 12,592,532 12,542,386 11,910,554 Federal Agencies 3130ASGU7 FEDERAL HOME LOAN BANKS 6/11/2027 3.50 21,725,000 22,088,363 21,999,582 20,909,639 Federal Agencies 3133ENZK9 FEDERAL FARM CREDIT BANKS FU 6/28/2027 3.24 27,865,000 28,121,637 28,083,994 26,507,250	Federal Agencies	3130ARB59	FEDERAL HOME LOAN BANKS	3/8/2027	2.35	25,000,000	25,000,000	25,000,000	22,843,675
Federal Agencies 3133ENTS9 FEDERAL FARM CREDIT BANKS FU 4/5/2027 2.60 24,500,000 24,377,010 24,391,095 22,735,706 Federal Agencies 3133ENTS9 FEDERAL FARM CREDIT BANKS FU 4/5/2027 2.60 25,000,000 24,804,000 24,826,446 23,199,700 Federal Agencies 3130ASGU7 FEDERAL HOME LOAN BANKS 6/11/2027 3.50 10,000,000 10,173,583 10,133,190 9,624,690 Federal Agencies 3130ASGU7 FEDERAL HOME LOAN BANKS 6/11/2027 3.50 12,375,000 12,592,532 12,542,386 11,910,554 Federal Agencies 3130ASGU7 FEDERAL HOME LOAN BANKS 6/11/2027 3.50 21,725,000 22,088,363 21,999,582 20,909,639 Federal Agencies 3133ENZK9 FEDERAL FARM CREDIT BANKS FU 6/28/2027 3.24 27,865,000 28,121,637 28,083,994 26,507,250	Federal Agencies	3133ENRD4	FEDERAL FARM CREDIT BANKS FU	3/10/2027	1.68	48,573,000	47,432,020	47,576,210	43,370,395
Federal Agencies 3133ENTS9 FEDERAL FARM CREDIT BANKS FU 4/5/2027 2.60 25,000,000 24,804,000 24,826,446 23,199,700 Federal Agencies 3130ASGU7 FEDERAL HOME LOAN BANKS 6/11/2027 3.50 10,000,000 10,173,583 10,133,190 9,624,690 Federal Agencies 3130ASGU7 FEDERAL HOME LOAN BANKS 6/11/2027 3.50 12,375,000 12,592,532 12,542,386 11,910,554 Federal Agencies 3130ASGU7 FEDERAL HOME LOAN BANKS 6/11/2027 3.50 21,725,000 22,088,363 21,999,582 20,909,639 Federal Agencies 3133ENZK9 FEDERAL FARM CREDIT BANKS FU 6/28/2027 3.24 27,865,000 28,121,637 28,083,994 26,507,250	Federal Agencies	3133ENTS9	FEDERAL FARM CREDIT BANKS FU	4/5/2027	2.60	22,500,000	22,392,338	22,404,667	20,879,730
Federal Agencies 3130ASGU7 FEDERAL HOME LOAN BANKS 6/11/2027 3.50 10,000,000 10,173,583 10,133,190 9,624,690 Federal Agencies 3130ASGU7 FEDERAL HOME LOAN BANKS 6/11/2027 3.50 12,375,000 12,592,532 12,542,386 11,910,554 Federal Agencies 3130ASGU7 FEDERAL HOME LOAN BANKS 6/11/2027 3.50 21,725,000 22,088,363 21,999,582 20,909,639 Federal Agencies 3133ENZK9 FEDERAL FARM CREDIT BANKS FU 6/28/2027 3.24 27,865,000 28,121,637 28,083,994 26,507,250		3133ENTS9	FEDERAL FARM CREDIT BANKS FU	4/5/2027	2.60	24,500,000	24,377,010	24,391,095	22,735,706
Federal Agencies 3130ASGU7 FEDERAL HOME LOAN BANKS 6/11/2027 3.50 10,000,000 10,173,583 10,133,190 9,624,690 Federal Agencies 3130ASGU7 FEDERAL HOME LOAN BANKS 6/11/2027 3.50 12,375,000 12,592,532 12,542,386 11,910,554 Federal Agencies 3130ASGU7 FEDERAL HOME LOAN BANKS 6/11/2027 3.50 21,725,000 22,088,363 21,999,582 20,909,639 Federal Agencies 3133ENZK9 FEDERAL FARM CREDIT BANKS FU 6/28/2027 3.24 27,865,000 28,121,637 28,083,994 26,507,250	Federal Agencies	3133ENTS9	FEDERAL FARM CREDIT BANKS FU	4/5/2027	2.60	25,000,000	24,804,000	24,826,446	23,199,700
Federal Agencies 3130ASGU7 FEDERAL HOME LOAN BANKS 6/11/2027 3.50 21,725,000 22,088,363 21,999,582 20,909,639 Federal Agencies 3133ENZK9 FEDERAL FARM CREDIT BANKS FU 6/28/2027 3.24 27,865,000 28,121,637 28,083,994 26,507,250	Federal Agencies	3130ASGU7	FEDERAL HOME LOAN BANKS	6/11/2027	3.50	10,000,000	10,173,583	10,133,190	9,624,690
Federal Agencies 3130ASGU7 FEDERAL HOME LOAN BANKS 6/11/2027 3.50 21,725,000 22,088,363 21,999,582 20,909,639 Federal Agencies 3133ENZK9 FEDERAL FARM CREDIT BANKS FU 6/28/2027 3.24 27,865,000 28,121,637 28,083,994 26,507,250	Federal Agencies	3130ASGU7	FEDERAL HOME LOAN BANKS	6/11/2027	3.50	12,375,000	12,592,532	12,542,386	11,910,554
Federal Agencies 3133ENZK9 FEDERAL FARM CREDIT BANKS FU 6/28/2027 3.24 27,865,000 28,121,637 28,083,994 26,507,250		3130ASGU7	FEDERAL HOME LOAN BANKS	6/11/2027	3.50	21,725,000	22,088,363	21,999,582	20,909,639
	Subtotals				1.35				4,849,010,051

Investment Inventory

			Moturity				A ma a utima d	
	OLIGIP	1 N	<u>Maturity</u>		5 V.	5 1 1 1 1	Amortized	
Type of Investment	CUSIP	Issuer Name	Date	Coupon	Par Value	Book Value	Book Value	Market Value
Public Time Deposits	PPFT6Q6D2	Bank of San Francisco	12/5/2022	1.64 \$				
Public Time Deposits	PPFR6ZB99		12/19/2022	2.39	10,000,000	10,000,000	10,000,000	10,000,000
Public Time Deposits	PPFQECA11	Bridge Bank	3/20/2023	3.57	10,000,000	10,000,000	10,000,000	10,000,000
Subtotals				2.53 \$	30,000,000	\$ 30,000,000	\$ 30,000,000 \$	30,000,000
Negotiable CDs	65602YZ94	Norinchukin Bank - New York Branch	11/23/2022	3.57 \$	50,000,000	\$ 50,000,000	\$ 50,000,000 \$	49,999,900
Negotiable CDs	78012U2E4	Royal Bank of Canada New York Bran	12/2/2022	0.48	50,000,000	50,000,000	50,000,000	49,852,750
Negotiable CDs	89114WM36	Toronto-Dominion Bank - New York Br		0.48	50,000,000	50,000,000	50,000,000	49,852,750
Negotiable CDs	06367CPS0	Bank of Montreal - Chicago Branch	12/7/2022	0.52	50,000,000	50,000,000	50,000,000	49,832,200
Negotiable CDs	89114WP58	Toronto-Dominion Bank - New York Br		0.57	10,000,000	10,000,000	10,000,000	9,941,460
Negotiable CDs	89114WP58	Toronto-Dominion Bank - New York Br		0.57	50,000,000	50,000,000	50,000,000	49,707,300
Negotiable CDs	89114WWV3		1/4/2023	2.26	50,000,000	50,000,000	50,000,000	49,827,550
Negotiable CDs	06367CTW7	Bank of Montreal - Chicago Branch	1/13/2023	1.92	50,000,000	50,000,000	50,000,000	49,760,250
Negotiable CDs	89114WU94	Toronto-Dominion Bank - New York Br		1.92	50,000,000	50,000,000	50,000,000	49,760,250
Negotiable CDs	06367CUZ8	Bank of Montreal - Chicago Branch	1/18/2023	2.28	50,000,000	50,000,000	50,000,000	49,778,200
Negotiable CDs	89114WWX9	Toronto-Dominion Bank - New York Br		2.36	50,000,000	50,000,000	50,000,000	49,763,750
Negotiable CDs	78012U5C5	Royal Bank of Canada New York Bran	1/27/2023	2.00	50,000,000	50,000,000	50,000,000	49,708,600
Negotiable CDs	06367CSR9	Bank of Montreal - Chicago Branch	1/30/2023	1.18	50.000.000	50,000,000	50.000.000	49,594,350
Negotiable CDs	89114WQL2	Toronto-Dominion Bank - New York Br		0.95	50.000.000	50,000,000	50,000,000	49,566,100
Negotiable CDs	06367CSM0	Bank of Montreal - Chicago Branch	2/13/2023	1.35	50,000,000	50,000,000	50,000,000	49,539,900
Negotiable CDs	89114WRW7			1.35	50,000,000	50,000,000	50.000.000	49,539,900
Negotiable CDs	89114WUU7	Toronto-Dominion Bank - New York Br		2.16	50,000,000	50,000,000	50.000.000	49,539,900
Negotiable CDs	89114WUU7	Toronto-Dominion Bank - New York Br		2.16	50,000,000	50,000,000	50,000,000	49,590,750
Negotiable CDs	06367CV46	Bank of Montreal - Chicago Branch	3/27/2023	2.10	50,000,000	50,000,000	50.000.000	49,552,100
Negotiable CDs	78012U5Z4	Royal Bank of Canada New York Branch		2.58	50,000,000	50,000,000	50,000,000	49,532,100
Negotiable CDs	78012U5Z4 78012U6W0	Royal Bank of Canada New York Bran	6/15/2023	2.56 3.71	50,000,000	50,000,000	50,000,000	49,546,650
0		,	6/15/2023		, ,	, ,		, ,
Negotiable CDs	78012U7H2	Royal Bank of Canada New York Bran		3.68	50,000,000	50,000,000	50,000,000	49,551,550
Negotiable CDs	89115B3A6	Toronto-Dominion Bank - New York Br	6/15/2023	3.60	50,000,000	50,000,000	50,000,000	49,528,650
Negotiable CDs	89115B3A6	Toronto-Dominion Bank - New York Br		3.60	50,000,000	50,000,000	50,000,000	49,528,650
Negotiable CDs	06367CX51	Bank of Montreal - Chicago Branch	6/30/2023	3.92	50,000,000	50,000,000	50,000,000	49,583,150
Negotiable CDs	89115BAW0	Toronto-Dominion Bank - New York Br		3.90	50,000,000	50,000,000	50,000,000	49,576,350
Negotiable CDs	06367CWT0	Bank of Montreal - Chicago Branch	7/3/2023	3.75	50,000,000	50,000,000	50,000,000	49,515,900
Negotiable CDs	06367CXA0	Bank of Montreal - Chicago Branch	7/3/2023	3.84	50,000,000	50,000,000	50,000,000	49,547,700
Negotiable CDs	06417MB87	Bank of Nova Scotia - Houston Branch	7/3/2023	3.73	50,000,000	50,000,000	50,000,000	49,512,950
Negotiable CDs	78015J3N5	Royal Bank of Canada New York Bran	7/3/2023	3.73	50,000,000	50,000,000	50,000,000	49,509,400
Negotiable CDs	78015JAJ6	Royal Bank of Canada New York Bran	7/3/2023	4.02	50,000,000	50,000,000	50,000,000	49,608,350
Negotiable CDs	06367CXR3	Bank of Montreal - Chicago Branch	8/28/2023	4.23	50,000,000	50,000,000	50,000,000	49,500,800
Negotiable CDs	78015JFJ1	Royal Bank of Canada New York Bran	9/20/2023	4.75	50,000,000	50,000,000	50,000,000	49,627,800
Negotiable CDs	06367CY27	Bank of Montreal - Chicago Branch	9/22/2023	4.80	50,000,000	50,000,000	50,000,000	49,680,200
Negotiable CDs	78015JHJ9	Royal Bank of Canada New York Bran	9/22/2023	4.81	50,000,000	50,000,000	50,000,000	49,683,550
Negotiable CDs	06367CXX0	Bank of Montreal - Chicago Branch	9/25/2023	4.82	50,000,000	50,000,000	50,000,000	49,680,100
Negotiable CDs	78015JH67	Royal Bank of Canada New York Bran-	9/25/2023	4.76	50,000,000	50,000,000	50,000,000	49,654,150
Negotiable CDs	06367CYA9	Bank of Montreal - Chicago Branch	10/6/2023	4.97	50,000,000	50,000,000	50,000,000	49,694,800
Subtotals				2.89 \$	1,860,000,000	\$ 1,860,000,000	\$ 1,860,000,000 \$	1,846,850,960

Investment Inventory

			<u>Maturity</u>					<u>Amortized</u>		
Type of Investment	CUSIP	Issuer Name	Date	Coupon	Par Value	Book Valu	е	Book Value		Market Value
Commercial Paper	89233HL28	Toyota Motor Credit Corporation	11/2/2022	0.00 \$	50,000,000	\$ 49,586,667	\$	49,996,556	\$	49,990,350
Commercial Paper	62479ML76	MUFG Bank - New York Branch	11/7/2022	0.00	50,000,000	49,790,458		49,973,250		49,968,850
Commercial Paper	89233HL77	Toyota Motor Credit Corporation	11/7/2022	0.00	50,000,000	49,571,167		49,979,250		49,966,100
Commercial Paper	62479MLM3	MUFG Bank - New York Branch	11/21/2022	0.00	50,000,000	49,810,000)	49,905,000		49,894,600
Commercial Paper	62479MLM3	MUFG Bank - New York Branch	11/21/2022	0.00	50,000,000	49,837,292		49,901,389		49,894,600
Commercial Paper	89233HTW4	Toyota Motor Credit Corporation	6/30/2023	0.00	50,000,000	48,301,250)	48,483,708		48,460,150
Subtotals		,		0.00 \$	300,000,000	\$ 296,896,833	\$	298,239,153	\$	298,174,650
	0004011740	D. ((D)() 0 T T (N)D (N)OT	4.4.4.6000		000 045 400		_	000 045 400		000 015 100
Money Market Funds	09248U718	BLKRK LQ:T-FUND INSTL	11/1/2022	3.55 \$,,			206,815,199	\$	206,815,199
Money Market Funds	262006208	DREYFUS GVT CSH MGT INST	11/1/2022	3.56	15,097,588	15,097,588		15,097,588		15,097,588
Money Market Funds	31607A703	FIDELITY IMM:GOVT INSTL	11/1/2022	3.53	11,501,052	11,501,052		11,501,052		11,501,052
Money Market Funds	608919718	FEDERATED HRMS GV O PRMR	11/1/2022	3.59	501,104,979	501,104,979		501,104,979		501,104,979
Money Market Funds	61747C319	MORG STAN I LQ:GV IMP	11/1/2022	0.00	51,373,444	51,373,444		51,373,444		51,373,444
Money Market Funds	85749T517	SS INST INV:US GV MM OPP	11/1/2022	3.60	503,804,875	503,804,875		503,804,875		503,804,875
Subtotals				3.44 \$	1,289,697,137	\$ 1,289,697,137	\$	1,289,697,137	\$	1,289,697,137
Supranationals	459058JV6	INTERNATIONAL BANK FOR RECON	4/20/2023	0.13 \$	100,000,000	\$ 99,793,000	\$	99,951,795	\$	98,005,200
Supranationals	4581X0CC0	INTER-AMERICAN DEVELOPMENT E		3.00	25,756,000	26,837,752		26,310,028	•	25,415,016
Supranationals	45906M3B5	INTERNATIONAL BANK FOR RECON	6/14/2024	1.98	100,000,000	100,000,000		100,000,000		95,886,000
Supranationals	4581X0EE4	INTER-AMERICAN DEVELOPMENT E	7/1/2024	3.25	30,000,000	29,997,000		29,997,505		29,329,500
Supranationals	4581X0EE4	INTER-AMERICAN DEVELOPMENT E	7/1/2024	3.25	50.000.000	49,995,000		49,995,841		48,882,500
Supranationals	459056HV2	INTERNATIONAL BANK FOR RECON	8/28/2024	1.50	50.000.000	50,984,250		50,636,418		47,270,000
Supranationals	4581X0DZ8	INTER-AMERICAN DEVELOPMENT E	9/23/2024	0.50	50,000,000	49,595,500)	49,734,427		46,258,750
Supranationals	45950VQG4	INTERNATIONAL FINANCE CORP	9/23/2024	0.44	10.000.000	9.918.700)	9.947.273		9.185.040
Supranationals	4581X0CM8	INTER-AMERICAN DEVELOPMENT E	1/15/2025	2.13	100,000,000	105,676,000)	103,363,865		94,798,700
•		NITED. IATION IN DANK FOR DECOM	4/22/2025	0.63	40,000,000	40,086,000)	40,056,726		36,337,520
Supranationals	459058JB0	INTERNATIONAL BANK FOR RECON	4/22/2023	0.03						
Supranationals Supranationals	459058JB0 4581X0DN5	INTERNATIONAL BANK FOR RECON INTER-AMERICAN DEVELOPMENT E		0.63	28,900,000	28,519,098		28,621,930		26,014,855
•			7/15/2025		, ,	, ,	;	, ,		26,014,855 17,129,171
Supranationals	4581X0DN5	INTER-AMERICAN DEVELOPMENT E	7/15/2025	0.63	28,900,000 19,500,000	28,519,098		28,621,930	\$	
Supranationals Supranationals	4581X0DN5	INTER-AMERICAN DEVELOPMENT E	7/15/2025	0.63 0.82 1.54 \$	28,900,000 19,500,000 604,156,000	28,519,098 19,556,907	\$	28,621,930 19,541,946	\$	17,129,171

For month ended October 31, 2022

For month ended Od	tober 31, 2022						Maturity		Amort	Realized	Earned Income
Type of Investment	CUSIP	Issuer Name	Par Value	Coupon	YTM ¹	Settle Date		Earned Interest	Amort. Expense	Gain/(Loss)	/Net Earnings
U.S. Treasuries	912828WE6	United States Department of The Treasury	50000000	2.75	1.7265	12/17/19	11/15/23	115,829	-42,540	<u>Gaili/(LOSS)</u>	73,289
U.S. Treasuries	912828S35	United States Department of The Treasury	50000000	1.375	1.6052	1/9/20	6/30/23	57,914	9,645	0.00	67,560
U.S. Treasuries	91282CAT8	United States Department of The Treasury	50000000	0.25	0.5534	2/25/21	10/31/25	10,536	12,719	0.00	23,254
U.S. Treasuries	91282CBC4	United States Department of The Treasury	50000000	0.25	0.603	2/25/21	12/31/25	15,795	9,544	0	25,339
U.S. Treasuries	91282CBC4	United States Department of The Treasury	50000000	0.375	0.6805	2/26/21	12/31/25	15,795	12,767	0.00	28,561
U.S. Treasuries	91282CAT8	United States Department of The Treasury	50000000	0.25	0.6509	3/2/21	10/31/25	10,536	16,771	0.00	27,307
U.S. Treasuries	91282CAT8	United States Department of The Treasury	50000000	0.25	0.6643	3/4/21	10/31/25	10,536	17,325	0.00	27,860
U.S. Treasuries	912828ZW3	United States Department of The Treasury	50000000	0.25	0.6534	3/8/21	6/30/25	10,530	16,915	Ō	27,445
U.S. Treasuries	912828G38	United States Department of The Treasury	50000000	2.25	0.5199	3/9/21	11/15/24	94,769	-72,728	0	22,041
U.S. Treasuries	912828ZW3	United States Department of The Treasury	50000000	0.25	0.6999	3/9/21	6/30/25	10,530	18,849	Ō	29,379
U.S. Treasuries	912828G38	United States Department of The Treasury	50000000	2.25	0.4798	3/12/21	11/15/24	94,769	-74,467	0	20,302
U.S. Treasuries	912828ZU7	United States Department of The Treasury	50000000	0.25	0.1912	3/12/21	6/15/23	10,587	-2,495	0	8,092
U.S. Treasuries	912828YY0	United States Department of The Treasury	50000000	1.75	0.5654	3/15/21	12/31/24	73,709	-49,765	0.00	23,945
U.S. Treasuries	912828ZC7	United States Department of The Treasury	50000000	1.125	0.6083	3/15/21	2/28/25	48,170	-21,690	0	26,480
U.S. Treasuries	912828ZD5	United States Department of The Treasury	50000000	0.5	0.1627	3/18/21	3/15/23	21,409	-14,325	0.00	7,084
U.S. Treasuries	91282CBA8	United States Department of The Treasury	50000000	0.125	0.2951	3/19/21	12/15/23	5,294	7,198	0.00	12,492
U.S. Treasuries	912828Y87	United States Department of The Treasury	50000000	1.75	0.4178	3/30/21	7/31/24	73,709	-56,226	0	17,484
U.S. Treasuries	912828Z52	United States Department of The Treasury	50000000	1.375	0.5773	3/30/21	1/31/25	57,914	-33,489	0.00	24,426
U.S. Treasuries	912828ZC7	United States Department of The Treasury	50000000	1.125	0.6095	3/31/21	2/28/25	48,170	-21,636	0.00	26,534
U.S. Treasuries	912828S92	United States Department of The Treasury	50000000	1.25	0.2029	4/1/21	7/31/23	52,649	-44,467	0.00	8,182
U.S. Treasuries	912828S92	United States Department of The Treasury	50000000	1.25	0.2046	4/1/21	7/31/23	52,649	-44,396	0	8,253
U.S. Treasuries	912828TY6	United States Department of The Treasury	50000000	1.625	0.1255	4/8/21	11/15/22	68,444	-63,543	0.00	4,901
U.S. Treasuries	912828ZU7	United States Department of The Treasury	50000000	0.25	0.1838	4/8/21	6/15/23	10,587	-2,807	0.00	7,780
U.S. Treasuries	912828YM6	United States Department of The Treasury	50000000	1.5	0.5059	4/15/21	10/31/24	63,213	-41,798	0	21,415
U.S. Treasuries	912828Z52	United States Department of The Treasury	50000000	1.375	0.5723	4/15/21	1/31/25	57,914	-33,700	0	24,214
U.S. Treasuries	912828ZF0	United States Department of The Treasury	50000000	0.5	0.6127	4/15/21	3/31/25	21,291	4,732	0.00	26,023
U.S. Treasuries	912828ZF0	United States Department of The Treasury	50000000	0.5	0.582	4/19/21	3/31/25	21,291	3,443	0	24,734
U.S. Treasuries	91282CBU4	United States Department of The Treasury	50000000	0.125	0.1537	5/4/21	3/31/23	5,323	1,218	0	6,541
U.S. Treasuries	912828ZW3	United States Department of The Treasury	50000000	0.25	0.6015	5/12/21	6/30/25	10,530	14,756	0	25,286
U.S. Treasuries	91282CAM3	United States Department of The Treasury	50000000	0.25	0.6619	5/12/21	9/30/25	10,646	17,234	0	27,880
U.S. Treasuries	912828ZW3	United States Department of The Treasury	50000000	0.25	0.6499	5/13/21	6/30/25	10,530	16,772	0	27,302
U.S. Treasuries	912828ZL7	United States Department of The Treasury	50000000	0.375	0.5719	5/18/21	4/30/25	15,803	8,266	0.00	24,069
U.S. Treasuries	912828ZW3	United States Department of The Treasury	50000000	0.25	0.6165	5/18/21	6/30/25	10,530	15,378	0	25,908
U.S. Treasuries	912828S35	United States Department of The Treasury	50000000	1.375	0.2459	6/24/21	6/30/23	57,914	-47,960	0	9,954
U.S. Treasuries	912828ZU7	United States Department of The Treasury	50000000	0.25	0.252	6/24/21	6/15/23	10,587	84	0.00	10,671
U.S. Treasuries	91282CBW0		50000000	0.75	0.8926	6/28/21	4/30/26	31,607	5,928	0.00	37,534
U.S. Treasuries	91282CCK5	United States Department of The Treasury	50000000	0.125	0.2598	6/30/21	6/30/23	5,265	5,723	0.00	10,988
U.S. Treasuries	91282CBW0		50000000	0.75	0.8639	7/2/21	4/30/26	31,607	4,739	0.00	36,346
U.S. Treasuries	91282CCC3	United States Department of The Treasury	50000000	0.25	0.4471	7/2/21	5/15/24	10,530	8,319	0	18,849
U.S. Treasuries	91282CCJ8	United States Department of The Treasury	50000000	0.875	0.903	7/2/21	6/30/26	36,855	1,162	0.00	38,016
U.S. Treasuries	912828XT2	United States Department of The Treasury	50000000	2	0.4302	7/6/21	5/31/24	84,699	-66,202	0	18,498
U.S. Treasuries	912828ZW3	United States Department of The Treasury	50000000	0.25	0.6014	7/12/21	6/30/25	10,530	14,750	0.00	25,280
U.S. Treasuries	91282CCJ8	United States Department of The Treasury	50000000	0.875	0.8461	7/14/21	6/30/26	36,855	-1,203	0	35,652
U.S. Treasuries	91282CCJ8	United States Department of The Treasury	50000000	0.875	0.7398	7/22/21	6/30/26	36,855	-5,639	0.00	31,216
U.S. Treasuries	91282CCJ8	United States Department of The Treasury	50000000	0.875	0.7326	7/22/21	6/30/26	36,855	-5,941	0	30,914
U.S. Treasuries	912828R36	United States Department of The Treasury	50000000	1.625	0.6941	7/23/21	5/15/26	68,444	-38,871	0.00	29,573
U.S. Treasuries	91282CAM3	United States Department of The Treasury	50000000	0.25	0.5983	7/26/21	9/30/25	10,646	14,592	0.00	25,237
U.S. Treasuries	912828ZW3	United States Department of The Treasury	50000000	0.25	0.5087	8/5/21	6/30/25	10,530	10,877	-	21,407
U.S. Treasuries U.S. Treasuries	91282CAB7 912828ZW3	United States Department of The Treasury United States Department of The Treasury	50000000 50000000	0.25 0.25	0.5241 0.5577	8/5/21 8/6/21	7/31/25 6/30/25	10,530 10,530	11,519 12,926	0.00	22,049 23,456
U.S. Treasuries	9128282W3 91282CAB7		50000000	0.25	0.5577	8/6/21	7/31/25	10,530	12,926	0	23,456 24,096
U.S. Treasuries	91282CCJ8	United States Department of The Treasury United States Department of The Treasury	50000000	0.25	0.7063	8/6/21	6/30/26	36,855	-7,040	0	29,815
U.S. Treasuries	91282CCJ8 91282CCL3	United States Department of The Treasury United States Department of The Treasury	50000000	0.875	0.7063	8/6/21	7/15/24	15,795	-7,040 56	0	15,851
U.S. Treasuries	91282CCL3	United States Department of The Treasury United States Department of The Treasury	50000000	0.375	0.3763	8/9/21	7/15/24	15,795	1,131	0.00	16,926
U.S. Treasuries	91282CAK7	United States Department of The Treasury United States Department of The Treasury	50000000		0.4016	8/10/21	9/15/23	5,352	4,584	0.00	9,937
U.U. HEASUNES	3 IZUZUANI	Office States Department of The Heastly	30000000	0.123	0.2334	0/10/21	3/13/23	0,002	4,004	0.00	5,531

							<u>Maturity</u>		Amort.	<u>Realized</u>	Earned Income
Type of Investment	CUSIP	Issuer Name	Par Value	Coupon	YTM ¹	Settle Date	<u>Date</u>	Earned Interest	Expense	Gain/(Loss)	/Net Earnings
U.S. Treasuries	91282CCJ8	United States Department of The Treasury	50000000	0.875	0.7749	8/10/21	6/30/26	36,855	-4,172	0.00	32,682
U.S. Treasuries	912828Z86	United States Department of The Treasury	50000000	1.375	0.1396	8/17/21	2/15/23	57,914	-52,356	0.00	5,559
U.S. Treasuries	91282CCT6	United States Department of The Treasury	50000000	0.375	0.4437	8/25/21	8/15/24	15,795	2,899	0	18,694
U.S. Treasuries	912828R36	United States Department of The Treasury	50000000	1.625	0.8077	8/27/21	5/15/26	68,444	-34,036	0	34,409
U.S. Treasuries	912828XB1	United States Department of The Treasury	50000000	2.125	0.5683	9/2/21	5/15/25	89,504	-65,387	0.00	24,117
U.S. Treasuries	91282CCJ8	United States Department of The Treasury	50000000	0.875	0.9018	9/24/21	6/30/26	36,855	1,114	0	37,968
U.S. Treasuries	91282CCW9	United States Department of The Treasury	50000000	0.75	0.9795	9/28/21	8/31/26	32,113	9,496	0	41,609
U.S. Treasuries	9128285Z9	United States Department of The Treasury	50000000	2.5	0.3304	10/4/21	1/31/24	105,299	-91,712	0	13,587
U.S. Treasuries	91282CCZ2	United States Department of The Treasury	50000000	0.875	1.0103	10/8/21	9/30/26	37,260	5,595	0.00	42,855
U.S. Treasuries	91282CCZ2	United States Department of The Treasury	50000000	0.875	1.003	10/8/21	9/30/26	37,260	5,295	0.00	42,555
U.S. Treasuries	91282CCJ8	United States Department of The Treasury	50000000	0.875	1.0519	10/14/21	6/30/26	36,855	7,322	0	44,177
U.S. Treasuries	91282CCZ2	United States Department of The Treasury	50000000	0.875	1.159	10/19/21	9/30/26	37,260	11,694	0.00	48,954
U.S. Treasuries	91282CDK4	United States Department of The Treasury	50000000	1.25	1.22	12/3/21	11/30/26	52,937	-1,229	0	51,708
U.S. Treasuries	912828ZW3	United States Department of The Treasury	50000000	0.25	1.035	12/7/21	6/30/25	10,530	32,670	0.00	43,200
U.S. Treasuries	91282CDK4	United States Department of The Treasury	50000000	1.25	1.2013	12/7/21	11/30/26	52,937	-1,997	0	50,940
U.S. Treasuries	91282CBA8	United States Department of The Treasury	50000000	0.125	0.7231	12/9/21	12/15/23	5,294	25,173	0	30,467
U.S. Treasuries	912796P94	United States Department of The Treasury	50000000	0	0.2527	12/13/21	12/1/22	0	10,712	0.00	10,712
U.S. Treasuries	91282CBA8	United States Department of The Treasury	50000000	0.125	0.6864	12/15/21	12/15/23	5,294	23,638	0.00	28,932
U.S. Treasuries	91282CCJ8	United States Department of The Treasury	50000000	0.875	1.3228	1/4/22	6/30/26	36,855	18,408	0.00	55,263
U.S. Treasuries	91282CDV0	United States Department of The Treasury	50000000	0.875	1.5159	2/23/22	1/31/24	36,855	26,719	0.00	63,574
U.S. Treasuries	912828Z86	United States Department of The Treasury	50000000	1.375	1.0249	3/3/22	2/15/23	57,914	-14,746	0.00	43,168
U.S. Treasuries	91282CBR1	United States Department of The Treasury	50000000	0.25	1.5538	3/8/22	3/15/24	10,704	54,230	0.00	64,934
U.S. Treasuries	91282CDK4	United States Department of The Treasury	50000000	1.25	2.5854	3/29/22	11/30/26	52,937	53,063	0.00	106,000
U.S. Treasuries	91282CDQ1	United States Department of The Treasury	50000000	1.25	2.5489	3/29/22	12/31/26	52,649	51,594	0.00	104,243
U.S. Treasuries	91282CEF4	United States Department of The Treasury	25000000	2.5	2.7091	4/6/22	3/31/27	53,228	4,125	0.00	57,353
U.S. Treasuries	912796M89	United States Department of The Treasury	0	0	0	4/7/22	10/6/22	0	7,708	0.00	7,708
U.S. Treasuries	912828B66	United States Department of The Treasury	50000000	2.75	2.4706	4/11/22	2/15/24	115,829	-11,481	0.00	104,347
U.S. Treasuries	91282CDV0	United States Department of The Treasury	50000000	0.875	2.4625	4/11/22	1/31/24	36,855	65,501	0.00	102,355
U.S. Treasuries	91282CCL3	United States Department of The Treasury	50000000	0.375	2.6013	4/12/22	7/15/24	15,795	91,224	0.00	107,019
U.S. Treasuries	912796V63	United States Department of The Treasury	0	0.070	0	4/21/22	10/20/22	0	32,986	0.00	32,986
U.S. Treasuries	91282CFK2	United States Department of The Treasury	50000000	3.5	4.2532	10/7/22	9/15/25	120,856	21,529	0.00	142,386
Subtotals	0120201112		1,175,000,000	0.0	1.2002	10/1/22	0/10/20	\$ 3,091,947 \$			
		•	, .,,					, -, ,- ,	(, ,		, ,
Federal Agencies	3133ELCP7	Federal Farm Credit Banks Funding Corpor \$	25,000,000	1.63	1.66	12/3/19	12/3/24	\$ 33,854 \$	679	\$ - 9	34,533
Federal Agencies	3137EAEP0	Federal Home Loan Mortgage Corporation	5,000,000	1.50	1.52	2/14/20	2/12/25	6,250	65	<u>-</u>	6,315
Federal Agencies	3137EAEP0	Federal Home Loan Mortgage Corporation	5,000,000	1.50	1.52	2/14/20	2/12/25	6,250	65	-	6,315
Federal Agencies	3137EAEP0	Federal Home Loan Mortgage Corporation	5,000,000	1.50	1.52	2/14/20	2/12/25	6,250	65	-	6,315
Federal Agencies	3137EAEP0	Federal Home Loan Mortgage Corporation	15,000,000	1.50	1.52	2/14/20	2/12/25	18,750	196	-	18,946
Federal Agencies	3137EAEP0	Federal Home Loan Mortgage Corporation	50,000,000	1.50	1.52	2/14/20	2/12/25	62,500	654	-	63,154
Federal Agencies	3133ELNE0	Federal Farm Credit Banks Funding Corpor	20,495,000	1.43	0.85	3/18/20	2/14/24	24,423	(9,891)	-	14,533
Federal Agencies	3133ELQY3	Federal Farm Credit Banks Funding Corpor	16,000,000	1.21	1.22	3/23/20	3/3/25	16,133	159	-	16,293
Federal Agencies	3133ELQY3	Federal Farm Credit Banks Funding Corpor	24,000,000	1.21	1.24	3/23/20	3/3/25	24,200	614	-	24,814
Federal Agencies	3133ELJH8	Federal Farm Credit Banks Funding Corpor	10,140,000	1.60	0.75	3/25/20	1/23/23	13,520	(7,320)	_	6,201
Federal Agencies	3133ELVL5	Federal Farm Credit Banks Funding Corpor	-, -,	0.70	0.70	4/3/20	10/3/22	1,556	22	_	1,577
Federal Agencies	3135G05X7	Federal National Mortgage Association	72,500,000	0.38	0.57	2/25/21	8/25/25	22,656	12,045	_	34,701
Federal Agencies	3133EMRZ7	Federal Farm Credit Banks Funding Corpor	5,000,000	0.25	0.26	2/26/21	2/26/24	1,042	51	_	1,093
Federal Agencies	3133EMRZ7	Federal Farm Credit Banks Funding Corpor	5,000,000	0.25	0.26	2/26/21	2/26/24	1.042	51	_	1,093
Federal Agencies	3133EMRZ7	Federal Farm Credit Banks Funding Corpor	100,000,000	0.25	0.26	2/26/21	2/26/24	20,833	1,019	_	21,853
Federal Agencies	3135G05X7	Federal National Mortgage Association	25,000,000	0.38	0.66	3/4/21	8/25/25	7,813	5,987	_	13,799
Federal Agencies	3137EAEX3	Federal Home Loan Mortgage Corporation	22,600,000	0.38	0.67	3/4/21	9/23/25	7,063	5,676	_	12,738
Federal Agencies		Federal Farm Credit Banks Funding Corpor	50,000,000	0.30	0.34	3/18/21	3/18/24	12.500	1,711	_	14.211
Federal Agencies		Federal Farm Credit Banks Funding Corpor	50,000,000	0.30	0.34	3/18/21	3/18/24	12,500	1,713		14,213
Federal Agencies	3133EMUH3	U 1	65,000,000	0.30	0.16	3/31/21	3/23/23	6,771	1,926	=	8,697
Federal Agencies	3133EMVP4	Federal Farm Credit Banks Funding Corpor	20,000,000	0.13	0.10	4/13/21	4/13/23	2,083	1,121	=	3,204
Federal Agencies	3133EMVP4	Federal Farm Credit Banks Funding Corpor	25,000,000	0.13	0.19	4/13/21	4/13/23	2,604	1,401	-	4,006
Federal Agencies	3133EMVP4	9 1	50,000,000	0.13	0.19	4/13/21	4/13/23	5,208	2,803	-	4,000 8,011
i cuciai Agencies	J IJJLIVI V F4	redefair aim Credit Danks runding Corpor	50,000,000	0.13	0.19	4/13/21	4/13/23	3,200	2,003	-	0,011

							Moturity		Amout	Doglizad	Formed Income
Turns of large states and	CHCID	Januar Nama	Day Value	C	VTsa1	Cattle Date	Maturity	Farmed Interest	Amort.	Realized	Earned Income
Type of Investment	CUSIP	Issuer Name	Par Value			Settle Date		Earned Interest	Expense 562	<u>Gain/(Loss)</u>	/Net Earnings
Federal Agencies	3135G0X24	Federal Farm Credit Banks Funding Corpor	50,000,000 39,060,000	0.60 1.63	0.61 0.53	4/21/21 4/21/21	4/21/25 1/7/25	25,000 52,894	(35,924)	-	25,562 16,969
Federal Agencies Federal Agencies	3137EAEP0	Federal National Mortgage Association Federal Home Loan Mortgage Corporation	53,532,000	1.50	0.55	4/21/21	2/12/25	66,915	(42,685)	-	24,230
Federal Agencies		Federal Farm Credit Banks Funding Corpor	16,545,000	0.35	0.34	5/4/21	4/22/24	4.826	(42,003)	-	4.693
Federal Agencies		Federal Farm Credit Banks Funding Corpor	29,424,000	0.35	0.34	5/4/21	4/22/24	8,582	(236)	-	8.346
Federal Agencies		Federal Farm Credit Banks Funding Corpor	39,000,000	0.35	0.34	5/4/21	4/22/24	11,375	(312)	-	11,063
Federal Agencies			44,500,000	0.33	0.34	5/5/21	4/27/23	4,635	1,622	_	6,257
Federal Agencies		Federal Farm Credit Banks Funding Corpor	12,500,000	0.13	0.17	5/10/21	5/10/23	1.302	679		1.982
Federal Agencies		Federal Farm Credit Banks Funding Corpor	25,000,000	0.13	0.19	5/10/21	5/10/23	2.604	1,359	- -	3,963
Federal Agencies	3133EMYX4	Federal Farm Credit Banks Funding Corpor	75,000,000	0.13	0.19	5/10/21	5/10/23	7,813	4,077		11,889
Federal Agencies	3133EMWK4	Federal Farm Credit Banks Funding Corpor	60,000,000	0.13	0.15	5/18/21	1/19/23	7,000	639		7,639
Federal Agencies	3133EMF31	Federal Farm Credit Banks Funding Corpor	100,000,000	0.13	0.16	6/2/21	6/2/23	10,417	2,633	_	13,050
Federal Agencies	3130AMRY0	Federal Home Loan Banks	15,000,000	0.13	0.17	6/4/21	6/2/23	1,563	588	_	2,150
Federal Agencies	3133EMH96	Federal Farm Credit Banks Funding Corpor	50,000,000	0.13	0.17	6/28/21	6/14/23	5,208	5,851	_	11,060
Federal Agencies	3130AN4A5	Federal Home Loan Banks	17,680,000	0.70	0.62	7/12/21	6/30/25	10,313	(1,169)	_	9,145
Federal Agencies	3135G03U5	Federal National Mortgage Association	50,000,000	0.63	0.57	7/12/21	4/22/25	26,042	(2,426)	_	23,616
Federal Agencies	3133EMS37	Federal Farm Credit Banks Funding Corpor	50,000,000	0.13	0.20	7/14/21	7/14/23	5,208	3,066	_	8,275
Federal Agencies	3133EMS37	Federal Farm Credit Banks Funding Corpor	50,000,000	0.13	0.22	7/14/21	7/14/23	5,208	3,939	_	9,147
Federal Agencies	3133EMS45	Federal Farm Credit Banks Funding Corpor	50,000,000	0.11	0.12	7/14/21	12/14/22	4,583	425	_	5,008
Federal Agencies	3133EMV25	Federal Farm Credit Banks Funding Corpor	50,000,000	0.45	0.39	8/6/21	7/23/24	18,750	(2,636)	_	16,114
Federal Agencies	3133EMZ21	Federal Farm Credit Banks Funding Corpor	15,500,000	0.69	0.75	8/9/21	4/6/26	8,913	763	_	9,675
Federal Agencies	3133EM2E1	Federal Farm Credit Banks Funding Corpor	50,000,000	0.16	0.19	8/10/21	8/10/23	6,667	1,274	_	7,941
Federal Agencies	3130ANNM8	Federal Home Loan Banks	25,000,000	1.05	1.05	8/19/21	7/13/26	21,875	1,217		21,875
Federal Agencies	3130ANNM8	Federal Home Loan Banks	25,000,000	1.05	1.05	8/19/21	7/13/26	21,875	_	_	21,875
Federal Agencies	3130ANNM8	Federal Home Loan Banks	25,000,000	1.05	1.05	8/19/21	7/13/26	21,875	_	_	21,875
Federal Agencies	3130ANNM8	Federal Home Loan Banks	25,000,000	1.05	1.05	8/19/21	7/13/26	21,875	_	_	21,875
Federal Agencies	3130ANMP2	Federal Home Loan Banks	25,000,000	1.07	1.07	8/20/21	7/27/26	22,292	_	_	22,292
Federal Agencies	3130ANMP2	Federal Home Loan Banks	25,000,000	1.07	1.07	8/20/21	7/27/26	22,292	_	_	22,292
Federal Agencies		Federal Home Loan Banks	25,000,000	1.07	1.07	8/20/21	7/27/26	22,292	_	_	22,292
Federal Agencies	3130ANMP2	Federal Home Loan Banks	25,000,000	1.07	1.07	8/20/21	7/27/26	22,292	_	_	22,292
Federal Agencies	3133EM3S9	Federal Farm Credit Banks Funding Corpor	50,000,000	0.20	0.22	8/26/21	6/26/23	8,333	932	_	9,265
Federal Agencies	3130ANTG5	Federal Home Loan Banks	25,000,000	1.05	1.05	9/13/21	8/10/26	21,875	-	_	21,875
Federal Agencies	3130ANTG5	Federal Home Loan Banks	25,000,000	1.05	1.05	9/13/21	8/10/26	21,875	_	_	21,875
Federal Agencies	3130ANTG5	Federal Home Loan Banks	25,000,000	1.05	1.05	9/13/21	8/10/26	21,875	_	_	21,875
Federal Agencies	3130ANTG5	Federal Home Loan Banks	25,000,000	1.05	1.05	9/13/21	8/10/26	21,875	_	_	21,875
Federal Agencies	3133EM5X6	Federal Farm Credit Banks Funding Corpor	25,000,000	0.43	0.46	9/23/21	9/23/24	8,958	714	_	9,673
Federal Agencies	3133EM5X6	Federal Farm Credit Banks Funding Corpor	50,000,000	0.43	0.46	9/23/21	9/23/24	17,917	1,428	_	19,345
Federal Agencies	3133EM5X6	Federal Farm Credit Banks Funding Corpor	50,000,000	0.43	0.46	9/23/21	9/23/24	17,917	1,428	_	19,345
Federal Agencies	3133EM6N7	Federal Farm Credit Banks Funding Corpor	50,000,000	0.17	0.22	9/27/21	9/27/23	7,083	2,123	_	9,207
Federal Agencies	3130AP6T7	Federal Home Loan Banks	25,000,000	1.08	1.07	10/1/21	9/3/26	22,396	, -	-	22,396
Federal Agencies	3130AP6T7	Federal Home Loan Banks	25,000,000	1.08	1.07	10/1/21	9/3/26	22,396	-	-	22,396
Federal Agencies	3130AP6T7	Federal Home Loan Banks	25,000,000	1.08	1.07	10/1/21	9/3/26	22,396	-	-	22,396
Federal Agencies	3130AP6T7	Federal Home Loan Banks	25,000,000	1.08	1.07	10/1/21	9/3/26	22,396	-	-	22,396
Federal Agencies	3130A8ZQ9	Federal Home Loan Banks	10,295,000	1.75	1.03	11/2/21	9/12/25	15,014	(6,163)	_	8,850
Federal Agencies	3130AFW94	Federal Home Loan Banks	39,010,000	2.50	0.62	11/12/21	2/13/24	81,271	(61,729)	-	19,542
Federal Agencies	3133ENDQ0	Federal Farm Credit Banks Funding Corpor	50,000,000	0.16	0.32	11/12/21	2/10/23	6,667	6,828	=	13,494
Federal Agencies	3133ENEG1	Federal Farm Credit Banks Funding Corpor	39,675,000	1.05	1.08	11/17/21	11/17/25	34,716	1,120	=	35,835
Federal Agencies	3133ENEG1	Federal Farm Credit Banks Funding Corpor	55,000,000	1.05	1.09	11/17/21	11/17/25	48,125	1,634	_	49,759
Federal Agencies	3130APPR0	Federal Home Loan Banks	25,000,000	1.43	1.43	11/18/21	10/19/26	29,792	-	-	29,792
Federal Agencies	3130APPR0	Federal Home Loan Banks	25,000,000	1.43	1.43	11/18/21	10/19/26	29,792	-	-	29,792
Federal Agencies	3130APPR0	Federal Home Loan Banks	25,000,000	1.43	1.43	11/18/21	10/19/26	29,792	-	-	29,792
Federal Agencies	3130APPR0	Federal Home Loan Banks	25,000,000	1.43	1.43	11/18/21	10/19/26	29,792	-	-	29,792
Federal Agencies	3133ENEJ5	Federal Farm Credit Banks Funding Corpor	10,000,000	0.88	0.91	11/18/21	11/18/24	7,292	325	-	7,617
Federal Agencies	3133ENEJ5	Federal Farm Credit Banks Funding Corpor	10,000,000	0.88	0.91	11/18/21	11/18/24	7,292	325	-	7,617
Federal Agencies	3133ENEJ5	Federal Farm Credit Banks Funding Corpor	50,000,000	0.88	0.91	11/18/21	11/18/24	36,458	1,626	-	38,085
Federal Agencies	3133ENEY2	Federal Farm Credit Banks Funding Corpor	50,000,000	0.45	0.45	11/24/21	7/24/23	18,750	179	-	18,929
-											

							Maturity		Amort.	Realized	Earned Income
Type of Investment	CUSIP	Issuer Name	Par Value	Coupon	YTM ¹	Settle Date	Date	Earned Interest	Expense	Gain/(Loss)	/Net Earnings
Federal Agencies	3133ENGF1	Federal Farm Credit Banks Funding Corpor	25,000,000	0.50	0.57	12/3/21	12/1/23	10,417	1,544	-	11,960
Federal Agencies	3133ENGF1	Federal Farm Credit Banks Funding Corpor	25,000,000	0.50	0.57	12/3/21	12/1/23	10,417	1,544	-	11,960
Federal Agencies	3133ENGF1	Federal Farm Credit Banks Funding Corpor	75,000,000	0.50	0.57	12/3/21	12/1/23	31,250	4,631	-	35,881
Federal Agencies	3137EAEV7	Federal Home Loan Mortgage Corporation	40,776,000	0.25	0.58	12/6/21	8/24/23	8,495	11,550	-	20,045
Federal Agencies	3135G03U5	Federal National Mortgage Association	37,938,000	0.63	1.08	12/8/21	4/22/25	19,759	14,359	-	34,119
Federal Agencies	3135G03U5	Federal National Mortgage Association	50,000,000	0.63	1.08	12/8/21	4/22/25	26,042	19,039	-	45,081
Federal Agencies	3135G04Z3	Federal National Mortgage Association	4,655,000	0.50	1.11	12/8/21	6/17/25	1,940	2,369	-	4,309
Federal Agencies	3135G04Z3	Federal National Mortgage Association	10,000,000	0.50	1.11	12/8/21	6/17/25	4,167	5,068	-	9,235
Federal Agencies	3133ENGQ7	Federal Farm Credit Banks Funding Corpor	50,000,000	0.92	0.95	12/9/21	12/9/24	38,333	1,047	=	39,380
Federal Agencies	3133ENGQ7	Federal Farm Credit Banks Funding Corpor	50,000,000	0.92	0.93	12/9/21	12/9/24	38,333	424	-	38,758
Federal Agencies	3135G0U43	Federal National Mortgage Association	29,648,000	2.88	0.66	12/9/21	9/12/23	71,032	(55,303)	-	15,729
Federal Agencies	3130A3VC5	Federal Home Loan Banks	10,000,000	2.25	0.73	12/10/21	12/8/23	18,750	(12,817)	-	5,933
Federal Agencies	3130A3VC5	Federal Home Loan Banks	30,000,000	2.25	0.73	12/10/21	12/8/23	56,250	(38,452)	-	17,798
Federal Agencies	3130AJXD6	Federal Home Loan Banks	20,975,000	0.13	0.59	12/14/21	9/8/23	2,185	8,259	-	10,444
Federal Agencies	3133EM3S9	Federal Farm Credit Banks Funding Corpor	48,067,000	0.20	0.53	12/14/21	6/26/23	8,011	13,355	-	21,366
Federal Agencies	3130AQ7L1	Federal Home Loan Banks	25,000,000	1.61	1.61	12/16/21	11/16/26	33,438	-	-	33,438
Federal Agencies	3130AQ7L1	Federal Home Loan Banks	25,000,000	1.61	1.61	12/16/21	11/16/26	33,438	-	-	33,438
Federal Agencies	3130AQ7L1	Federal Home Loan Banks	25,000,000	1.61	1.61	12/16/21	11/16/26	33,438	-	-	33,438
Federal Agencies	3130AQ7L1	Federal Home Loan Banks	25,000,000	1.61	1.61	12/16/21	11/16/26	33,438	-	-	33,438
Federal Agencies	3133ENHM5	Federal Farm Credit Banks Funding Corpor	45,000,000	1.17	1.20	12/16/21	12/16/25	43,875	974	-	44,849
Federal Agencies	3133ENHM5	Federal Farm Credit Banks Funding Corpor	50,000,000	1.17	1.20	12/16/21	12/16/25	48,750	1,082	-	49,832
Federal Agencies	3133ENHR4	Federal Farm Credit Banks Funding Corpor	25,000,000	0.68	0.70	12/20/21	12/20/23	14,167	527	-	14,693
Federal Agencies	3133ENHR4	Federal Farm Credit Banks Funding Corpor	25,000,000	0.68	0.70	12/20/21	12/20/23	14,167	510	_	14,676
Federal Agencies	3133ENHR4	Federal Farm Credit Banks Funding Corpor	62,000,000	0.68	0.70	12/20/21	12/20/23	35,133	1,253	_	36,387
Federal Agencies	3133ENKS8	Federal Farm Credit Banks Funding Corpor	20,000,000	1.13	1.20	1/11/22	1/6/25	18,750	1,279	_	20,029
Federal Agencies	3133ENKS8	Federal Farm Credit Banks Funding Corpor	25,000,000	1.13	1.20	1/11/22	1/6/25	23,438	1,598	_	25,036
Federal Agencies	3133ENKS8	Federal Farm Credit Banks Funding Corpor	25,000,000	1.13	1.20	1/11/22	1/6/25	23,438	1,598	_	25,036
Federal Agencies	3130AQJ95	Federal Home Loan Banks	25,000,000	1.65	1.65	1/14/22	12/14/26	34,271	· -	-	34,271
Federal Agencies	3130AQJ95	Federal Home Loan Banks	25,000,000	1.65	1.65	1/14/22	12/14/26	34,271	_	_	34,271
Federal Agencies	3130AQJ95	Federal Home Loan Banks	25,000,000	1.65	1.65	1/14/22	12/14/26	34,271	_	_	34,271
Federal Agencies	3130AQJ95	Federal Home Loan Banks	25,000,000	1.65	1.65	1/14/22	12/14/26	34,271	-	-	34,271
Federal Agencies	3133ENLF5	Federal Farm Credit Banks Funding Corpor	50,000,000	0.90	1.21	2/1/22	1/18/24	37,500	12,946	_	50,446
Federal Agencies	3133EMPH9	Federal Farm Credit Banks Funding Corpor	45,500,000	0.13	1.10	3/3/22	2/3/23	4,740	37,134	_	41,874
Federal Agencies	3133ENLF5	Federal Farm Credit Banks Funding Corpor	11,856,000	0.90	1.44	3/3/22	1/18/24	8,892	5,296	_	14,188
Federal Agencies	3133827H0	Federal Home Loan Banks	44,400,000	2.14	1.08	3/7/22	2/6/23	79,180	(39,367)	-	39,813
Federal Agencies	3133ENRD4	Federal Farm Credit Banks Funding Corpor	48,573,000	1.68	2.18	3/16/22	3/10/27	68,002	19,434	-	87,436
Federal Agencies	3130ARB59	Federal Home Loan Banks	25,000,000	2.35	2.35	3/22/22	3/8/27	48,958	-, -	-	48,958
Federal Agencies	3130ARB59	Federal Home Loan Banks	25,000,000	2.35	2.35	3/22/22	3/8/27	48,958	_	-	48,958
Federal Agencies	3130ARB59	Federal Home Loan Banks	25.000.000	2.35	2.35	3/22/22	3/8/27	48,958	_	-	48,958
Federal Agencies	3130ARB59	Federal Home Loan Banks	25,000,000	2.35	2.35	3/22/22	3/8/27	48,958	_	-	48,958
Federal Agencies	3130ARHG9	Federal Home Loan Banks	11,000,000	2.13	2.18	3/25/22	2/28/24	19,479	551	_	20,031
Federal Agencies	3130ARHG9	Federal Home Loan Banks	25,000,000	2.13	2.18	3/25/22	2/28/24	44,271	1,253	-	45,524
Federal Agencies	3133ENTS9	Federal Farm Credit Banks Funding Corpor	22,500,000	2.60	2.70	4/6/22	4/5/27	48,750	1,829	_	50,579
Federal Agencies	3133ENTS9	Federal Farm Credit Banks Funding Corpor	24,500,000	2.60	2.71	4/6/22	4/5/27	53,083	2,089	_	55,172
Federal Agencies	3133ENTS9	Federal Farm Credit Banks Funding Corpor	25,000,000	2.60	2.77	4/6/22	4/5/27	54,167	3,329	_	57,496
Federal Agencies	3133ENUD0	Federal Farm Credit Banks Funding Corpor	20,000,000	2.64	2.69	4/8/22	4/8/26	44,000	823	_	44,823
Federal Agencies	3133ENUD0	Federal Farm Credit Banks Funding Corpor	30,000,000	2.64	2.69	4/8/22	4/8/26	66,000	1,235	_	67,235
Federal Agencies	3130A1XJ2	Federal Home Loan Banks	25,500,000	2.88	2.77	5/12/22	6/14/24	61,094	(2,131)	_	58,962
		====	,,-00					,	(-, /		,

							Maturity		Amort.	Realized	Earned Income
Type of Investment	CUSIP	Issuer Name	Par Value	Coupon	YTM ¹	Settle Date		Earned Interest	Expense	Gain/(Loss)	/Net Earnings
Federal Agencies	3130A1XJ2	Federal Home Loan Banks	50,000,000	2.88	2.67	5/16/22	6/14/24	119,792	(8,321)	<u> </u>	111,471
Federal Agencies	3133ENWP1	Federal Farm Credit Banks Funding Corpor	45,000,000	2.63	2.69	5/16/22	5/16/24	98,438	2,576	_	101,014
Federal Agencies	3133ENWP1	Federal Farm Credit Banks Funding Corpor	50,000,000	2.63	2.69	5/16/22	5/16/24	109,375	2,863	_	112,238
Federal Agencies	3130A1XJ2	Federal Home Loan Banks	15,955,000	2.88	2.71	5/18/22	6/14/24	38,226	(2,186)	_	36,040
Federal Agencies	3130A1XJ2	Federal Home Loan Banks	17,980,000	2.88	2.70	5/18/22	6/14/24	43,077	(2,610)	-	40,467
Federal Agencies	3133ENXE5	Federal Farm Credit Banks Funding Corpor	6,000,000	2.85	2.90	5/23/22	5/23/25	14,250	238	-	14,488
Federal Agencies	3133ENXE5	Federal Farm Credit Banks Funding Corpor	20,000,000	2.85	2.90	5/23/22	5/23/25	47,500	792	-	48,292
Federal Agencies	3133ENYH7	Federal Farm Credit Banks Funding Corpor	50,000,000	2.63	2.69	6/10/22	6/10/24	109,375	2,735	-	112,110
Federal Agencies	3133ENYH7	Federal Farm Credit Banks Funding Corpor	50,000,000	2.63	2.69	6/10/22	6/10/24	109,375	2,735	-	112,110
Federal Agencies	3133ENYQ7	Federal Farm Credit Banks Funding Corpor	50,000,000	2.95	2.97	6/13/22	6/13/25	122,917	693	-	123,610
Federal Agencies	3133ENYX2	Federal Farm Credit Banks Funding Corpor	25,000,000	3.25	3.31	6/17/22	6/17/24	67,708	1,251	-	68,959
Federal Agencies	3133ENYX2	Federal Farm Credit Banks Funding Corpor	25,000,000	3.25	3.31	6/17/22	6/17/24	67,708	1,240	-	68,949
Federal Agencies	3133ENYX2	Federal Farm Credit Banks Funding Corpor	50,000,000	3.25	3.28	6/17/22	6/17/24	135,417	1,272	-	136,689
Federal Agencies	3133ENZS2	Federal Farm Credit Banks Funding Corpor	25,000,000	3.10	3.13	6/28/22	6/28/24	64,583	573	-	65,156
Federal Agencies	3133ENZS2	Federal Farm Credit Banks Funding Corpor	25,000,000	3.10	3.13	6/28/22	6/28/24	64,583	530	-	65,113
Federal Agencies	3133ENZS2	Federal Farm Credit Banks Funding Corpor	50,000,000	3.10	3.13	6/28/22	6/28/24	129,167	1,145	-	130,312
Federal Agencies	3133ENZK9	Federal Farm Credit Banks Funding Corpor	27,865,000	3.24	3.06	7/7/22	6/28/27	75,236	(3,993)	-	71,242
Federal Agencies	3130ASME6	Federal Home Loan Banks	10,000,000	3.00	3.10	7/8/22	7/8/24	25,000	823	-	25,823
Federal Agencies	3130ASME6	Federal Home Loan Banks	15,000,000	3.00	3.10	7/8/22	7/8/24	37,500	1,234	-	38,734
Federal Agencies	3130ASME6	Federal Home Loan Banks	17,500,000	3.00	3.10	7/8/22	7/8/24	43,750	1,440	-	45,190
Federal Agencies	3130ASGU7	Federal Home Loan Banks	10,000,000	3.50	3.19	7/19/22	6/11/27	29,167	(2,453)	-	26,713
Federal Agencies	3130ASGU7	Federal Home Loan Banks	12,375,000	3.50	3.18	7/19/22	6/11/27	36,094	(3,083)	-	33,011
Federal Agencies	3130ASGU7	Federal Home Loan Banks	21,725,000	3.50	3.20	7/20/22	6/11/27	63,365	(5,058)	-	58,307
Federal Agencies	3130ASHK8	Federal Home Loan Banks	28,000,000	3.13	3.31	7/22/22	6/14/24	72,917	4,271	-	77,188
Federal Agencies	3130ASHK8	Federal Home Loan Banks	28,210,000	3.13	3.31	7/22/22	6/14/24	73,464	4,253	-	77,716
Federal Agencies	313383YJ4	Federal Home Loan Banks	25,000,000	3.38	3.12	7/27/22	9/8/23	70,313	(5,319)	-	64,994
Federal Agencies	313383YJ4	Federal Home Loan Banks	25,000,000	3.38	3.11	7/27/22	9/8/23	70,313	(5,452)	-	64,861
Federal Agencies	313383YJ4	Federal Home Loan Banks	40,000,000	3.38	3.14	7/28/22	9/8/23	112,500	(7,769)	-	104,731
Federal Agencies	3130ASG86	Federal Home Loan Banks	12,700,000	3.38	3.07	8/3/22	6/13/25	35,719	(3,146)	-	32,573
Federal Agencies	3130ASG86	Federal Home Loan Banks	11,940,000	3.38	3.19	8/4/22	6/13/25	33,581	(1,787)	-	31,794
Federal Agencies	3133ENJ35	Federal Farm Credit Banks Funding Corpor	35,000,000	3.32	3.36	8/25/22	2/25/26	96,833	1,026	-	97,859
Federal Agencies	3133ENJ84	Federal Farm Credit Banks Funding Corpor	50,000,000	3.38	3.46	8/26/22	8/26/24	140,625	3,541	-	144,166
Federal Agencies	3133ENP79	Federal Farm Credit Banks Funding Corpor	50,000,000	4.25	4.25	9/26/22	9/26/24	177,083	170	-	177,253
Federal Agencies	313385J49	Federal Home Loan Banks	-	0.00	0.00	10/4/22	10/5/22	-	4,028	-	4,028
Federal Agencies	313385J49	Federal Home Loan Banks	-	0.00	0.00	10/4/22	10/5/22	-	4,028	-	4,028
Federal Agencies	313385J56	Federal Home Loan Banks	-	0.00	0.00	10/5/22	10/6/22	-	4,069	-	4,069
Federal Agencies	313385J56	Federal Home Loan Banks	-	0.00	0.00	10/5/22	10/6/22	-	4,069	-	4,069
Federal Agencies	313385J56	Federal Home Loan Banks	-	0.00	0.00	10/5/22	10/6/22	-	4,069	-	4,069
Federal Agencies	313385J64	Federal Home Loan Banks	-	0.00	0.00	10/6/22	10/7/22	-	4,125	-	4,125
Federal Agencies	313385J64	Federal Home Loan Banks	-	0.00	0.00	10/6/22	10/7/22	-	4,125	-	4,125
Federal Agencies	313385J64	Federal Home Loan Banks	-	0.00	0.00	10/6/22	10/7/22	-	4,125	-	4,125
Federal Agencies	313385K21	Federal Home Loan Banks	-	0.00	0.00	10/7/22	10/11/22	-	16,389	-	16,389
Federal Agencies	313385K39	Federal Home Loan Banks	-	0.00	0.00	10/11/22	10/12/22	-	4,097	-	4,097
Federal Agencies	313385K39	Federal Home Loan Banks	-	0.00	0.00	10/11/22	10/12/22	-	1,639	-	1,639
Federal Agencies	313385K39	Federal Home Loan Banks	-	0.00	0.00	10/11/22	10/12/22	-	4,097	-	4,097
Federal Agencies	313385K47	Federal Home Loan Banks	-	0.00	0.00	10/12/22	10/13/22	-	4,069	-	4,069
Federal Agencies	313385K47	Federal Home Loan Banks	-	0.00	0.00	10/12/22	10/13/22	-	4,069	-	4,069
Federal Agencies	313385K54	Federal Home Loan Banks	-	0.00	0.00	10/13/22	10/14/22	-	806	-	806
Federal Agencies	313385K54	Federal Home Loan Banks	-	0.00	0.00	10/13/22	10/14/22	-	4,028	-	4,028
Federal Agencies	313385K88	Federal Home Loan Banks	-	0.00	0.00	10/14/22	10/17/22	-	12,208	-	12,208
Federal Agencies	313385K88	Federal Home Loan Banks	-	0.00	0.00	10/14/22	10/17/22	-	1,221	-	1,221
Federal Agencies	313385K96	Federal Home Loan Banks	-	0.00	0.00	10/17/22	10/18/22	-	1,229	-	1,229
Federal Agencies	313385K96	Federal Home Loan Banks	-	0.00	0.00	10/17/22	10/18/22	-	4,097	-	4,097
Federal Agencies	3130ATT31	Federal Home Loan Banks	50,000,000	4.50	4.65	11/1/22	10/3/24	-	40.044	-	- F F7C 4C2
Subtotals		\$	5,140,594,000					5,558,195	18,211	\$ -	\$ 5,576,406

							Maturity		Amort.	Realized	Earned Income
Type of Investment	CUSIP	Issuer Name	Par Value	Coupon	YTM ¹	Settle Date		arned Interest	Expense	Gain/(Loss)	/Net Earnings
		Bank of San Francisco \$		1.64	1.64	6/6/22	12/5/22 \$			\$ -	\$ 14,122
Public Time Deposits		Bridge Bank	10,000,000	2.39	2.39	6/20/22	12/19/22	20,299	<u>-</u>	-	20,299
Public Time Deposits			10,000,000	3.57	3.57	9/19/22	3/20/23	30,321	_	_	30,321
Subtotals		\$	30,000,000				\$		-	\$ -	
Negotiable CDs		Royal Bank of Canada New York Branch \$	-	0.30	0.30	10/25/21	10/24/22 \$		-	\$ -	
Negotiable CDs	96130ALC0	Westpac Banking Corporation - New York E	=	0.30	0.30	10/27/21	10/24/22	9,583	-	=	9,583
Negotiable CDs	78012U2E4	Royal Bank of Canada New York Branch	50,000,000	0.48	0.48	12/2/21	12/2/22	20,667	-	-	20,667
Negotiable CDs	89114WM36	Toronto-Dominion Bank - New York Branch	50,000,000	0.48	0.48	12/2/21	12/2/22	20,667	-	-	20,667
Negotiable CDs	06367CPS0	Bank of Montreal - Chicago Branch	50,000,000	0.52	0.52	12/8/21	12/7/22	22,389	-	-	22,389
Negotiable CDs	89114WP58	Toronto-Dominion Bank - New York Branch	10,000,000	0.57	0.57	1/6/22	12/30/22	4,908	-	-	4,908
Negotiable CDs	89114WP58	Toronto-Dominion Bank - New York Branch	50,000,000	0.57	0.57	1/6/22	12/30/22	24,542	-	-	24,542
Negotiable CDs		Toronto-Dominion Bank - New York Branch	50,000,000	0.95	0.95	2/3/22	1/30/23	40,903	-	-	40,903
Negotiable CDs	06367CSM0	Bank of Montreal - Chicago Branch	50,000,000	1.35	1.35	2/28/22	2/13/23	58,125	-	-	58,125
Negotiable CDs		Toronto-Dominion Bank - New York Branch	50,000,000	1.35	1.35	2/28/22	2/13/23	58,125	-	-	58,125
Negotiable CDs	06367CSR9	Bank of Montreal - Chicago Branch	50,000,000	1.18	1.18	3/1/22	1/30/23	50,806	-	-	50,806
Negotiable CDs	89114WU52	Toronto-Dominion Bank - New York Branch	-	1.50	1.50	4/4/22	10/24/22	47,917	-	=	47,917
Negotiable CDs	06367CTW7	Bank of Montreal - Chicago Branch	50,000,000	1.92	1.92	4/6/22	1/13/23	82,667	-	-	82,667
Negotiable CDs	89114WU94	Toronto-Dominion Bank - New York Branch	50,000,000	1.92	1.92	4/6/22	1/13/23	82,667	-	-	82,667
Negotiable CDs	89114WUU7	Toronto-Dominion Bank - New York Branch	50,000,000	2.16	2.16	4/12/22	2/27/23	93,000	-	-	93,000
Negotiable CDs	89114WUU7	Toronto-Dominion Bank - New York Branch	50,000,000	2.16	2.16	4/12/22	2/27/23	93,000	-	-	93,000
Negotiable CDs	78012U5C5	Royal Bank of Canada New York Branch	50,000,000	2.00	2.00	4/14/22	1/27/23	86,111	_	_	86,111
Negotiable CDs	89114WWV3	Toronto-Dominion Bank - New York Branch	50,000,000	2.26	2.26	5/9/22	1/4/23	97,306	_	-	97,306
Negotiable CDs		Toronto-Dominion Bank - New York Branch	50,000,000	2.36	2.36	5/9/22	1/24/23	101,611	_	-	101,611
Negotiable CDs	06367CUZ8	Bank of Montreal - Chicago Branch	50,000,000	2.28	2.28	5/12/22	1/18/23	98,167	_	-	98,167
Negotiable CDs	06367CV46	Bank of Montreal - Chicago Branch	50,000,000	2.60	2.60	5/17/22	3/27/23	111,944	_	-	111,944
Negotiable CDs	78012U5Z4	Royal Bank of Canada New York Branch	50,000,000	2.58	2.58	5/24/22	3/27/23	111,083	_	-	111,083
Negotiable CDs	78012U6W0	Royal Bank of Canada New York Branch	50,000,000	3.71	3.71	6/21/22	6/15/23	159,736	_	_	159,736
Negotiable CDs	78012U7H2	Royal Bank of Canada New York Branch	50,000,000	3.68	3.68	6/28/22	6/15/23	158,444	_	_	158,444
Negotiable CDs	89115B3A6	Toronto-Dominion Bank - New York Branch	50,000,000	3.60	3.60	7/5/22	6/15/23	155,000	_	_	155,000
Negotiable CDs	89115B3A6	Toronto-Dominion Bank - New York Branch	50,000,000	3.60	3.60	7/5/22	6/15/23	155,000	_	_	155,000
Negotiable CDs	65602YF47	Norinchukin Bank - New York Branch	-	2.50	2.50	7/11/22	10/20/22	65,972	_	_	65,972
Negotiable CDs	06367CWT0	Bank of Montreal - Chicago Branch	50,000,000	3.75	3.75	7/12/22	7/3/23	161,458	_	_	161,458
Negotiable CDs	78015J3N5	Royal Bank of Canada New York Branch	50,000,000	3.73	3.73	7/12/22	7/3/23	160,597	_	_	160,597
Negotiable CDs	89115BAW0	Toronto-Dominion Bank - New York Branch	50,000,000	3.90	3.90	7/19/22	6/30/23	167,917	_	_	167,917
Negotiable CDs	06367CX51	Bank of Montreal - Chicago Branch	50,000,000	3.92	3.92	7/21/22	6/30/23	168,778	_	_	168,778
Negotiable CDs	06367CXA0	Bank of Montreal - Chicago Branch	50,000,000	3.84	3.84	7/27/22	7/3/23	165,333		_	165,333
Negotiable CDs	06417MB87	Bank of Nova Scotia - Houston Branch	50.000.000	3.73	3.73	8/1/22	7/3/23	160,597		_	160,597
Negotiable CDs	78015JAJ6	Royal Bank of Canada New York Branch	50,000,000	4.02	4.02	8/8/22	7/3/23	173,083	=	_	173,083
Negotiable CDs	06367CXR3	Bank of Montreal - Chicago Branch	50,000,000	4.23	4.23	9/1/22	8/28/23	182,125	=	_	182,125
Negotiable CDs	78015JFJ1	Royal Bank of Canada New York Branch	50,000,000	4.75	4.75	9/20/22	9/20/23	204,514	-	-	204,514
Negotiable CDs	06367CXX0	Bank of Montreal - Chicago Branch	50,000,000	4.73	4.73	9/28/22	9/25/23	207,528	-	_	207,528
			, ,			9/28/22	9/25/23	204,944	-	-	,
Negotiable CDs	78015JH67	Royal Bank of Canada New York Branch	50,000,000	4.76	4.76	9/30/22	9/25/23	204,944	-	-	204,944
Negotiable CDs	78015JHJ9	Royal Bank of Canada New York Branch	50,000,000	4.81	4.81				-	=	207,097
Negotiable CDs	06367CY27	Bank of Montreal - Chicago Branch	50,000,000	4.80	4.80	10/3/22	9/22/23	193,333	-	-	193,333
Negotiable CDs	06367CYA9	Bank of Montreal - Chicago Branch	50,000,000	4.97	4.97	10/6/22	10/6/23	179,472	-	-	179,472
Negotiable CDs	65602YZ94	Norinchukin Bank - New York Branch	50,000,000	3.57	3.57	10/24/22	11/23/22	39,667	-	-	39,667
Subtotals		\$	1,860,000,000				\$	4,596,367	-	\$ -	\$ 4,596,367

							<u>Maturity</u>		<u>Amort.</u>	<u>Realized</u>	Earned Income
ype of Investment	CUSIP	Issuer Name	Par Value	Coupon	YTM ¹	Settle Date	<u>Date</u>	Earned Interest	Expense	Gain/(Loss)	/Net Earnings
Commercial Paper	62479MKC6	MUFG Bank - New York Branch \$	-	0.00	0.00	6/22/22	10/12/22	\$ -	\$ 35,444	\$ - 3	\$ 35,444
Commercial Paper	89233HKL7	Toyota Motor Credit Corporation	-	0.00	0.00	6/23/22	10/20/22	-	62,014	-	62,014
Commercial Paper	62479MKS1	MUFG Bank - New York Branch	-	0.00	0.00	6/27/22	10/26/22	-	85,069	-	85,069
Commercial Paper	89233HKM5	Toyota Motor Credit Corporation	-	0.00	0.00	6/27/22	10/21/22	-	67,222	-	67,222
Commercial Paper	62479MKM4	MUFG Bank - New York Branch	=	0.00	0.00	7/5/22	10/21/22	-	68,611	=	68,611
Commercial Paper	89233HL28	Toyota Motor Credit Corporation	50,000,000	0.00	2.51	7/5/22	11/2/22	-	106,778	=	106,778
Commercial Paper	89233HL77	Toyota Motor Credit Corporation	50,000,000	0.00	2.52	7/6/22	11/7/22	=	107,208	=	107,208
Commercial Paper	62479ML76	MÚFG Bank - New York Branch	50,000,000	0.00	3.24	9/21/22	11/7/22	=	138,208	=	138,208
Commercial Paper	89233HTW4	Toyota Motor Credit Corporation	50,000,000	0.00	4.66	10/3/22	6/30/23	-	182,458	-	182,458
	62479MLM3	MUFG Bank - New York Branch	50,000,000	0.00	3.46	10/12/22	11/21/22	_	95,000	_	95,000
	62479MLM3	MUFG Bank - New York Branch	50,000,000	0.00	3.59	10/19/22	11/21/22	_	64,097	_	64,097
Subtotals		\$	300,000,000					\$ -	\$ 1,012,111	\$ - 9	
		·	, ,					•	, , , ,	•	, , ,
Money Market Funds	262006208	Dreyfus Government Cash Management Ft \$	15,097,588	3.56	2.92	10/31/22	11/1/22	\$ 37,329	\$ -	\$ - 9	\$ 37,329
Money Market Funds	608919718	Money Market Obligations Trust - Federate	501,104,979	3.59	2.95	10/31/22	11/1/22	1,243,713	-	-	1,243,713
Money Market Funds	09248U718	BlackRock Liquidity Funds - T-Fund	206,815,199	3.55	2.93	10/31/22	11/1/22	140,100	_	=	140,100
Money Market Funds	31607A703	Fidelity Colchester Street Trust - Governme	11,501,052	3.53	2.91	10/31/22	11/1/22	27,934	_	=	27,934
Money Market Funds	61747C319	Morgan Stanley Institutional Liquidity Funds	51,373,444	0.00	0.00	10/31/22	11/1/22	116,352	-	=	116,352
Money Market Funds	61747C707	Morgan Stanley Institutional Liquidity Funds	, , , ₋	3.57	2.81	10/31/22	11/1/22	1,731	-	-	1,731
Money Market Funds	85749T517	State Street Institutional U.S. Government I	503,804,875	3.60	2.97	10/31/22	11/1/22	1,104,459	-	=	1,104,459
Subtotals		\$	1,289,697,137					\$ 2,671,619	\$ -	\$ - 9	\$ 2,671,619
	459058JV6	International Bank for Reconstruction and [\$	100,000,000	0.13	0.23	4/20/21	4/20/23				
	4581X0CM8	Inter-American Development Bank	100,000,000	2.13	0.58	4/26/21	1/15/25	177,083	(129,379)	-	47,704
	459058JB0	International Bank for Reconstruction and [40,000,000	0.63 0.82	0.57	7/23/21	4/22/25 2/27/26	20,867	(1,947)	-	18,919
	45818WDG8 45950VQG4	Inter-American Development Bank International Finance Corporation	19,500,000	0.82	0.75 0.72	8/25/21 10/22/21	9/23/24	13,325 3.667	(1,071)	-	12,25 ² 6.029
	4581X0DN5	Inter-American Development Bank	10,000,000 28.900.000	0.44	0.72	10/22/21	9/23/24 7/15/25	3,667 15.052	2,362 8,734	-	23.786
	459056HV2	International Bank for Reconstruction and E	50,000,000	1.50	0.99	11/2/21	8/28/24	62,500	(29,623)	-	32,877
	4581X0DZ8	Inter-American Development Bank	50,000,000	0.50	0.79	11/4/21	9/23/24	20.833	11.897	- -	32,730
	4581X0CC0	Inter-American Development Bank	25,756,000	3.00	0.76	12/15/21	10/4/23	64.390	(50,964)	-	13.426
	459058ES8	International Bank for Reconstruction and E	20,700,000	1.88	1.88	12/16/21	10/7/22	20,132	(16,278)	-	3,854
	45906M3B5	International Bank for Reconstruction and E	100.000.000	1.98	1.98	3/23/22	6/14/24	165.000	(10,210)	_	165,000
	4581X0EE4	Inter-American Development Bank	30,000,000	3.25	3.26	7/1/22	7/1/24	81,250	127	-	81,377
	4581X0EE4	Inter-American Development Bank	50,000,000	3.25	3.26	7/1/22	7/1/24	135,417	212	-	135,629
Subtotals		\$	604,156,000			.,.,		\$ 790,015	\$ (197,140)	\$ - :	

Tyield to maturity is calculated at purchase

Investment Transactions

For month ended	October	31.	2022
-----------------	---------	-----	------

	Settle Date	Maturity	Type of Investment	Issuer Name	CUSIP	Par Value	Coupon	YTM	Price	Interest	Transaction Amount
Purchase	10/3/22	11/1/22	Money Market Funds	BlackRock Liquidity Funds - T-Fund	09248U718	\$ 21,880	3.55	2.81 \$	1.00	\$ - \$	(21,880)
Purchase	10/3/22	11/1/22	Money Market Funds	Morgan Stanley Institutional Liquidity	61747C319	11,257,091	0.00		1.00	- '	(11,257,091)
Purchase	10/3/22	11/1/22	Money Market Funds	Morgan Stanley Institutional Liquidity	61747C319	40,000,000	0.00		1.00	-	(40,000,000)
Purchase	10/3/22	6/30/23	Commercial Paper	Toyota Motor Credit Corporation	89233HTW4	50,000,000	0.00	4.58	96.60	-	(48,301,250)
Purchase	10/3/22	9/22/23	Negotiable CDs	Bank of Montreal - Chicago Branch	06367CY27	50,000,000	4.80	5.02	100.00	-	(50,000,000)
Purchase	10/4/22	10/5/22	Federal Agencies	Federal Home Loan Banks	313385J49	50,000,000	0.00	2.96	99.99	-	(49,995,972)
Purchase	10/4/22	10/5/22	Federal Agencies	Federal Home Loan Banks	313385J49	50,000,000	0.00	2.96	99.99	-	(49,995,972)
Purchase	10/5/22	10/6/22	Federal Agencies	Federal Home Loan Banks	313385J56	50,000,000	0.00	2.96	99.99	-	(49,995,931)
Purchase	10/5/22	10/6/22	Federal Agencies	Federal Home Loan Banks	313385J56	50,000,000	0.00	2.96	99.99	-	(49,995,931)
Purchase	10/5/22	10/6/22	Federal Agencies	Federal Home Loan Banks	313385J56	50,000,000	0.00	2.96	99.99	-	(49,995,931)
Purchase	10/6/22	10/7/22	Federal Agencies	Federal Home Loan Banks	313385J64	50,000,000	0.00	2.92	99.99	-	(49,995,875)
Purchase	10/6/22	10/7/22	Federal Agencies	Federal Home Loan Banks	313385J64	50,000,000	0.00	2.92	99.99	-	(49,995,875)
Purchase	10/6/22	10/7/22	Federal Agencies	Federal Home Loan Banks	313385J64	50,000,000	0.00	2.92	99.99	-	(49,995,875)
Purchase	10/6/22	10/6/23	Negotiable CDs	Bank of Montreal - Chicago Branch	06367CYA9	50,000,000	4.97	4.97	100.00	-	(50,000,000)
Purchase	10/7/22	10/11/22	Federal Agencies	Federal Home Loan Banks	313385K21	50,000,000	0.00	0.73	99.97	-	(49,983,611)
Purchase	10/7/22	9/15/25	U.S. Treasuries	United States Department of The Tre	91282CFK2	50,000,000	3.50	4.26	97.94	(106,354)	(49,075,104)
Purchase	10/11/22	10/12/22	Federal Agencies	Federal Home Loan Banks	313385K39	20,000,000	0.00	2.92	99.99	-	(19,998,361)
Purchase	10/11/22	10/12/22	Federal Agencies	Federal Home Loan Banks	313385K39	50,000,000	0.00	2.92	99.99	-	(49,995,903)
Purchase	10/11/22	10/12/22	Federal Agencies	Federal Home Loan Banks	313385K39	50,000,000	0.00	2.92	99.99	-	(49,995,903)
Purchase	10/12/22	10/13/22	Federal Agencies	Federal Home Loan Banks	313385K47	50,000,000	0.00	3.03	99.99	-	(49,995,931)
Purchase	10/12/22	10/13/22	Federal Agencies	Federal Home Loan Banks	313385K47	50,000,000	0.00	3.03	99.99	-	(49,995,931)
Purchase	10/12/22	11/21/22	Commercial Paper	MUFG Bank - New York Branch	62479MLM3	50,000,000	0.00	3.52	99.62	-	(49,810,000)
Purchase	10/13/22	10/14/22	Federal Agencies	Federal Home Loan Banks	313385K54	10,000,000	0.00	3.03	99.99	-	(9,999,194)
Purchase	10/13/22	10/14/22	Federal Agencies		313385K54	50,000,000	0.00	3.03	99.99	-	(49,995,972)
Purchase	10/14/22	10/17/22	Federal Agencies	Federal Home Loan Banks	313385K88	5,000,000	0.00	1.01	99.98	-	(4,998,779)
Purchase	10/14/22	10/17/22	Federal Agencies	Federal Home Loan Banks	313385K88	50,000,000	0.00	1.01	99.98	-	(49,987,792)
Purchase	10/17/22	10/18/22	Federal Agencies		313385K96	15,000,000	0.00	3.03	99.99	-	(14,998,771)
Purchase	10/17/22	10/18/22	Federal Agencies	Federal Home Loan Banks	313385K96	50,000,000	0.00	3.03	99.99	-	(49,995,903)
Purchase	10/18/22	11/1/22	Money Market Funds	Money Market Obligations Trust - Fe	608919718	125,000,000	3.59	2.90	1.00	-	(125,000,000)
Purchase	10/19/22	11/21/22	Commercial Paper	MUFG Bank - New York Branch	62479MLM3	50,000,000	0.00	3.48	99.67	-	(49,837,292)
Purchase	10/20/22	11/1/22	Money Market Funds	Money Market Obligations Trust - Fe	608919718	45,000,000	3.59	2.93	1.00	-	(45,000,000)
Purchase	10/20/22	11/1/22	Money Market Funds	State Street Institutional U.S. Govern	85749T517	100,000,000	3.60	2.96	1.00	-	(100,000,000)
Purchase	10/21/22	11/1/22	Money Market Funds	Money Market Obligations Trust - Fe	608919718	90,000,000	3.59	2.93	1.00	-	(90,000,000)
Purchase	10/21/22	11/1/22	Money Market Funds	BlackRock Liquidity Funds - T-Fund		65,000,000	3.55	2.91	1.00	-	(65,000,000)
Purchase	10/24/22	11/1/22	Money Market Funds	BlackRock Liquidity Funds - T-Fund	09248U718	20,000,000	3.55	2.90	1.00	-	(20,000,000)
Purchase	10/24/22	11/23/22	Negotiable CDs	Norinchukin Bank - New York Branch	65602YZ94	50,000,000	3.57	3.57	100.00	-	(50,000,000)
Purchase	10/25/22	11/1/22	Money Market Funds	BlackRock Liquidity Funds - T-Fund	09248U718	50,000,000	3.55	2.90	1.00	-	(50,000,000)
Purchase	10/27/22	11/1/22	Money Market Funds	BlackRock Liquidity Funds - T-Fund		90,000,000	3.55	2.93	1.00	-	(90,000,000)
Purchase	10/31/22	11/1/22	Money Market Funds	Dreyfus Government Cash Managen		37,329	3.56	2.92	1.00	-	(37,329)
Purchase	10/31/22	11/1/22	Money Market Funds	Money Market Obligations Trust - Fe	608919718	1,243,713	3.59	2.95	1.00	-	(1,243,713)
Purchase	10/31/22	11/1/22	Money Market Funds	BlackRock Liquidity Funds - T-Fund		30,000,000	3.55	2.93	1.00	-	(30,000,000)
Purchase	10/31/22	11/1/22	Money Market Funds	Fidelity Colchester Street Trust - Gov		27,934	3.53	2.91	1.00	-	(27,934)
Purchase	10/31/22	11/1/22	Money Market Funds	Morgan Stanley Institutional Liquidity		116,352	0.00		1.00	-	(116,352)
Purchase	10/31/22	11/1/22	Money Market Funds	State Street Institutional U.S. Govern	85749T517	 1,104,459	3.60	2.97	1.00		(1,104,459)
Subtotals						\$ 1,868,808,759	1.63	2.98 \$	64.40	\$ (106,354) \$	(1,865,741,815)

Investment Transactions

Pooled Fund

Transaction	Settle Date	Maturity	Type of Investment	Issuer Name CUSIP		Par Value	Coupon	YTM	Price	Interest T	ransaction Amount
Sale	10/3/22	11/1/22	Money Market Funds	Money Market Obligations Trust - Fe 608919718	\$	(95,000,000)	3.59	2.85 \$	1.00 \$		95,000,000
Sale	10/3/22	11/1/22	Money Market Funds	Morgan Stanley Institutional Liquidity 61747C707		(11,257,091)	3.57	2.81	1.00	-	11,257,091
Sale	10/4/22	11/1/22	Money Market Funds	Dreyfus Government Cash Manager 262006208		(5,000,000)	3.56	2.70	1.00	-	5,000,000
Sale	10/4/22	11/1/22	Money Market Funds	Money Market Obligations Trust - Fe 608919718		(70,000,000)	3.59	2.85	1.00	=	70,000,000
Sale	10/5/22	11/1/22	Money Market Funds	Money Market Obligations Trust - Fe 608919718		(60,000,000)	3.59	2.88	1.00	=	60,000,000
Sale	10/12/22	11/1/22	Money Market Funds	Money Market Obligations Trust - Fe 608919718		(46,000,000)	3.59	2.88	1.00	-	46,000,000
Sale	10/26/22	11/1/22	Money Market Funds	Money Market Obligations Trust - Fe 608919718		(150,000,000)	3.59	2.94	1.00	=	150,000,000
Sale	10/26/22	11/1/22	Money Market Funds	BlackRock Liquidity Funds - T-Fund 09248U718		(35,000,000)	3.55	2.93	1.00	-	35,000,000
Sale	10/28/22	11/1/22	Money Market Funds	BlackRock Liquidity Funds - T-Fund 09248U718		(25,000,000)	3.55	2.93	1.00	-	25,000,000
Subtotals			•	· · ·	\$	(497,257,091)	3.58	2.89 \$	1.00 \$	- \$	497,257,091
Maturity	10/3/22	10/3/22	Federal Agencies	Federal Farm Credit Banks Funding 3133ELVL5	\$	(40,000,000)	0.70	3.53 \$	100.00 \$	- \$	40,000,000
Maturity	10/5/22	10/5/22	Federal Agencies	Federal Home Loan Banks 313385J49		(100,000,000)	0.00	2.96	100.00	-	100,000,000
Maturity	10/6/22	10/6/22	Federal Agencies	Federal Home Loan Banks 313385J56		(150,000,000)	0.00	2.96	100.00	-	150,000,000
Maturity	10/6/22	10/6/22	U.S. Treasuries	United States Department of The Tre 912796M89		(50,000,000)	0.00	2.88	100.00	-	50,000,000
Maturity	10/7/22	10/7/22	Federal Agencies	Federal Home Loan Banks 313385J64		(150,000,000)	0.00	2.92	100.00	-	150,000,000
Maturity	10/7/22	10/7/22	Supranationals	International Bank for Reconstructior 459058ES8		(64,387,000)	1.88	3.36	100.00	-	64,387,000
Maturity	10/11/22	10/11/22	Federal Agencies	Federal Home Loan Banks 313385K21		(50,000,000)	0.00	2.92	100.00	-	50,000,000
Maturity	10/12/22	10/12/22	Federal Agencies	Federal Home Loan Banks 313385K39		(120,000,000)	0.00	2.92	100.00	-	120,000,000
Maturity	10/12/22	10/12/22	Commercial Paper	MUFG Bank - New York Branch 62479MKC6	i	(50,000,000)	0.00	3.31	100.00	=	50,000,000
Maturity	10/13/22	10/13/22	Federal Agencies	Federal Home Loan Banks 313385K47		(100,000,000)	0.00	3.03	100.00	=	100,000,000
Maturity	10/14/22	10/14/22	Federal Agencies	Federal Home Loan Banks 313385K54		(60,000,000)	0.00	3.03	100.00	-	60,000,000
Maturity	10/17/22	10/17/22	Federal Agencies	Federal Home Loan Banks 313385K88		(55,000,000)	0.00	3.03	100.00	-	55,000,000
Maturity	10/18/22	10/18/22	Federal Agencies	Federal Home Loan Banks 313385K96		(65,000,000)	0.00	3.03	100.00	=	65,000,000
Maturity	10/20/22	10/20/22	Negotiable CDs	Norinchukin Bank - New York Brancł 65602YF47		(50,000,000)	2.50	3.06	100.00	-	50,000,000
Maturity	10/20/22	10/20/22	Commercial Paper	Toyota Motor Credit Corporation 89233HKL7		(50,000,000)	0.00	3.42	100.00	-	50,000,000
Maturity	10/20/22	10/20/22	U.S. Treasuries	United States Department of The Tre 912796V63		(50,000,000)	0.00	2.73	100.00	-	50,000,000
Maturity	10/21/22	10/21/22	Commercial Paper	MUFG Bank - New York Branch 62479MKM4	ļ.	(50,000,000)	0.00	3.17	100.00	-	50,000,000
Maturity	10/21/22	10/21/22	Commercial Paper	Toyota Motor Credit Corporation 89233HKM5	i	(50,000,000)	0.00	3.42	100.00	-	50,000,000
Maturity	10/24/22	10/24/22	Negotiable CDs	Royal Bank of Canada New York Bra 78012UW68	1	(50,000,000)	0.30	3.06	100.00	-	50,000,000
Maturity	10/24/22	10/24/22	Negotiable CDs	Toronto-Dominion Bank - New York I 89114WU52	:	(50,000,000)	1.50	3.06	100.00	-	50,000,000
Maturity	10/24/22	10/24/22	Negotiable CDs	Westpac Banking Corporation - New 96130ALC0		(50,000,000)	0.30	3.06	100.00	-	50,000,000
Maturity	10/26/22	10/26/22	Commercial Paper	MUFG Bank - New York Branch 62479MKS1		(50,000,000)	0.00	3.24	100.00	-	50,000,000
Subtotals			·		\$	(1,504,387,000)	0.25	3.06 \$	100.00 \$	- \$	1,504,387,000

21

Investment Transactions

<u>Transaction</u>	Settle Date	Maturity	Type of Investment	<u>Issuer Name</u>	CUSIP	Par Value Co	upon	<u>YTM</u>	<u>Price</u>	Interest	Transaction Amount
Interest	10/3/22	10/3/22	Federal Agencies	Federal Farm Credit Banks F	unding 3133ELVL5		0.70	3.53		-	\$ 140,000
Interest	10/3/22	11/1/22	Money Market Funds	BlackRock Liquidity Funds - 7	Γ-Fund 09248U718		3.55	2.81		-	21,880
Interest	10/3/22	11/1/22	Money Market Funds	Morgan Stanley Institutional L	iquidity 61747C707		3.57	2.81		-	1,731
Interest	10/4/22	10/4/23	Supranationals	Inter-American Development			3.00	4.26		-	386,340
Interest	10/5/22	4/5/27	Federal Agencies	Federal Farm Credit Banks F	unding 3133ENTS9		2.60	4.12		-	936,000
Interest	10/6/22	4/6/26	Federal Agencies	Federal Farm Credit Banks F			0.69	4.31		-	53,475
Interest	10/7/22	10/7/22	Supranationals	International Bank for Recons			1.88	3.36		-	603,950
Interest	10/11/22	4/8/26	Federal Agencies	Federal Farm Credit Banks F			2.64	4.40		-	660,000
Interest	10/13/22	4/13/23	Federal Agencies	Federal Farm Credit Banks F			0.13	4.12		-	59,375
Interest	10/20/22	10/20/22	Negotiable CDs	Norinchukin Bank - New York			2.50	3.06		-	350,694
Interest	10/20/22	4/20/23	Supranationals	International Bank for Recons			0.13	4.39		-	63,000
Interest	10/21/22	4/21/25	Federal Agencies	Federal Farm Credit Banks F	unding 3133EMWT5		0.60	4.64		-	150,000
Interest	10/24/22	10/24/22	Negotiable CDs	Royal Bank of Canada New Y			0.30	3.06		-	151,667
Interest	10/24/22	10/24/22	Negotiable CDs	Toronto-Dominion Bank - Nev	w York I 89114WU52		1.50	3.06		-	422,917
Interest	10/24/22	10/24/22	Negotiable CDs	Westpac Banking Corporation			0.30	3.06		-	150,833
Interest	10/24/22	4/22/24	Federal Agencies	Federal Farm Credit Banks F	unding 3133EMWV0		0.35	4.65		-	148,696
Interest	10/24/22	4/22/25	Federal Agencies	Federal National Mortgage A			0.63	4.64		-	431,056
Interest	10/24/22	4/22/25	Supranationals	International Bank for Recons			0.63	4.64		-	125,200
Interest	10/27/22	4/27/23	Federal Agencies	Federal Farm Credit Banks F			0.13	4.48		-	27,813
Interest	10/31/22	11/1/22	Money Market Funds	Dreyfus Government Cash M	anagen 262006208		3.56	2.92		-	37,329
Interest	10/31/22	11/1/22	Money Market Funds	Money Market Obligations Tr	ust - Fe 608919718		3.59	2.95		-	1,243,713
Interest	10/31/22	11/1/22	Money Market Funds	Fidelity Colchester Street Tru	st - Go\ 31607A703		3.53	2.91		-	27,934
Interest	10/31/22	11/1/22	Money Market Funds	Morgan Stanley Institutional L			0.00			-	116,352
Interest	10/31/22	11/1/22	Money Market Funds	State Street Institutional U.S.	Goverr 85749T517		3.60	2.97		-	1,104,459
Interest	10/31/22	10/31/24	U.S. Treasuries	United States Department of	The Tr∈ 912828YM6		1.50	4.54		-	375,000
Interest	10/31/22	4/30/25	U.S. Treasuries	United States Department of	The Tr€ 912828ZL7		0.38	4.43		-	93,750
Interest	10/31/22	10/31/25	U.S. Treasuries	United States Department of	The Tre 91282CAT8		0.25	4.45		-	187,500
Interest	10/31/22	4/30/26	U.S. Treasuries	United States Department of	The Tre 91282CBW0		0.75	4.43		-	375,000
Subtotals						 -	2.18	3.66 \$	- \$	-	\$ 8,445,664

Grand Totals	44	Purchases
	(9)	Sales
	(22)	Maturities / Calls
	`13 [´]	Change in number of positions