Office of the Treasurer & Tax Collector City and County of San Francisco

Tajel Shah, Chief Assistant Treasurer Hubert R White, III CFA, CTP, Chief Investment Officer



José Cisneros, Treasurer

May 15, 2023

Investment Report for the month of April 2023

The Honorable London N. Breed Mayor of San Francisco City Hall, Room 200 1 Dr. Carlton B. Goodlett Place San Francisco, CA 94102-4638 The Honorable Board of Supervisors City and County of San Franicsco City Hall, Room 244 1 Dr. Carlton B. Goodlett Place San Francisco, CA 94102-4638

Colleagues,

In accordance with the provisions of California State Government Code, Section 53646, we forward this report detailing the City's pooled fund portfolio as of April 30, 2023. These investments provide sufficient liquidity to meet expenditure requirements for the next six months and are in compliance with our statement of investment policy and California Code.

This correspondence and its attachments show the investment activity for the month of April 2023 for the portfolios under the Treasurer's management. All pricing and valuation data is obtained from Interactive Data Corporation.

CCSF Pooled Fund Investment Earnings Statistics *

			Current Month		Prior Month	
(i.	n \$ million)	Fiscal YTD	<u>April 2023</u>	Fiscal YTD	March 2023	
Average D	Average Daily Balance		\$ 16,728	\$ 14,197	\$ 15,335	
Net Earnin	gs	230.63	38.84	191.79	32.66	
Earned Inc		1.92%	2.83%	1.80%	2.51%	
CCSF Pooled Fund Stati	stics *					
(in \$ million)	% of	Book	Market	Wtd. Avg.	Wtd. Avg.	
Investment Type	Portfolio	Value	Value	Coupon	ΥTM	WAM
U.S. Treasuries	21.68%	\$ 3,877.9	\$ 3,655.9	0.90%	0.86%	708
Federal Agencies	40.14%	6,955.2	6,769.6	1.81%	2.56%	543
Public Time Deposits	0.18%	30.0	30.0	4.75%	4.75%	52
Negotiable CDs	12.25%	2,070.0	2,066.8	4.85%	4.85%	161
Commercial Paper	3.81%	631.5	642.3	0.00%	5.12%	81
Money Market Funds	18.48%	3,117.4	3,117.4	4.93%	4.76%	1
Supranationals	3.47%	611.2	584.6	0.41%	1.82%	612
['] Totals	100.0%	\$ 17,293.2	\$ 16,866.4	2.51%	2.96%	416

In the remainder of this report, we provide additional information and analytics at the security-level and portfolio-level, as recommended by the California Debt and Investment Advisory Commission.

Respectfully,

José Cisneros Treasurer

cc: Treasury Oversight Committee: Aimee Brown, Kevin Kone, Brenda Kwee McNulty, Meghan Wallace Ben Rosenfield - Controller, Office of the Controller Mark de la Rosa - Director of Audits, Office of the Controller Mayor's Office of Public Policy and Finance San Francisco County Transportation Authority San Francisco Public Library San Francisco Health Service System

Portfolio Summary Pooled Fund

As of April 30, 2023

(in \$ million)		Book	Market	Market/Book	Current %	Max. Policy	
Security Type	Par Value	Value	Value	Price	Allocation	Allocation	Compliant?
U.S. Treasuries	\$ 3,875.0	\$ 3,877.9	\$ 3,655.9	94.27	21.68%	100%	Yes
Federal Agencies	6,972.4	6,955.2	6,769.6	97.33	40.14%	100%	Yes
State & Local Government							
Agency Obligations	-	-	-	-	0.00%	20%	Yes
Public Time Deposits	30.0	30.0	30.0	100.00	0.18%	100%	Yes
Negotiable CDs	2,070.0	2,070.0	2,066.8	99.84	12.25%	30%	Yes
Bankers Acceptances	-	-	-	-	0.00%	40%	Yes
Commercial Paper	650.0	631.5	642.3	101.70	3.81%	25%	Yes
Medium Term Notes	-	-	-	-	0.00%	30%	Yes
Repurchase Agreements	-	-	-	-	0.00%	10%	Yes
Reverse Repurchase/							
Securities Lending Agreements	-	-	-	-	0.00%	\$75mm	Yes
Money Market Funds - Government	3,117.4	3,117.4	3,117.4	100.00	18.48%	20%	Yes
LAIF	-	-	-	-	0.00%	\$50mm	Yes
Supranationals	604.2	611.2	584.6	95.65	3.47%	30%	Yes
TOTAL	\$ 17,319.0	\$ 17,293.2	\$ 16,866.4	97.53	100.00%	-	Yes

The City and County of San Francisco uses the following methodology to determine compliance: Compliance is pre-trade and calculated on a par value basis of the overall portfolio value. Cash balances are included in the City's compliance calculations.

Please note the information in this report does not include cash balances. Due to fluctuations in the market value of the securities held in the Pooled Fund and changes in the City's cash position, the allocation limits may be exceeded on a post-trade compliance basis. In these instances, no compliance violation has occurred, as the policy limits were not exceeded prior to trade execution. The full Investment Policy can be found at https://sftreasurer.org/banking-investments/investments

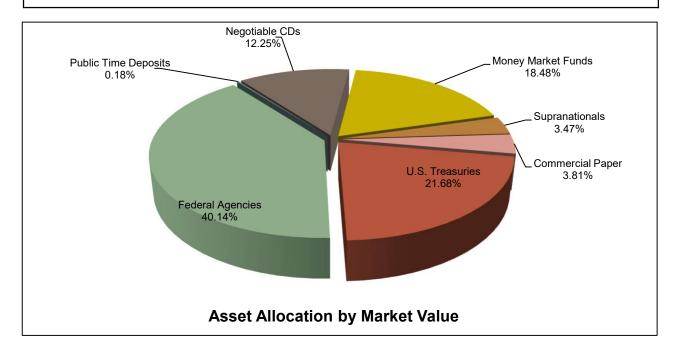
Totals may not add due to rounding.

City and County of San Francisco Pooled Fund Portfolio Statistics

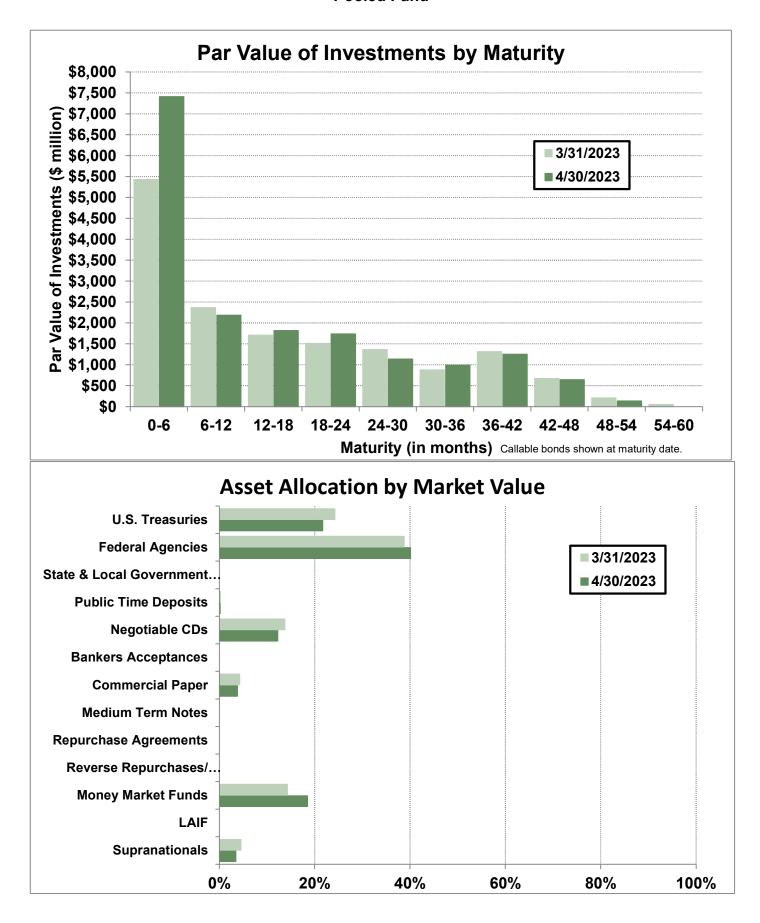
For the month ended April 30, 2023

Average Daily Balance	\$16,727,797,731	
Net Earnings	\$38,841,990	
Earned Income Yield	2.83%	
Weighted Average Maturity	416 days	
	-	

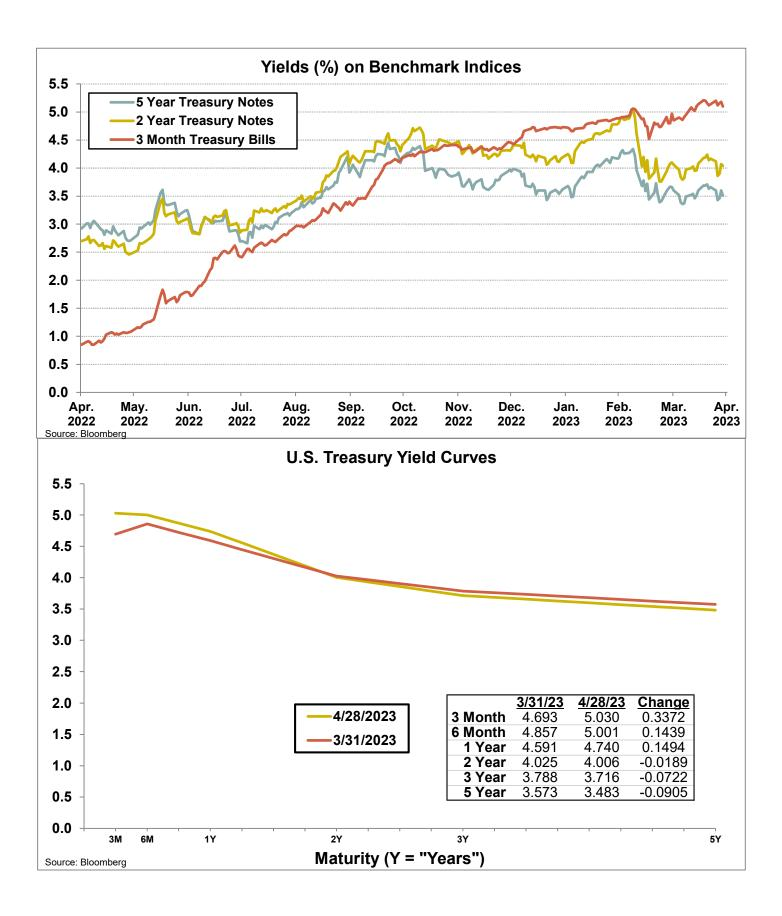
			Par	Book	Market
Investment Type	(\$ million)		Value	Value	Value
U.S. Treasuries		\$	3,875.0	\$ 3,877.9	\$ 3,655.9
Federal Agencies			6,972.4	6,955.2	6,769.6
Public Time Deposits			30.0	30.0	30.0
Negotiable CDs			2,070.0	2,070.0	2,066.8
Commercial Paper			650.0	631.5	642.3
Money Market Funds			3,117.4	3,117.4	3,117.4
Supranationals			604.2	611.2	584.6
Total		\$1	7,319.0	\$ 17,293.2	\$ 16,866.4



Portfolio Analysis Pooled Fund



Yield Curves



As of April 30, 2023

AS 01 April 30, 2023			Maturity			Onininal Cost and	A	
			Maturity			Original Cost and	Amortized	
<u>Type of Investment</u>	CUSIP	<u>Issuer Name</u>	<u>Date</u>	<u>Coupon</u>		Purchase Interest	Book Value	Market Value
U.S. Treasuries	912828ZU7	UNITED STATES TREASURY	6/15/2023	0.25 \$,	\$ 150,136,719	\$ 150,007,575	\$ 149,109,375
U.S. Treasuries	912828S35	UNITED STATES TREASURY	6/30/2023	1.38	100,000,000	100,744,141	100,074,158	99,390,625
U.S. Treasuries	91282CCK5	UNITED STATES TREASURY	6/30/2023	0.13	50,000,000	49,865,234	49,988,923	49,585,938
U.S. Treasuries	912828S92	UNITED STATES TREASURY	7/31/2023	1.25	100,000,000	102,439,453	100,260,858	99,015,625
U.S. Treasuries	91282CAK7	UNITED STATES TREASURY	9/15/2023	0.13	50,000,000	49,886,719	49,979,740	49,109,375
U.S. Treasuries	912828WE6	UNITED STATES TREASURY	11/15/2023	2.75	50,000,000	51,960,938	50,271,704	49,406,250
U.S. Treasuries	91282CBA8	UNITED STATES TREASURY	12/15/2023	0.13	150,000,000	148,613,281	149,588,062	145,640,625
U.S. Treasuries	91282CDV0	UNITED STATES TREASURY	1/31/2024	0.88	100,000,000	97,996,094	99,181,918	97,015,625
U.S. Treasuries	9128285Z9	UNITED STATES TREASURY	1/31/2024	2.50	50,000,000	52,511,719	50,813,572	49,101,563
U.S. Treasuries	912828B66	UNITED STATES TREASURY	2/15/2024	2.75	50,000,000	50,250,000	50,107,407	49,132,813
U.S. Treasuries	91282CBR1	UNITED STATES TREASURY	3/15/2024	0.25	50,000,000	48,708,984	49,441,959	48,039,063
U.S. Treasuries	91282CCC3	UNITED STATES TREASURY	5/15/2024	0.25	50,000,000	49,718,750	49,898,020	47,695,313
U.S. Treasuries	912828XT2	UNITED STATES TREASURY	5/31/2024	2.00	50,000,000	52,263,672	50,845,674	48,523,438
U.S. Treasuries	91282CCL3	UNITED STATES TREASURY	7/15/2024	0.38	150,000,000	147,531,250	148,685,379	142,593,750
U.S. Treasuries	912828Y87	UNITED STATES TREASURY	7/31/2024	1.75	50,000,000	52,210,938	50,828,875	48,265,625
U.S. Treasuries	91282CCT6	UNITED STATES TREASURY	8/15/2024	0.38	50,000,000	49,898,438	49,955,859	47,398,438
U.S. Treasuries	912828YM6	UNITED STATES TREASURY	10/31/2024	1.50	50,000,000	51,746,094	50,740,236	47,914,063
U.S. Treasuries	912828G38	UNITED STATES TREASURY	11/15/2024	2.25	100,000,000	106,388,672	102,678,007	96,843,750
U.S. Treasuries	912828YY0	UNITED STATES TREASURY	12/31/2024	1.75	50,000,000	52,226,563	50,979,238	47,992,188
U.S. Treasuries	912828Z52	UNITED STATES TREASURY	1/31/2025	1.38	100,000,000	103,023,438	101,389,289	95,281,250
U.S. Treasuries	912828ZC7	UNITED STATES TREASURY	2/28/2025	1.13	100,000,000	102,009,766	100,934,996	94,703,125
U.S. Treasuries	912828ZF0	UNITED STATES TREASURY	3/31/2025	0.50	100,000,000	99,619,141	99,815,413	93,468,750
U.S. Treasuries	912828ZL7	UNITED STATES TREASURY	4/30/2025	0.38	50,000,000	49,615,234	49,805,351	46,492,188
U.S. Treasuries	912828XB1	UNITED STATES TREASURY	5/15/2025	2.13	50,000,000	52,849,609	51,571,398	48,109,375
U.S. Treasuries	912828ZW3	UNITED STATES TREASURY	6/30/2025	0.25	450,000,000	442,748,047	446,073,257	415,828,125
U.S. Treasuries	91282CAB7	UNITED STATES TREASURY	7/31/2025	0.25	100,000,000	98,822,266	99,334,851	92,093,750
U.S. Treasuries	91282CFK2	UNITED STATES TREASURY	9/15/2025	3.50	50,000,000	48,968,750	49,166,550	49,539,063
U.S. Treasuries	91282CAM3	UNITED STATES TREASURY	9/30/2025	0.25	100,000,000	98,390,625	99,093,477	91,812,500
U.S. Treasuries	91282CAT8	UNITED STATES TREASURY	10/31/2025	0.25	150,000,000	147,425,781	148,619,729	137,203,125
U.S. Treasuries	91282CBC4	UNITED STATES TREASURY	12/31/2025	0.38	100,000,000	98,726,563	99,298,303	91,500,000
U.S. Treasuries	91282CBW0	UNITED STATES TREASURY	4/30/2026	0.75	100,000,000	99,392,578	99,623,205	91,593,750
U.S. Treasuries	912828R36	UNITED STATES TREASURY	5/15/2026	1.63	100,000,000	104,093,750	102,610,539	93,984,375
U.S. Treasuries	91282CCJ8	UNITED STATES TREASURY	6/30/2026	0.88	450,000,000	449,880,859	449,850,406	412,453,125
U.S. Treasuries	91282CCW9	UNITED STATES TREASURY	8/31/2026	0.75	50,000,000	49,449,219	49,626,890	45,421,875
U.S. Treasuries	91282CCZ2	UNITED STATES TREASURY	9/30/2026	0.88	150,000,000	148,679,688	149,090,798	136,687,500
U.S. Treasuries	91282CDK4	UNITED STATES TREASURY	11/30/2026	1.25	150,000,000	147,267,578	147,895,604	138,000,000
U.S. Treasuries	91282CDQ1	UNITED STATES TREASURY	12/31/2026	1.25	50,000,000	47,107,422	47,769,819	45,921,875
U.S. Treasuries	91282CEF4	UNITED STATES TREASURY	3/31/2027	2.50	25,000,000	24,757,812	24,809,710	23,992,188
Subtotals	U ILOLOLI I			0.90 \$			\$ 3,870,706,750	\$ 3,655,859,375
				· · ·				
Federal Agencies	3133EMYX4	FEDERAL FARM CREDIT BANKS FU	5/10/2023	0.13 \$	112,500,000	\$ 112,356,000	\$ 112,498,225	\$ 112,363,200
Federal Agencies	313384FX2	FEDERAL HOME LOAN BANKS	5/22/2023	0.00	30,000,000	29,750,100	29,916,700	29,917,860
Federal Agencies	313384FZ7	FEDERAL HOME LOAN BANKS	5/24/2023	0.00	15,000,000	14,918,100	14,955,150	14,955,015
Federal Agencies	313384GB9	FEDERAL HOME LOAN BANKS	5/26/2023	0.00	29,000,000	28,830,350	28,905,750	28,905,257
Federal Agencies	3130AMRY0	FEDERAL HOME LOAN BANKS	6/2/2023	0.13	15,000,000	14,986,200	14,999,393	14,936,850
Federal Agencies	313384GJ2	FEDERAL HOME LOAN BANKS	6/2/2023	0.00	75,000,000	74,488,667	74,685,333	74,683,650
Federal Agencies	3133EMF31	FEDERAL FARM CREDIT BANKS FU	6/2/2023	0.13	100,000,000	99,938,000	99,997,282	99,579,000
Federal Agencies	313384GP8	FEDERAL HOME LOAN BANKS	6/7/2023	0.00	50,000,000	49,631,722	49,756,674	49,754,600
Federal Agencies	3133EMH96	FEDERAL FARM CREDIT BANKS FU	6/14/2023	0.13	50,000,000	49,864,850	49,991,695	49,708,550
5					,,	, ,	, - ,	,,

			Maturity			Original Cost and	Amortized	
Type of Investment	CUSIP	Issuer Name	Date	Coupon	Par Value	Purchase Interest	Book Value	Market Value
Federal Agencies	313384GY9	FEDERAL HOME LOAN BANKS	6/16/2023	0.00	55.000.000	54,526,083	54,669,694	54,660,760
Federal Agencies	313384HD4	FEDERAL HOME LOAN BANKS	6/21/2023	0.00	100,000,000	99,074,688	99,330,625	99,311,800
Federal Agencies	3130AUNE0	FEDERAL HOME LOAN BANKS	6/26/2023	4.78	29,000,000	29,000,000	29,000,000	28,985,674
Federal Agencies	3133EM3S9	FEDERAL FARM CREDIT BANKS FU	6/26/2023	0.20	98,067,000	97,806,076	98,041,192	97,346,502
Federal Agencies	313312HL7	FEDERAL FARM CREDIT BANKS FU	6/28/2023	0.00	17,000,000	16,823,937	16,869,081	16,865,836
Federal Agencies	313384HT9	FEDERAL HOME LOAN BANKS	7/5/2023	0.00	50,000,000	49,518,500	49,565,313	49,555,900
Federal Agencies	313384JC4	FEDERAL HOME LOAN BANKS	7/14/2023	0.00	50,000,000	49,366,667	49,506,667	49,493,400
Federal Agencies	3133EMS37	FEDERAL FARM CREDIT BANKS FU		0.13	100,000,000	99,835,044	99,983,278	99,009,700
Federal Agencies	3133ENEY2	FEDERAL FARM CREDIT BANKS FU		0.45	50,000,000	49,996,500	49,999,516	49,473,200
Federal Agencies	313384JS9	FEDERAL HOME LOAN BANKS	7/28/2023	0.00	50,000,000	49,273,333	49,413,333	49,393,750
Federal Agencies	313384KF5	FEDERAL HOME LOAN BANKS	8/10/2023	0.00	75,000,000	73,774,917	73,985,792	73,954,200
Federal Agencies	3133EM2E1	FEDERAL FARM CREDIT BANKS FU	8/10/2023	0.16	50.000.000	49.970.000	49,995,849	49,331,650
Federal Agencies	3137EAEV7	FEDERAL HOME LOAN MORTGAGE	8/24/2023	0.25	40,776,000	40,542,761	40,733,153	40,165,094
Federal Agencies	313384LJ6	FEDERAL HOME LOAN BANKS	9/6/2023	0.00	50,000,000	48,055,750	49,178,667	49,112,750
Federal Agencies	3130AJXD6	FEDERAL HOME LOAN BANKS	9/8/2023	0.13	20,975,000	20,806,361	20,940,366	20,611,440
Federal Agencies	313383YJ4	FEDERAL HOME LOAN BANKS	9/8/2023	3.38	90,000,000	90,243,750	90,077,745	89,445,870
Federal Agencies	3135G0U43	FEDERAL NATIONAL MORTGAGE A		2.88	29,648,000	30,793,302	29,887,051	29,408,503
Federal Agencies	313384LY3	FEDERAL HOME LOAN BANKS	9/20/2023	0.00	50,000,000	48,969,778	49,037,556	49,013,700
Federal Agencies	313384MD8	FEDERAL HOME LOAN BANKS	9/25/2023	0.00	50,000,000	48,950,875	48,998,563	48,978,950
Federal Agencies	3133EM6N7	FEDERAL FARM CREDIT BANKS FU		0.00	50,000,000	49,950,000	49,989,795	49,019,200
Federal Agencies	313384MH9	FEDERAL HOME LOAN BANKS	9/29/2023	0.00	50,000,000	48,897,500	48,972,361	48,951,200
Federal Agencies	313384MQ9	FEDERAL HOME LOAN BANKS	10/6/2023	0.00	66,000,000	64,517,750	64,580,633	64,554,336
Federal Agencies	313384MV8	FEDERAL HOME LOAN BANKS	10/11/2023	0.00	100,000,000	97,573,333	97,826,667	97,740,300
Federal Agencies	313384NE5	FEDERAL HOME LOAN BANKS	10/20/2023	0.00	89,113,000	86,905,473	87,026,766	86,992,467
Federal Agencies	3133ENGF1	FEDERAL FARM CREDIT BANKS FU		0.50	125,000,000	124,818,750	124,946,720	121,793,500
Federal Agencies	3130A3VC5	FEDERAL HOME LOAN BANKS	12/8/2023	2.25	40,000,000	41,204,000	40,365,500	39,350,080
Federal Agencies	3133ENHR4	FEDERAL FARM CREDIT BANKS FU		0.68	112,000,000	111,946,088	111,982,792	109,002,096
Federal Agencies	3130AU4V3	FEDERAL HOME LOAN BANKS	1/8/2024	4.80	36,000,000	35,986,400	35,991,345	35,952,804
Federal Agencies	3133ENLF5	FEDERAL FARM CREDIT BANKS FU	1/18/2024	0.90	61,856,000	61,439,815	61,701,834	60,112,218
Federal Agencies	313384ST7	FEDERAL HOME LOAN BANKS	2/6/2024	0.00	10,650,000	10,236,780	10,250,980	10,253,852
Federal Agencies	3130AFW94	FEDERAL HOME LOAN BANKS	2/13/2024	2.50	39,010,000	40,648,810	39,583,484	38,289,875
Federal Agencies	3133ELNE0	FEDERAL FARM CREDIT BANKS FU		1.43	20,495,000	20,950,604	20,587,206	19,948,603
Federal Agencies	3130AUYG3	FEDERAL HOME LOAN BANKS	2/16/2024	5.10	25,000,000	24,996,500	24,997,210	25,031,425
Federal Agencies	3133EMRZ7	FEDERAL FARM CREDIT BANKS FU		0.25	110,000,000	109,960,400	109,989,115	105,925,930
Federal Agencies	3130ARHG9	FEDERAL HOME LOAN BANKS	2/28/2024	2.13	36,000,000	35,958,960	35,982,362	35,200,404
Federal Agencies	3130ATUQ8	FEDERAL HOME LOAN BANKS	3/8/2024	4.75	115,000,000	114,976,300	114,983,273	114,854,295
Federal Agencies		FEDERAL FARM CREDIT BANKS FU	3/18/2024	0.30				
	3133EMWV0		4/22/2024	0.30	100,000,000	99,878,950 84,992,791	99,964,436 84,976,835	96,101,600
Federal Agencies Federal Agencies	3133ENWP1		5/16/2024	2.63	84,969,000 95,000,000	94,871,750	94,933,156	81,388,491
0	3133ENYH7				, ,	, ,	, ,	92,927,100
Federal Agencies				2.63	100,000,000	99,871,000	99,928,353	97,812,100
Federal Agencies	3130A1XJ2	FEDERAL HOME LOAN BANKS	6/14/2024	2.88	109,435,000	109,808,808	109,636,678	107,323,561
Federal Agencies	3130ASHK8	FEDERAL HOME LOAN BANKS	6/14/2024	3.13	56,210,000	56,019,452	56,097,266	55,276,858
Federal Agencies	3133ENYX2	FEDERAL FARM CREDIT BANKS FU	6/17/2024	3.25	100,000,000	99,911,250	99,949,858	98,463,400
Federal Agencies	3133ENZS2	FEDERAL FARM CREDIT BANKS FU	6/28/2024	3.10	100,000,000	99,947,000	99,969,259	98,266,400
Federal Agencies	3130ASME6	FEDERAL HOME LOAN BANKS	7/8/2024	3.00	42,500,000	42,417,550	42,451,049	41,711,880
Federal Agencies	3133EMV25	FEDERAL FARM CREDIT BANKS FU	7/23/2024	0.45	50,000,000	50,092,000	50,038,177	47,549,300
Federal Agencies	3133EPBF1	FEDERAL FARM CREDIT BANKS FU	8/21/2024	4.88	55,000,000	54,977,700	54,980,513	55,212,795
Federal Agencies	3133ENJ84	FEDERAL FARM CREDIT BANKS FU	8/26/2024	3.38	50,000,000	49,916,500	49,944,828	49,246,650
Federal Agencies	3130ATVD6	FEDERAL HOME LOAN BANKS	9/13/2024	4.88	50,000,000	50,062,000	50,046,155	50,234,900
Federal Agencies	3133EM5X6	FEDERAL FARM CREDIT BANKS FU	9/23/2024	0.43	125,000,000	124,873,750	124,941,137	118,209,000

			Maturity			Original Cost and	Amortized	
Type of Investment	CUSIP	Issuer Name	Date	<u>Coupon</u>	Par Value	Purchase Interest	Book Value	Market Value
Federal Agencies	3133ENP79	FEDERAL FARM CREDIT BANKS FU	9/26/2024	4.25	50,000,000	49,996,000	49,997,187	49,835,000
Federal Agencies	3135GAFY2	FEDERAL NATIONAL MORTGAGE A		5.32	100,000,000	100,000,000	100,000,000	99,743,200
Federal Agencies	3130ATT31	FEDERAL HOME LOAN BANKS	10/3/2024	4.50	50,000,000	49,860,500	49,896,468	50,010,200
Federal Agencies	3133EPHD0	FEDERAL FARM CREDIT BANKS FU		4.50	45,000,000	44,927,400	44,927,797	45,036,720
Federal Agencies	3133ENEJ5	FEDERAL FARM CREDIT BANKS FU		0.88	70,000,000	69,919,500	69,958,354	66,335,080
Federal Agencies	3133ENZ94	FEDERAL FARM CREDIT BANKS FU	11/18/2024	4.50	25,000,000	24,973,500	24,979,445	25,007,025
Federal Agencies	3133ELCP7	FEDERAL FARM CREDIT BANKS FU	12/3/2024	1.63	25,000,000	24,960,000	24,987,258	23,948,900
Federal Agencies	3133ENGQ7	FEDERAL FARM CREDIT BANKS FU	12/9/2024	0.92	100,000,000	99,948,000	99,972,102	94,672,000
Federal Agencies	3133EN4N7	FEDERAL FARM CREDIT BANKS FU		4.25	60,000,000	59,891,900	59,911,420	59,872,920
Federal Agencies	3135GAG39	FEDERAL NATIONAL MORTGAGE A	12/30/2024	5.38	100,000,000	100,000,000	100,000,000	99,771,400
Federal Agencies	3133ENKS8	FEDERAL FARM CREDIT BANKS FU	1/6/2025	1.13	70,000,000	69,842,500	69,911,072	66,451,490
Federal Agencies	3135G0X24	FEDERAL NATIONAL MORTGAGE A	1/7/2025	1.63	39,060,000	40,632,556	39,775,009	37,384,365
Federal Agencies	3133ENZ37	FEDERAL FARM CREDIT BANKS FU	1/10/2025	4.88	50,000,000	49,997,780	49,998,262	50,426,600
Federal Agencies	3133EPAG0	FEDERAL FARM CREDIT BANKS FU	2/10/2025	4.25	39,875,000	39,663,265	39,686,437	39,850,796
Federal Agencies	3137EAEP0	FEDERAL HOME LOAN MORTGAGE	2/12/2025	1.50	133,532,000	135,388,452	134,409,089	127,312,079
Federal Agencies	3130AUVZ4	FEDERAL HOME LOAN BANKS	2/13/2025	4.50	50,000,000	49,921,500	49,929,769	50,190,350
Federal Agencies	3130AV7L0	FEDERAL HOME LOAN BANKS	2/28/2025	5.00	60,000,000	59,920,800	59,927,219	60,776,460
Federal Agencies	3133ELQY3	FEDERAL FARM CREDIT BANKS FU	3/3/2025	1.21	40,000,000	39,954,960	39,983,241	37,888,720
Federal Agencies	3133EMWT5		4/21/2025	0.60	50,000,000	49,973,500	49,986,922	46,660,350
Federal Agencies	3135G03U5	FEDERAL NATIONAL MORTGAGE A		0.63	137,938,000	136,719,742	137,216,634	128,752,295
Federal Agencies	3133ENXE5	FEDERAL FARM CREDIT BANKS FU	5/23/2025	2.85	26,000,000	25,963,600	25,974,992	25,347,140
Federal Agencies	3130ASG86	FEDERAL HOME LOAN BANKS	6/13/2025	3.38	24,640,000	24,806,223	24,763,159	24,284,198
Federal Agencies	3133EN4B3	FEDERAL FARM CREDIT BANKS FU		4.25	45,000,000	44,967,233	44,972,221	45,140,490
Federal Agencies	3133ENYQ7	FEDERAL FARM CREDIT BANKS FU	6/13/2025	2.95	50,000,000	49,975,500	49,982,698	48,851,500
Federal Agencies	3135G04Z3	FEDERAL NATIONAL MORTGAGE A		0.50	14,655,000	14,346,240	14,468,352	13,595,238
Federal Agencies	3130AN4A5	FEDERAL HOME LOAN BANKS	6/30/2025	0.70	17,680,000	17,734,631	17,709,823	16,453,202
Federal Agencies	3135G05X7	FEDERAL NATIONAL MORTGAGE A		0.38	97,500,000	96,546,250	97,007,326	89,687,033
Federal Agencies	3130A8ZQ9	FEDERAL HOME LOAN BANKS	9/12/2025	1.75	10,295,000	10,575,333	10,466,977	9,778,912
Federal Agencies	3137EAEX3	FEDERAL HOME LOAN MORTGAGE	9/23/2025	0.38	22,600,000	22,295,352	22,439,620	20,755,343
Federal Agencies	3133EPDL6	FEDERAL FARM CREDIT BANKS FU	10/1/2025	4.85	50,000,000	50,000,000	50,000,000	51,018,350
Federal Agencies	3133ENEG1	FEDERAL FARM CREDIT BANKS FU		1.05	94,675,000	94,545,232	94,592,307	88,119,135
Federal Agencies	3133ENHM5			1.17	95,000,000	94,903,100	94,936,329	88,527,365
Federal Agencies	3133EN5E6	FEDERAL FARM CREDIT BANKS FU		4.00	60,000,000	59,818,050	59,838,470	60,107,760
Federal Agencies	3133EN6A3	FEDERAL FARM CREDIT BANKS FU	1/13/2026	4.00	50,000,000	49,959,600	49,963,581	50,103,600
Federal Agencies	3130AUTC8	FEDERAL HOME LOAN BANKS	2/6/2026	4.01	21,100,000	20,990,128	20,993,918	21,155,662
Federal Agencies	3133EPBJ3	FEDERAL FARM CREDIT BANKS FU		4.38	103,000,000	102,825,580	102,836,243	104,267,724
Federal Agencies	3133ENJ35	FEDERAL FARM CREDIT BANKS FU	2/25/2026	3.32	35,000,000	34,957,650	34,965,888	34,456,135
Federal Agencies	3133EMZ21	FEDERAL FARM CREDIT BANKS FU	4/6/2026	0.69	15,500,000	15,458,150	15,473,650	14,144,060
Federal Agencies	3133ENUD0	FEDERAL FARM CREDIT BANKS FU	4/8/2026	2.64	50,000,000	49,903,000	49,928,760	48,299,000
Federal Agencies	3130ANNM8	FEDERAL HOME LOAN BANKS	7/13/2026	1.05	100,000,000	100,000,000	100,000,000	90,952,000
Federal Agencies	3130ANMP2 3130ANTG5		7/27/2026	1.07 1.05	100,000,000	100,000,000	100,000,000	90,889,400
Federal Agencies		FEDERAL HOME LOAN BANKS	8/10/2026		100,000,000	100,000,000	100,000,000	90,746,100
Federal Agencies	3130AP6T7 3130APPR0	FEDERAL HOME LOAN BANKS	9/3/2026 10/19/2026	1.08 1.43	100,000,000	100,000,000 100,000,000	100,000,000	90,671,500
Federal Agencies		FEDERAL HOME LOAN BANKS			100,000,000	, ,	100,000,000	91,398,900
Federal Agencies Federal Agencies	3130AQ7L1 3130AQJ95	FEDERAL HOME LOAN BANKS FEDERAL HOME LOAN BANKS	11/16/2026 12/14/2026	1.61 1.65	100,000,000 100,000,000	100,000,000 100,000,000	100,000,000 100,000,000	91,751,200 91,692,300
Federal Agencies	3130AQJ95 3130ARB59	FEDERAL HOME LOAN BANKS	3/8/2027	2.35	100,000,000	100,000,000	100,000,000	93,824,500
Federal Agencies	3133ENRD4	FEDERAL FOME LOAN BANKS FEDERAL FARM CREDIT BANKS FU	3/10/2027	2.35	48,573,000	47,432,020	47,689,681	93,824,500 45,046,940
Federal Agencies	3133ENTS9	FEDERAL FARM CREDIT BANKS FU	4/5/2027	2.60	72,000,000	71,573,348	71,664,523	45,048,940 69,111,504
Federal Agencies	3133EN2L3	FEDERAL FARM CREDIT BANKS FU	5/17/2027	4.13	55,650,000	55,613,093	55,616,801	56,488,479
r cuciai Ayenoles	JIJJEINZEJ		0/11/2021	4.15	55,050,000	00,010,000	00,010,001	00,700,773

			Maturity				Original Cost and		Amortized		
Type of Investment	CUSIP	Issuer Name	Date	Coupon		Par Value	Purchase Interest		Book Value		Market Value
Federal Agencies	3130ASGU7	FEDERAL HOME LOAN BANKS	6/11/2027	3.50		44,100,000	44,710,878		44,613,302		43,787,596
Federal Agencies	3133ENZK9	FEDERAL FARM CREDIT BANKS FU	6/28/2027	3.24		27,865,000	28,099,066		28,060,678		27,388,425
Federal Agencies	3133EPBM6	FEDERAL FARM CREDIT BANKS FU	8/23/2027	4.13		10,000,000	9,974,000		9,975,061		10,167,650
Subtotals	O TOOLT DINO		0/20/2021	1.54	\$	6,972,442,000	\$ 6,955,165,384	\$	6,956,923,428	\$	6,769,553,572
					Ŧ	.,,,	+ -,,,	Ŧ	-,,,	Ŧ	-,,,
Public Time Deposits	PPFTL68P0	Bank of San Francisco	6/5/2023	4.69	\$	10,000,000	\$ 10,000,000	\$	10,000,000	\$	10,000,000
Public Time Deposits	PPG03UL74	Bridge Bank	6/19/2023	4.72		10,000,000	10,000,000	·	10,000,000	·	10,000,000
Public Time Deposits	PPFTLUBP3	Bank of San Francisco	7/10/2023	4.85		10,000,000	10,000,000		10,000,000		10,000,000
Subtotals				4.75	\$	30,000,000	\$ 30,000,000	\$	30,000,000	\$	30,000,000
	05000/050		F 10 10000	5.00	•	50 000 000	* -0 0 0 0 0	•	50 000 000	•	50 000 050
Negotiable CDs	65602Y3E8	Norinchukin Bank - New York Branch	5/8/2023	5.20	\$	50,000,000	* / /	\$	50,000,000	\$	50,003,350
Negotiable CDs	89115B3A6	Toronto-Dominion Bank - New York Br		3.60		100,000,000	100,000,000		100,000,000		99,777,100
Negotiable CDs	78012U6W0	Royal Bank of Canada New York Bran	6/15/2023	3.71		50,000,000	50,000,000		50,000,000		49,895,000
Negotiable CDs	78012U7H2	Royal Bank of Canada New York Bran	6/15/2023	3.68		50,000,000	50,000,000		50,000,000		49,893,350
Negotiable CDs	89115BAW0	Toronto-Dominion Bank - New York Br		3.90		50,000,000	50,000,000		50,000,000		49,875,050
Negotiable CDs	06367CX51	Bank of Montreal - Chicago Branch	6/30/2023	3.92		50,000,000	50,000,000		50,000,000		49,876,800
Negotiable CDs	06367CWT0	Bank of Montreal - Chicago Branch	7/3/2023	3.75		50,000,000	50,000,000		50,000,000		49,854,900
Negotiable CDs	78015J3N5	Royal Bank of Canada New York Bran	7/3/2023	3.73		50,000,000	50,000,000		50,000,000		49,853,150
Negotiable CDs	06367CXA0	Bank of Montreal - Chicago Branch	7/3/2023	3.84		50,000,000	50,000,000		50,000,000		49,863,500
Negotiable CDs	06417MB87	Bank of Nova Scotia - Houston Branch	7/3/2023	3.73		50,000,000	50,000,000		50,000,000		49,854,150
Negotiable CDs	78015JAJ6	Royal Bank of Canada New York Bran	7/3/2023	4.02		50,000,000	50,000,000		50,000,000		49,879,850
Negotiable CDs	06367D2M6	Bank of Montreal - Chicago Branch	7/3/2023	5.30		50,000,000	50,000,000		50,000,000		49,999,900
Negotiable CDs	65602Y7E4	Norinchukin Bank - New York Branch	8/16/2023	5.05		50,000,000	50,000,000		50,000,000		49,953,500
Negotiable CDs	06367CXR3	Bank of Montreal - Chicago Branch	8/28/2023	4.23		50,000,000	50,000,000		50,000,000		49,793,150
Negotiable CDs	78015JFJ1	Royal Bank of Canada New York Bran		4.75		50,000,000	50,000,000		50,000,000		49,816,700
Negotiable CDs	78015JHJ9	Royal Bank of Canada New York Bran		4.81		50,000,000	50,000,000		50,000,000		49,859,350
Negotiable CDs	06367CY27	Bank of Montreal - Chicago Branch	9/22/2023	4.80		50,000,000	50,000,000		50,000,000		49,857,850
Negotiable CDs	06367CXX0	Bank of Montreal - Chicago Branch	9/25/2023	4.82		50,000,000	50,000,000		50,000,000		49,857,200
Negotiable CDs	78015JH67	Royal Bank of Canada New York Bran		4.76		50,000,000	50,000,000		50,000,000		49,845,350
Negotiable CDs	06367CYA9	Bank of Montreal - Chicago Branch	10/6/2023	4.97		50,000,000	50,000,000		50,000,000		49,842,950
Negotiable CDs	89115BC73	Toronto-Dominion Bank - New York Br		5.57		50,000,000	50,000,000		50,000,000		50,003,850
Negotiable CDs	78015JMJ3	Royal Bank of Canada New York Bran		5.46		50,000,000	50,000,000		50,000,000		49,980,800
Negotiable CDs	06367D4E2	Bank of Montreal - Chicago Branch	10/24/2023	5.42		100,000,000	100,000,000		100,000,000		99,983,300
Negotiable CDs	13606KRZ1			5.32		50,000,000	50,000,000		50,000,000		49,953,350
Negotiable CDs	89115BJX9	Toronto-Dominion Bank - New York Br		5.51		50,000,000	50,000,000		50,000,000		49,991,700
Negotiable CDs	06417MN84	Bank of Nova Scotia - Houston Branch	11/21/2023	5.50		50,000,000	50,000,000		50,000,000		49,989,500
Negotiable CDs	78015JPE1	Royal Bank of Canada New York Bran	12/18/2023	5.37		50,000,000	50,000,000		50,000,000		49,948,950
Negotiable CDs	78015JRE9	Royal Bank of Canada New York Bran		5.43		100,000,000	100,000,000		100,000,000		99,938,600
Negotiable CDs	89115BPB0	Toronto-Dominion Bank - New York Br	1/3/2024	5.43		50,000,000	50,000,000		50,000,000		49,968,150
Negotiable CDs	89115BPF1	Toronto-Dominion Bank - New York Br	1/5/2024	5.43		50,000,000	50,000,000		50,000,000		49,931,350
Negotiable CDs	06367D3V5	Bank of Montreal - Chicago Branch	1/12/2024	5.24		70,000,000	70,000,000		70,000,000		69,864,970
Negotiable CDs	89115BQB9	Toronto-Dominion Bank - New York Br		5.24		50,000,000	50,000,000		50,000,000		49,867,300
Negotiable CDs	89115BY79	Toronto-Dominion Bank - New York Br	1/29/2024	5.75		50,000,000	50,000,000		50,000,000		50,097,400
Negotiable CDs	89115BST8	Toronto-Dominion Bank - New York Br		5.21		100,000,000	100,000,000		100,000,000		99,779,000
Negotiable CDs	06417MT47	Bank of Nova Scotia - Houston Branch	2/9/2024	5.43		50,000,000	50,000,000		50,000,000		49,970,300
Negotiable CDs	89115BWK2	Toronto-Dominion Bank - New York Br	2/22/2024	5.58		50,000,000	50,000,000		50,000,000		50,032,800
Negotiable CDs	89115BXF2	Toronto-Dominion Bank - New York Br	3/6/2024	5.60		50,000,000	50,000,000		50,000,000		49,997,750
Subtotals				4.85	\$	2,070,000,000	\$ 2,070,000,000	\$	2,070,000,000	\$	2,066,751,220

			Maturity			Or	iginal Cost and	Amortized	
Type of Investment	CUSIP	Issuer Name	Date	Coupon	Par Value	Ρι	Irchase Interest	Book Value	Market Value
Commercial Paper	62479MTG8	MUFG Bank - New York Branch	6/16/2023	0.00	\$ 50,000,000		48,751,972	\$ 49,679,278	\$ 49,651,700
Commercial Paper	89233HTW4	Toyota Motor Credit Corporation	6/30/2023	0.00	150,000,000		144,920,833	148,766,667	148,693,950
Commercial Paper	62479MTW3	MUFG Bank - New York Branch	6/30/2023	0.00	100,000,000		97,331,306	99,161,667	99,102,500
Commercial Paper	62479MU35	MUFG Bank - New York Branch	7/3/2023	0.00	50,000,000		48,515,417	49,554,625	49,529,700
Commercial Paper	62479MV26	MUFG Bank - New York Branch	8/2/2023	0.00	50,000,000		48,785,111	49,358,042	49,313,000
Commercial Paper	62479MV75	MUFG Bank - New York Branch	8/7/2023	0.00	50,000,000		48,750,597	49,323,528	49,276,700
Commercial Paper	89233HVB7	Toyota Motor Credit Corporation	8/11/2023	0.00	50,000,000		48,756,944	49,291,667	49,258,150
Commercial Paper	62479MVE0	MÚFG Bank - New York Branch	8/14/2023	0.00	50,000,000		48,660,667	49,282,500	49,225,800
Commercial Paper	62479MVU4	MUFG Bank - New York Branch	8/28/2023	0.00	50,000,000		48,457,583	49,176,917	49,123,700
Commercial Paper	89233HVW1	Toyota Motor Credit Corporation	8/30/2023	0.00	50,000,000		48,601,375	49,158,042	49,115,250
Subtotals		· · ·		0.00	\$ 650,000,000	\$	631,531,806	\$ 642,752,931	\$ 642,290,450
Money Market Funds	61747C319	MORG STAN I LQ:GV IMP	5/1/2023	4.97	\$ 739,894,232	\$	739,894,232	\$ 739,894,232	\$ 739,894,232
Money Market Funds	85749T517	SS INST INV:US GV MM OPP	5/1/2023	4.91	525,509,499		525,509,499	525,509,499	525,509,499
Money Market Funds	31607A703	FIDELITY IMM:GOVT INSTL	5/1/2023	4.95	713,020,192		713,020,192	713,020,192	713,020,192
Money Market Funds	09248U718	BLKRK LQ:T-FUND INSTL	5/1/2023	4.93	25,902,211		25,902,211	25,902,211	25,902,211
Money Market Funds	262006208	DREYFUS GVT CSH MGT INST	5/1/2023	4.92	721,659,701		721,659,701	721,659,701	721,659,701
Money Market Funds	608919718	FEDERATED HRMS GV O PRMR	5/1/2023	4.87	391,402,403		391,402,403	391,402,403	391,402,403
Subtotals				4.93	\$ 3,117,388,237	\$	3,117,388,237	\$ 3,117,388,237	\$ 3,117,388,237
Supranationals	4581X0CC0	INTER-AMERICAN DEVELOPMENT E	10/4/2023	3.00	\$ 25,756,000	\$	26,837,752	\$ 26,012,464	\$ 25,533,365
Supranationals	45906M3B5	INTERNATIONAL BANK FOR RECON	6/14/2024	1.98	100,000,000		100,000,000	100,000,000	97,220,000
Supranationals	4581X0EE4	INTER-AMERICAN DEVELOPMENT E	7/1/2024	3.25	80,000,000		79,992,000	79,995,327	78,749,760
Supranationals	459056HV2	INTERNATIONAL BANK FOR RECON	8/28/2024	1.50	50,000,000		50,984,250	50,463,458	48,085,400
Supranationals	45950VQG4	INTERNATIONAL FINANCE CORP	9/23/2024	0.44	10,000,000		9,918,700	9,961,064	9,422,130
Supranationals	4581X0DZ8	INTER-AMERICAN DEVELOPMENT E	9/23/2024	0.50	50,000,000		49,595,500	49,803,890	47,310,750
Supranationals	4581X0CM8	INTER-AMERICAN DEVELOPMENT E	1/15/2025	2.13	100,000,000		105,676,000	102,608,456	96,460,800
Supranationals	459058JB0	INTERNATIONAL BANK FOR RECON	4/22/2025	0.63	40,000,000		40,086,000	40,045,356	37,319,360
Supranationals	4581X0DN5	INTER-AMERICAN DEVELOPMENT E	7/15/2025	0.63	28,900,000		28,519,098	28,672,924	26,850,412
Supranationals	45950VRU2	INTERNATIONAL FINANCE CORP	1/26/2026	4.02	100,000,000		100,000,000	100,000,000	99,858,400
Supranationals	45818WDG8	INTER-AMERICAN DEVELOPMENT E	2/27/2026	0.82	19,500,000		19,556,907	 19,535,692	17,792,327
Subtotals				2.20	\$ 604,156,000	\$	611,166,207	\$ 607,098,631	\$ 584,602,704

Grand Totals

2.40 \$ 17,318,986,237 \$ 17,293,177,416 \$ 17,294,869,977 \$ 16,866,445,558

For month ended April 30, 2023

For month ended Ap	Jin 30, 2023						Maturity		Amort	Poplizod	Earned Income
Tune of Investment	CUSIP	Issuer Name	Der Velue	Courses	YTM ¹	Settle Date		Earned Interest	<u>Amort.</u>	<u>Realized</u> Gain/(Loss)	/Net Earnings
<u>Type of Investment</u> U.S. Treasuries	912828ZU7	United States Department of The Treasury	Par Value 50000000	0.25	0.252	6/24/21	6/15/23	10,302	Expense 81	<u>Gain/(Loss)</u> 0	<u>10,383</u>
U.S. Treasuries	912828ZU7	United States Department of The Treasury	50000000	0.25	0.232	4/8/21	6/15/23	10,302	-2,717	0.00	7.585
U.S. Treasuries	912828ZU7	United States Department of The Treasury	50000000	0.25	0.1912	3/12/21	6/15/23	10,302	-2,415	0.00	7,887
U.S. Treasuries	912828S35	United States Department of The Treasury	50000000	1.375	0.2459	6/24/21	6/30/23	56,975	-46,413	0	10,562
U.S. Treasuries	912828S35	United States Department of The Treasury	50000000	1.375	1.6051	1/9/20	6/30/23	56,975	9,334	0.00	66,309
U.S. Treasuries	91282CCK5	United States Department of The Treasury	50000000	0.125	0.2597	6/30/21	6/30/23	5,180	5,538	0.00	10,718
U.S. Treasuries	912828S92	United States Department of The Treasury	50000000	1.25	0.2046	4/1/21	7/31/23	51,796	-42,964	0.00	8,831
U.S. Treasuries	912828S92	United States Department of The Treasury	50000000	1.25	0.2029	4/1/21	7/31/23	51,796	-43,033	0	8,763
U.S. Treasuries	91282CAK7	United States Department of The Treasury	50000000	0.125	0.2334	8/10/21	9/15/23	5,095	4,437	0	9,532
U.S. Treasuries	912828WE6	United States Department of The Treasury	50000000	2.75	1.7265	12/17/19	11/15/23	113,950	-41,167	0	72,783
U.S. Treasuries	91282CBA8	United States Department of The Treasury	5000000	0.125	0.2951	3/19/21	12/15/23	5,151	6,966	0	12,117
U.S. Treasuries	91282CBA8	United States Department of The Treasury	5000000	0.125	0.7231	12/9/21	12/15/23	5,151	24,361	0	29,512
U.S. Treasuries	91282CBA8	United States Department of The Treasury	5000000	0.125	0.6864	12/15/21	12/15/23	5,151	22,876	0.00	28,027
U.S. Treasuries	9128285Z9	United States Department of The Treasury	5000000	2.5	0.3304	10/4/21	1/31/24	103,591	-88,753	0	14,838
U.S. Treasuries	91282CDV0	United States Department of The Treasury	5000000	0.875	2.4625	4/11/22	1/31/24	36,257	63,388	0.00	99,645
U.S. Treasuries	91282CDV0	United States Department of The Treasury	5000000	0.875	1.5159	2/23/22	1/31/24	36,257	25,857	0.00	62,114
U.S. Treasuries	912828B66	United States Department of The Treasury	5000000	2.75	2.4706	4/11/22	2/15/24	113,950	-11,111	0	102,839
U.S. Treasuries	91282CBR1	United States Department of The Treasury	5000000	0.25	1.5538	3/8/22	3/15/24	10,190	52,480	0.00	62,671
U.S. Treasuries	91282CCC3	United States Department of The Treasury	5000000	0.25	0.4471	7/2/21	5/15/24	10,359	8,051	0.00	18,410
U.S. Treasuries	912828XT2	United States Department of The Treasury	5000000	2	0.4302	7/6/21	5/31/24	82,418	-64,066	0.00	18,351
U.S. Treasuries	91282CCL3	United States Department of The Treasury	5000000	0.375	0.3763	8/6/21	7/15/24	15,539	55	0	15,593
U.S. Treasuries	91282CCL3	United States Department of The Treasury	5000000	0.375	2.6013	4/12/22	7/15/24	15,539	88,281	0.00	103,820
U.S. Treasuries	91282CCL3	United States Department of The Treasury	5000000	0.375	0.4018	8/9/21	7/15/24	15,539	1,094	0.00	16,633
U.S. Treasuries	912828Y87	United States Department of The Treasury	5000000	1.75	0.4178	3/30/21	7/31/24	72,514	-54,412	0	18,102
U.S. Treasuries	91282CCT6	United States Department of The Treasury	5000000	0.375	0.4437	8/25/21	8/15/24	15,539	2,806	0	18,344
U.S. Treasuries	912828YM6	United States Department of The Treasury	5000000	1.5	0.5059	4/15/21	10/31/24	62,121	-40,450	0.00	21,671
U.S. Treasuries	912828G38	United States Department of The Treasury	5000000	2.25	0.5199	3/9/21	11/15/24	93,232	-70,382	0	22,850
U.S. Treasuries	912828G38	United States Department of The Treasury	5000000	2.25	0.4798	3/12/21	11/15/24	93,232	-72,065	0	21,167
U.S. Treasuries	912828YY0	United States Department of The Treasury	5000000	1.75	0.5654	3/15/21	12/31/24	72,514	-48,159	0	24,355
U.S. Treasuries	912828Z52 912828Z52	United States Department of The Treasury	5000000	1.375	0.5773	3/30/21	1/31/25	56,975	-32,408	0	24,567
U.S. Treasuries U.S. Treasuries	912828252 912828ZC7	United States Department of The Treasury United States Department of The Treasury	50000000 50000000	1.375 1.125	0.5723 0.6095	4/15/21 3/31/21	1/31/25 2/28/25	56,975 45,856	-32,613 -20,938	0.00	24,362 24,918
U.S. Treasuries	912828ZC7	United States Department of The Treasury	50000000	1.125	0.6083	3/15/21	2/28/25	45,856	-20,938	0.00	24,918
U.S. Treasuries	912828ZF0	United States Department of The Treasury	50000000	0.5	0.6127	4/15/21	3/31/25	20,492	4,579	0	25,071
U.S. Treasuries	912828ZF0	United States Department of The Treasury	50000000	0.5	0.582	4/19/21	3/31/25	20,492	3,332	0.00	23,824
U.S. Treasuries	912828ZL7	United States Department of The Treasury	50000000	0.375	0.5719	5/18/21	4/30/25	15,530	7,999	0.00	23,530
U.S. Treasuries	912828XB1	United States Department of The Treasury	50000000	2.125	0.5683	9/2/21	5/15/25	88,052	-63,278	0.00	24,775
U.S. Treasuries	912828ZW3	United States Department of The Treasury	50000000	0.25	0.5087	8/5/21	6/30/25	10,359	10,526	0.00	20,885
U.S. Treasuries	912828ZW3	United States Department of The Treasury	50000000	0.25	0.6534	3/8/21	6/30/25	10,359	16,369	0.00	26,728
U.S. Treasuries	912828ZW3	United States Department of The Treasury	50000000	0.25	0.6165	5/18/21	6/30/25	10,359	14,882	0.00	25,241
U.S. Treasuries	912828ZW3	United States Department of The Treasury	50000000	0.25	1.035	12/7/21	6/30/25	10.359	31,616	0	41.975
U.S. Treasuries	912828ZW3	United States Department of The Treasury	5000000	0.25	0.6499	5/13/21	6/30/25	10,359	16,231	0.00	26,590
U.S. Treasuries	912828ZW3	United States Department of The Treasury	5000000	0.25	0.5577	8/6/21	6/30/25	10,359	12,509	0	22,868
U.S. Treasuries	912828ZW3	United States Department of The Treasury	5000000	0.25	0.6014	7/12/21	6/30/25	10,359	14,274	0.00	24,634
U.S. Treasuries	912828ZW3	United States Department of The Treasury	5000000	0.25	0.6015	5/12/21	6/30/25	10,359	14,280	0	24,639
U.S. Treasuries	912828ZW3	United States Department of The Treasury	5000000	0.25	0.6999	3/9/21	6/30/25	10,359	18,241	0.00	28,600
U.S. Treasuries	91282CAB7	United States Department of The Treasury	5000000	0.25	0.5241	8/5/21	7/31/25	10,359	11,147	0.00	21,506
U.S. Treasuries	91282CAB7	United States Department of The Treasury	5000000	0.25	0.5731	8/6/21	7/31/25	10,359	13,128	0	23,487
U.S. Treasuries	91282CFK2	United States Department of The Treasury	5000000	3.5	4.2532	10/7/22	9/15/25	142,663	28,806	0.00	171,469
U.S. Treasuries	91282CAM3	United States Department of The Treasury	5000000	0.25	0.5983	7/26/21	9/30/25	10,246	14,121	0	24,367
U.S. Treasuries	91282CAM3	United States Department of The Treasury	5000000	0.25	0.6619	5/12/21	9/30/25	10,246	16,678	0	26,924
U.S. Treasuries	91282CAT8	United States Department of The Treasury	5000000	0.25	0.6643	3/4/21	10/31/25	10,353	16,766	0	27,119
U.S. Treasuries	91282CAT8	United States Department of The Treasury	5000000	0.25	0.5534	2/25/21	10/31/25	10,353	12,308	0	22,662

							<u>Maturity</u>		<u>Amort.</u>	<u>Realized</u>	Earned Income
Type of Investment	<u>CUSIP</u>	Issuer Name	Par Value	<u>Coupon</u>	<u>YTM¹</u>	Settle Date	Date I	Earned Interest	<u>Expense</u>	<u>Gain/(Loss)</u>	/Net Earnings
U.S. Treasuries	91282CAT8	United States Department of The Treasury	5000000	0.25	0.6509	3/2/21	10/31/25	10,353	16,230	0.00	26,584
U.S. Treasuries	91282CBC4	United States Department of The Treasury	5000000	0.375	0.6805	2/26/21	12/31/25	15,539	12,355	0.00	27,893
U.S. Treasuries	91282CBC4	United States Department of The Treasury	5000000	0.375	0.603	2/25/21	12/31/25	15,539	9,236	0.00	24,775
U.S. Treasuries	91282CBW0	United States Department of The Treasury	5000000	0.75	0.8926	6/28/21	4/30/26	31,060	5,737	0.00	36,797
U.S. Treasuries	91282CBW0	United States Department of The Treasury	5000000	0.75	0.8639	7/2/21	4/30/26	31,060	4,586	0	35,647
U.S. Treasuries	912828R36	United States Department of The Treasury	5000000	1.625	0.8077	8/27/21	5/15/26	67,334	-32,938	0	34,397
U.S. Treasuries	912828R36	United States Department of The Treasury	5000000	1.625	0.6941	7/23/21	5/15/26	67,334	-37,617	0.00	29,717
U.S. Treasuries	91282CCJ8	United States Department of The Treasury	5000000	0.875	0.903	7/2/21	6/30/26	36,257	1,124	0	37,381
U.S. Treasuries	91282CCJ8	United States Department of The Treasury	5000000	0.875	0.7749	8/10/21	6/30/26	36,257	-4,038	0	32,219
U.S. Treasuries	91282CCJ8	United States Department of The Treasury	5000000	0.875	0.8461	7/14/21	6/30/26	36,257	-1,164	0	35,093
U.S. Treasuries	91282CCJ8	United States Department of The Treasury	5000000	0.875	0.7063	8/6/21	6/30/26	36,257	-6,812	0.00	29,444
U.S. Treasuries	91282CCJ8	United States Department of The Treasury	50000000	0.875	1.0519	10/14/21	6/30/26	36,257	7,086	0.00	43,343
U.S. Treasuries	91282CCJ8 91282CCJ8	United States Department of The Treasury	5000000	0.875	0.7326	7/22/21	6/30/26	36,257	-5,749	0	30,508
U.S. Treasuries U.S. Treasuries	91282CCJ8 91282CCJ8	United States Department of The Treasury United States Department of The Treasury	50000000 50000000	0.875 0.875	0.7398 1.3228	7/22/21 1/4/22	6/30/26 6/30/26	36,257 36,257	-5,457 17,814	0.00 0	30,800 54.071
U.S. Treasuries	91282CCJ8	United States Department of The Treasury	50000000	0.875	0.9018	9/24/21	6/30/26	36,257	1,014	0.00	37,334
U.S. Treasuries	91282CCU9	United States Department of The Treasury	50000000	0.875	0.9018	9/28/21	8/31/26	30,571	9,190	0.00	39,761
U.S. Treasuries	91282CCVV9	United States Department of The Treasury	50000000	0.875	1.0103	10/8/21	9/30/26	35,861	5,415	0	41,275
U.S. Treasuries	91282CCZ2	United States Department of The Treasury	50000000	0.875	1.1589	10/19/21	9/30/26	35,861	11,317	0.00	47,177
U.S. Treasuries	91282CCZ2	United States Department of The Treasury	50000000	0.875	1.003	10/8/21	9/30/26	35.861	5.125	0.00	40.985
U.S. Treasuries	91282CDK4	United States Department of The Treasury	50000000	1.25	1.22	12/3/21	11/30/26	51,511	-1,189	0.00	50,322
U.S. Treasuries	91282CDK4	United States Department of The Treasury	50000000	1.25	2.5854	3/29/22	11/30/26	51,511	51,351	0.00	102,862
U.S. Treasuries	91282CDK4	United States Department of The Treasury	50000000	1.25	1.2013	12/7/21	11/30/26	51,511	-1,933	0.00	49,578
U.S. Treasuries	91282CDQ1	United States Department of The Treasury	50000000	1.25	2.5489	3/29/22	12/31/26	51,796	49,929	0.00	101,725
U.S. Treasuries	91282CEF4	United States Department of The Treasury	25000000	2.5	2.7091	4/6/22	3/31/27	51,230	3,992	0.00	55,222
Subtotals			3,875,000,000						(90,270)	\$ - 9	,
Federal Agencies	3133EMVP4	Federal Farm Credit Banks Funding Corpor; \$	-	0.13	0.13	4/13/21	4/13/23	5 2,083 \$	1,085	\$ - 5	3,168
Federal Agencies	3133EMVP4	Federal Farm Credit Banks Funding Corpor	-	0.13	0.13	4/13/21	4/13/23	1,042	542	-	1,584
Federal Agencies	3133EMVP4	Federal Farm Credit Banks Funding Corpor	-	0.13	0.13	4/13/21	4/13/23	833	434	-	1,267
Federal Agencies	3133EMXM9	Federal Farm Credit Banks Funding Corpor	-	0.13	0.13	5/5/21	4/27/23	4,017	1,360	-	5,377
Federal Agencies	3133EMYX4	Federal Farm Credit Banks Funding Corpor	12,500,000	0.13	0.19	5/10/21	5/10/23	1,302	658	-	1,960
Federal Agencies	3133EMYX4	Federal Farm Credit Banks Funding Corpor	25,000,000	0.13	0.19	5/10/21	5/10/23	2,604	1,315	-	3,919
Federal Agencies	3133EMYX4	Federal Farm Credit Banks Funding Corpor	75,000,000	0.13	0.19	5/10/21	5/10/23	7,813	3,945	-	11,758
Federal Agencies	313384FX2	Federal Home Loan Banks	30,000,000	0.00	4.84	3/20/23	5/22/23	-	119,000	-	119,000
Federal Agencies	313384FZ7	Federal Home Loan Banks	15,000,000	0.00	4.75	4/12/23	5/24/23	-	37,050	-	37,050
Federal Agencies	313384GB9	Federal Home Loan Banks	29,000,000	0.00	4.75	4/11/23	5/26/23	-	75,400	-	75,400
Federal Agencies	3130AMRY0	Federal Home Loan Banks	15,000,000	0.13	0.17	6/4/21	6/2/23	1,563	569	-	2,131
Federal Agencies	313384GJ2	Federal Home Loan Banks	75,000,000	0.00	4.79	4/11/23	6/2/23	-	196,667	-	196,667
Federal Agencies	3133EMF31	Federal Farm Credit Banks Funding Corpora	100,000,000	0.13	0.16	6/2/21	6/2/23	10,417	2,548	-	12,965
Federal Agencies	313384GP8	Federal Home Loan Banks	50,000,000	0.00	4.81	4/12/23	6/7/23		124,951	-	124,951
Federal Agencies	3133EMH96	Federal Farm Credit Banks Funding Corpora	50,000,000	0.13	0.26	6/28/21	6/14/23	5,208	5,663	-	10,871
Federal Agencies	313384GY9	Federal Home Loan Banks	55,000,000	0.00	4.78	4/11/23	6/16/23	-	143,611	-	143,611
Federal Agencies	313384HD4	Federal Home Loan Banks	50,000,000	0.00	4.80	4/12/23	6/21/23	-	124,688	-	124,688
Federal Agencies	313384HD4	Federal Home Loan Banks	50,000,000	0.00	4.80	4/11/23	6/21/23	-	131,250	-	131,250
Federal Agencies	3130AUNE0	Federal Home Loan Banks	29,000,000	4.78	4.78	1/26/23	6/26/23	115,517	-	-	115,517
Federal Agencies	3133EM3S9	Federal Farm Credit Banks Funding Corpor	48,067,000	0.20	0.53	12/14/21	6/26/23	8,011	12,924	-	20,935
Federal Agencies	3133EM3S9	Federal Farm Credit Banks Funding Corpora	50,000,000	0.20	0.22	8/26/21	6/26/23	8,333	902	-	9,235
Federal Agencies	313312HL7 313384HT9	Federal Farm Credit Banks Funding Corpora	17,000,000	0.00 0.00	4.86 4.90	4/11/23 4/24/23	6/28/23 7/5/23	-	45,144 46,813	-	45,144
Federal Agencies		Federal Home Loan Banks	50,000,000	0.00				-		-	46,813
Federal Agencies Federal Agencies	313384JC4 3133EMS37	Federal Home Loan Banks Federal Farm Credit Banks Funding Corpora	50,000,000 50,000,000	0.00	4.89 0.20	4/10/23 7/14/21	7/14/23 7/14/23	5,208	140,000 2,968	-	140,000 8,176
Federal Agencies	3133EMS37	Federal Farm Credit Banks Funding Corpora	50,000,000	0.13	0.20	7/14/21	7/14/23	5,208	2,900	-	9.020
Federal Agencies	3133ENEY2	Federal Farm Credit Banks Funding Corpora	50,000,000	0.13	0.22	11/24/21	7/24/23	18,750	3,012	-	9,020 18,923
		reactain ann Great banks r unuing Colpon	30,000,000	0.40	0.40	11/24/21	1124/23	10,750	113	-	10,525

							<u>Maturity</u>		<u>Amort.</u>	<u>Realized</u>	Earned Income
Type of Investment	<u>CUSIP</u>	Issuer Name	Par Value	<u>Coupon</u>	<u>YTM¹</u>	Settle Date		Earned Interest	<u>Expense</u>	<u>Gain/(Loss)</u>	/Net Earnings
Federal Agencies	313384JS9	Federal Home Loan Banks	50,000,000	0.00	4.89	4/10/23	7/28/23	-	140,000	-	140,000
Federal Agencies	313384KF5	Federal Home Loan Banks	75,000,000	0.00	4.92	4/10/23	8/10/23	-	210,875	-	210,875
Federal Agencies	3133EM2E1	Federal Farm Credit Banks Funding Corpora	50,000,000	0.16	0.19	8/10/21	8/10/23	6,667	1,233	-	7,900
Federal Agencies	3137EAEV7	Federal Home Loan Mortgage Corporation	40,776,000	0.25	0.58	12/6/21	8/24/23	8,495	11,178	-	19,673
Federal Agencies	313384LJ6	Federal Home Loan Banks	50,000,000	0.00	4.77	11/7/22	9/6/23	-	192,500	-	192,500
Federal Agencies	3130AJXD6	Federal Home Loan Banks	20,975,000	0.13	0.59	12/14/21	9/8/23	2,185	7,992	-	10,177
Federal Agencies	313383YJ4	Federal Home Loan Banks	25,000,000	3.38	3.11	7/27/22	9/8/23	70,313	(5,276)	-	65,037
Federal Agencies	313383YJ4	Federal Home Loan Banks	25,000,000	3.38	3.12	7/27/22	9/8/23	70,313	(5,147)	-	65,165
Federal Agencies	313383YJ4	Federal Home Loan Banks	40,000,000	3.38	3.14	7/28/22	9/8/23	112,500	(7,518)	-	104,982
Federal Agencies	3135G0U43	Federal National Mortgage Association	29,648,000	2.88	0.66	12/9/21	9/12/23	71,032	(53,519)	-	17,513
Federal Agencies	313384LY3	Federal Home Loan Banks	50,000,000	0.00	4.99	4/21/23	9/20/23	-	67,778	-	67,778
Federal Agencies	313384MD8	Federal Home Loan Banks	25,000,000	0.00	5.02	4/24/23	9/25/23	-	23,844	-	23,844
Federal Agencies	313384MD8	Federal Home Loan Banks	25,000,000	0.00	5.02	4/24/23	9/25/23	-	23,844	-	23,844
Federal Agencies	3133EM6N7	Federal Farm Credit Banks Funding Corpor	50,000,000	0.17	0.22	9/27/21	9/27/23	7,083	2,055	-	9,138
Federal Agencies	313384MH9	Federal Home Loan Banks	25,000,000	0.00	5.02	4/20/23	9/29/23	-	37,431	-	37,431
Federal Agencies	313384MH9	Federal Home Loan Banks	25,000,000	0.00	5.02	4/20/23	9/29/23	-	37,431	-	37,431
Federal Agencies	313384MQ9	Federal Home Loan Banks	30,000,000	0.00	5.02	4/24/23	10/6/23	-	28,583	-	28,583
Federal Agencies	313384MQ9	Federal Home Loan Banks	36,000,000	0.00	5.02	4/24/23	10/6/23	-	34,300	-	34,300
Federal Agencies	313384MV8	Federal Home Loan Banks	40,000,000	0.00	4.92	4/12/23	10/11/23	-	101,333	-	101,333
Federal Agencies	313384MV8	Federal Home Loan Banks	60,000,000	0.00	4.92	4/12/23	10/11/23	-	152,000	-	152,000
Federal Agencies	313384NE5	Federal Home Loan Banks	35,000,000	0.00	5.02	4/21/23	10/20/23	-	47,639	-	47,639
Federal Agencies	313384NE5	Federal Home Loan Banks	54,113,000	0.00	5.02	4/21/23	10/20/23	40 447	73,654	-	73,654
Federal Agencies	3133ENGF1	Federal Farm Credit Banks Funding Corpora	25,000,000	0.50	0.57	12/3/21	12/1/23	10,417	1,494	-	11,910
Federal Agencies	3133ENGF1	Federal Farm Credit Banks Funding Corpora	25,000,000	0.50	0.57	12/3/21	12/1/23	10,417	1,494	-	11,910
Federal Agencies	3133ENGF1	Federal Farm Credit Banks Funding Corpora	75,000,000	0.50	0.57	12/3/21	12/1/23	31,250	4,481	-	35,731
Federal Agencies	3130A3VC5 3130A3VC5	Federal Home Loan Banks	10,000,000	2.25 2.25	0.73 0.73	12/10/21 12/10/21	12/8/23 12/8/23	18,750	(12,404)	-	6,346
Federal Agencies	3133ENHR4	Federal Home Loan Banks	30,000,000 25,000,000	2.25 0.68	0.73	12/10/21	12/0/23	56,250 14,167	(37,212) 493		19,038
Federal Agencies Federal Agencies	3133ENHR4	Federal Farm Credit Banks Funding Corpora	25,000,000	0.68	0.70	12/20/21	12/20/23	14,167	493 510	-	14,660 14,676
Federal Agencies	3133ENHR4	Federal Farm Credit Banks Funding Corpor Federal Farm Credit Banks Funding Corpor	62,000,000	0.68	0.70	12/20/21	12/20/23	35,133	1,213	-	36,346
Federal Agencies	3130AU4V3	Federal Home Loan Banks	11,000,000	4.80	4.81	12/8/22	1/8/24	44,000	83	-	44,083
Federal Agencies	3130AU4V3	Federal Home Loan Banks	25,000,000	4.80	4.85	12/8/22	1/8/24	100,000	947	-	100,947
Federal Agencies	3133ENLF5	Federal Farm Credit Banks Funding Corpor	11,856,000	4.80 0.90	4.85	3/3/22	1/18/24	8,892	5,125	-	14,017
Federal Agencies	3133ENLF5	Federal Farm Credit Banks Funding Corpora	50,000,000	0.90	1.44	2/1/22	1/18/24	37,500	12,528	-	50.028
Federal Agencies	313384ST7	Federal Home Loan Banks	10,650,000	0.00	4.96	4/21/23	2/6/24	57,500	14,200	-	14,200
Federal Agencies	3130AFW94	Federal Home Loan Banks	39,010,000	2.50	0.62	11/12/21	2/13/24	81,271	(59,738)		21,533
Federal Agencies	3133ELNE0	Federal Farm Credit Banks Funding Corpor	20,495,000	1.43	0.85	3/18/20	2/14/24	24,423	(9,572)	-	14,852
Federal Agencies	3130AUYG3	Federal Home Loan Banks	25,000,000	5.10	5.11	2/16/23	2/16/24	106,250	288	-	106,538
Federal Agencies	3133EMRZ7	Federal Farm Credit Banks Funding Corpora	5,000,000	0.25	0.26	2/26/21	2/26/24	1,042	49		1,091
Federal Agencies	3133EMRZ7	Federal Farm Credit Banks Funding Corpora	5,000,000	0.25	0.26	2/26/21	2/26/24	1,042	49	_	1,091
Federal Agencies	3133EMRZ7	Federal Farm Credit Banks Funding Corport	100,000,000	0.25	0.26	2/26/21	2/26/24	20,833	986	_	21,820
Federal Agencies	3130ARHG9	Federal Home Loan Banks	11,000,000	2.13	2.18	3/25/22	2/28/24	19,479	534	-	20,013
Federal Agencies	3130ARHG9	Federal Home Loan Banks	25,000,000	2.13	2.18	3/25/22	2/28/24	44,271	1,213	_	45,484
Federal Agencies	3130ATUQ8	Federal Home Loan Banks	10,000,000	4.75	4.65	11/15/22	3/8/24	39,583	(833)	-	38,750
Federal Agencies	3130ATUQ8	Federal Home Loan Banks	20,000,000	4.75	4.75	11/18/22	3/8/24	79,167	(50)	_	79,116
Federal Agencies	3130ATUQ8	Federal Home Loan Banks	25,000,000	4.75	4.81	12/8/22	3/8/24	98,958	1,184	_	100,143
Federal Agencies	3130ATUQ8	Federal Home Loan Banks	30,000,000	4.75	4.81	12/8/22	3/8/24	118,750	1,421	-	120,171
Federal Agencies	3130ATUQ8	Federal Home Loan Banks	30,000,000	4.75	4.75	11/18/22	3/8/24	118,750	(113)	_	118,637
Federal Agencies		Federal Farm Credit Banks Funding Corpora	50,000,000	0.30	0.34	3/18/21	3/18/24	12,500	1,657	-	14,157
Federal Agencies		Federal Farm Credit Banks Funding Corport	50,000,000	0.30	0.34	3/18/21	3/18/24	12,500	1,656	-	14,156
Federal Agencies		Federal Farm Credit Banks Funding Corpora	16,545,000	0.35	0.34	5/4/21	4/22/24	4,826	(128)	-	4,697
Federal Agencies		Federal Farm Credit Banks Funding Corport	29,424,000	0.35	0.34	5/4/21	4/22/24	8,582	(228)	-	8,354
Federal Agencies		Federal Farm Credit Banks Funding Corpora	39,000,000	0.35	0.34	5/4/21	4/22/24	11,375	(302)	-	11,073
Federal Agencies		Federal Farm Credit Banks Funding Corpora	45,000,000	2.63	2.69	5/16/22	5/16/24	98,438	2,493	-	100,931
			,,	2.00	2.00	0, . 0, L L	0, 10, 21	00,.00	_,		

							Maturity		<u>Amort.</u>	<u>Realized</u>	Earned Income
Type of Investment	CUSIP	Issuer Name	Par Value	<u>Coupon</u>	<u>YTM¹</u>	Settle Date	<u>Date</u>	Earned Interest	<u>Expense</u>	<u>Gain/(Loss)</u>	/Net Earnings
Federal Agencies	3133ENWP1	Federal Farm Credit Banks Funding Corpora	50,000,000	2.63	2.69	5/16/22	5/16/24	109,375	2,770	-	112,145
Federal Agencies	3133ENYH7	Federal Farm Credit Banks Funding Corpora	100,000,000	2.63	2.69	6/10/22	6/10/24	218,750	5,294	-	224,044
Federal Agencies	3130A1XJ2	Federal Home Loan Banks	15,955,000	2.88	2.71	5/18/22	6/14/24	38,226	(2,115)	-	36,110
Federal Agencies	3130A1XJ2	Federal Home Loan Banks	17,980,000	2.88	2.70	5/18/22	6/14/24	43,077	(2,526)	-	40,551
Federal Agencies	3130A1XJ2	Federal Home Loan Banks	25,500,000	2.88	2.77	5/12/22	6/14/24	61,094	(2,063)	-	59,031
Federal Agencies	3130A1XJ2	Federal Home Loan Banks	50,000,000	2.88	2.67	5/16/22	6/14/24	119,792	(8,053)	-	111,739
Federal Agencies	3130ASHK8	Federal Home Loan Banks	28,000,000	3.13	3.31	7/22/22	6/14/24	72,917	4,133	-	77,050
Federal Agencies	3130ASHK8	Federal Home Loan Banks	28,210,000	3.13	3.31	7/22/22	6/14/24	73,464	4,115	-	77,579
Federal Agencies	3133ENYX2	Federal Farm Credit Banks Funding Corpora	25,000,000	3.25	3.31	6/17/22	6/17/24	67,708	1,200	-	68,909
Federal Agencies	3133ENYX2	Federal Farm Credit Banks Funding Corpora	25,000,000	3.25	3.31	6/17/22	6/17/24	67,708	1,211	-	68,919
Federal Agencies	3133ENYX2	Federal Farm Credit Banks Funding Corpor	50,000,000	3.25	3.28	6/17/22	6/17/24	135,417	1,231	-	136,648
Federal Agencies	3133ENZS2	Federal Farm Credit Banks Funding Corpor	25,000,000	3.10	3.13	6/28/22	6/28/24	64,583	554	-	65,137
Federal Agencies	3133ENZS2	Federal Farm Credit Banks Funding Corpor	25,000,000	3.10	3.13	6/28/22	6/28/24	64,583	513	-	65,096
Federal Agencies	3133ENZS2	Federal Farm Credit Banks Funding Corpora	50,000,000	3.10	3.13	6/28/22	6/28/24	129,167	1,108	-	130,275
Federal Agencies	3130ASME6	Federal Home Loan Banks	10,000,000	3.00	3.10	7/8/22	7/8/24	25,000	796	-	25,796
Federal Agencies	3130ASME6	Federal Home Loan Banks	15,000,000	3.00	3.10	7/8/22	7/8/24	37,500	1,194	-	38,694
Federal Agencies	3130ASME6	Federal Home Loan Banks	17,500,000	3.00	3.10	7/8/22	7/8/24	43,750	1,393	-	45,143
Federal Agencies	3133EMV25	Federal Farm Credit Banks Funding Corpor	50,000,000	0.45	0.39	8/6/21 2/21/23	7/23/24	18,750 40,625	(2,551) 236	-	16,199
Federal Agencies	3133EPBF1 3133EPBF1	Federal Farm Credit Banks Funding Corpore	10,000,000	4.88 4.88	4.91 4.90	2/21/23	8/21/24 8/21/24	40,625 81,250	236 439	-	40,861
Federal Agencies	3133EPBF1	Federal Farm Credit Banks Funding Corpore	20,000,000	4.00 4.88	4.90	2/21/23	8/21/24	,	439 548	-	81,689
Federal Agencies	3133EPBF1 3133ENJ84	Federal Farm Credit Banks Funding Corpor Federal Farm Credit Banks Funding Corpor	25,000,000 50,000,000	4.00 3.38	4.90 3.46	8/26/22	8/26/24	101,563 140,625	3,427	-	102,111 144,052
Federal Agencies Federal Agencies	3130ATVD6	Federal Home Loan Banks	50,000,000	3.30 4.88	3.40 4.81	11/10/22	9/13/24	203,125	(2,764)	-	200,361
Federal Agencies	3133EM5X6	Federal Farm Credit Banks Funding Corpora	25,000,000	0.43	0.46	9/23/21	9/23/24	8,958	(2,704) 691	-	9,649
Federal Agencies	3133EM5X6	Federal Farm Credit Banks Funding Corpora	50,000,000	0.43	0.46	9/23/21	9/23/24	17,917	1,382	-	19,299
Federal Agencies	3133EM5X6	Federal Farm Credit Banks Funding Corpor-	50,000,000	0.43	0.40	9/23/21	9/23/24	17,917	1,382	-	19,299
Federal Agencies	3133ENP79	Federal Farm Credit Banks Funding Corpora	50,000,000	4.25	4.25	9/26/22	9/26/24	177,083	164	-	177,247
Federal Agencies	3130ATT31	Federal Home Loan Banks	50,000,000	4.50	4.65	11/1/22	10/3/24	187,500	5,962	-	193,462
Federal Agencies	3135GAFY2	Federal National Mortgage Association	25,000,000	5.32	5.32	4/3/23	10/3/24	103,444	0,002	-	103,444
Federal Agencies	3135GAFY2	Federal National Mortgage Association	25,000,000	5.32	5.32	4/3/23	10/3/24	103,444	-	-	103,444
Federal Agencies	3135GAFY2	Federal National Mortgage Association	50,000,000	5.32	5.32	4/3/23	10/3/24	206,889	-	-	206,889
Federal Agencies	3133EPHD0	Federal Farm Credit Banks Funding Corpora	20,000,000	4.50	4.61	4/28/23	10/28/24	7,500	173	-	7,673
Federal Agencies	3133EPHD0	Federal Farm Credit Banks Funding Corpor	25,000,000	4.50	4.61	4/28/23	10/28/24	9,375	224	-	9,599
Federal Agencies	3133ENEJ5	Federal Farm Credit Banks Funding Corpor	10,000,000	0.88	0.91	11/18/21	11/18/24	7,292	315	-	7.606
Federal Agencies	3133ENEJ5	Federal Farm Credit Banks Funding Corpor	10,000,000	0.88	0.91	11/18/21	11/18/24	7,292	315	-	7,606
Federal Agencies	3133ENEJ5	Federal Farm Credit Banks Funding Corpor	50,000,000	0.88	0.91	11/18/21	11/18/24	36,458	1,574	-	38,032
Federal Agencies	3133ENZ94	Federal Farm Credit Banks Funding Corpor	25,000,000	4.50	4.56	11/18/22	11/18/24	93,750	1,088	-	94,838
Federal Agencies	3133ELCP7	Federal Farm Credit Banks Funding Corpor	25,000,000	1.63	1.66	12/3/19	12/3/24	33,854	657	-	34,511
Federal Agencies	3133ENGQ7	Federal Farm Credit Banks Funding Corpora	50,000,000	0.92	0.95	12/9/21	12/9/24	38,333	1,013	-	39,346
Federal Agencies	3133ENGQ7	Federal Farm Credit Banks Funding Corpora	50,000,000	0.92	0.93	12/9/21	12/9/24	38,333	411	-	38,744
Federal Agencies	3133EN4N7	Federal Farm Credit Banks Funding Corpora	10,000,000	4.25	4.34	12/20/22	12/20/24	35,417	702	-	36,118
Federal Agencies	3133EN4N7	Federal Farm Credit Banks Funding Corpora	25,000,000	4.25	4.35	12/20/22	12/20/24	88,542	1,867	-	90,409
Federal Agencies	3133EN4N7	Federal Farm Credit Banks Funding Corpora	25,000,000	4.25	4.35	12/20/22	12/20/24	88,542	1,867	-	90,409
Federal Agencies	3135GAG39	Federal National Mortgage Association	25,000,000	5.38	5.38	3/30/23	12/30/24	111,979	-	-	111,979
Federal Agencies	3135GAG39	Federal National Mortgage Association	25,000,000	5.38	5.38	3/30/23	12/30/24	111,979	-	-	111,979
Federal Agencies	3135GAG39	Federal National Mortgage Association	25,000,000	5.38	5.38	3/30/23	12/30/24	111,979	-	-	111,979
Federal Agencies	3135GAG39	Federal National Mortgage Association	25,000,000	5.38	5.38	3/30/23	12/30/24	111,979	-	-	111,979
Federal Agencies	3133ENKS8	Federal Farm Credit Banks Funding Corpora	20,000,000	1.13	1.20	1/11/22	1/6/25	18,750	1,237	-	19,987
Federal Agencies	3133ENKS8	Federal Farm Credit Banks Funding Corpora	25,000,000	1.13	1.20	1/11/22	1/6/25	23,438	1,547	-	24,984
Federal Agencies	3133ENKS8	Federal Farm Credit Banks Funding Corpor	25,000,000	1.13	1.20	1/11/22	1/6/25	23,438	1,547	-	24,984
Federal Agencies	3135G0X24	Federal National Mortgage Association	39,060,000	1.63	0.53	4/21/21	1/7/25	52,894	(34,765)	-	18,128
Federal Agencies	3133ENZ37	Federal Farm Credit Banks Funding Corpor	10,000,000	4.88	4.88	11/10/22	1/10/25	40,625	23	-	40,648
Federal Agencies	3133ENZ37	Federal Farm Credit Banks Funding Corpor	20,000,000	4.88	4.88	11/10/22	1/10/25	81,250	45	-	81,295
Federal Agencies	3133ENZ37	Federal Farm Credit Banks Funding Corpora	20,000,000	4.88	4.88	11/10/22	1/10/25	81,250	16	-	81,266

							<u>Maturity</u>		<u>Amort.</u>	<u>Realized</u>	Earned Income
Type of Investment	CUSIP	Issuer Name	Par Value	<u>Coupon</u>	<u>YTM¹</u>	Settle Date	<u>Date</u>	Earned Interest	<u>Expense</u>	<u>Gain/(Loss)</u>	/Net Earnings
Federal Agencies	3133EPAG0	Federal Farm Credit Banks Funding Corpora	10,000,000	4.25	4.53	2/10/23	2/10/25	35,417	2,167	-	37,584
Federal Agencies	3133EPAG0	Federal Farm Credit Banks Funding Corpora	29,875,000	4.25	4.53	2/10/23	2/10/25	105,807	6,523	-	112,330
Federal Agencies	3137EAEP0	Federal Home Loan Mortgage Corporation	5,000,000	1.50	1.52	2/14/20	2/12/25	6,250	63	-	6,313
Federal Agencies	3137EAEP0	Federal Home Loan Mortgage Corporation	5,000,000	1.50	1.52	2/14/20	2/12/25	6,250	63	-	6,313
Federal Agencies	3137EAEP0	Federal Home Loan Mortgage Corporation	5,000,000	1.50	1.52	2/14/20	2/12/25	6,250	63	-	6,313
Federal Agencies	3137EAEP0	Federal Home Loan Mortgage Corporation	15,000,000	1.50	1.52	2/14/20	2/12/25	18,750	190	-	18,940
Federal Agencies	3137EAEP0	Federal Home Loan Mortgage Corporation	50,000,000	1.50	1.52	2/14/20	2/12/25	62,500	633	-	63,133
Federal Agencies	3137EAEP0	Federal Home Loan Mortgage Corporation	53,532,000	1.50	0.55	4/21/21	2/12/25	66,915	(41,308)	-	25,607
Federal Agencies	3130AUVZ4	Federal Home Loan Banks	50,000,000	4.50	4.58	2/13/23	2/13/25	187,500	3,222	-	190,722
Federal Agencies	3130AV7L0	Federal Home Loan Banks	25,000,000	5.00	5.07	3/3/23	2/28/25	104,167	1,360	-	105,527
Federal Agencies	3130AV7L0	Federal Home Loan Banks	35,000,000	5.00	5.07	3/3/23	2/28/25	145,833	1,904	-	147,737
Federal Agencies	3133ELQY3	Federal Farm Credit Banks Funding Corpora	16,000,000	1.21	1.22	3/23/20	3/3/25	16,133	154	-	16,287
Federal Agencies	3133ELQY3	Federal Farm Credit Banks Funding Corpora	24,000,000	1.21	1.24	3/23/20	3/3/25	24,200	594	-	24,794
Federal Agencies	3133EMWT5	- 5-1	50,000,000	0.60	0.61	4/21/21	4/21/25	25,000	544	-	25,544
Federal Agencies	3135G03U5	Federal National Mortgage Association	37,938,000	0.63	1.08	12/8/21	4/22/25	19,759	13,896	-	33,656
Federal Agencies	3135G03U5	Federal National Mortgage Association	50,000,000	0.63	1.08	12/8/21	4/22/25	26,042	18,425	-	44,467
Federal Agencies	3135G03U5	Federal National Mortgage Association	50,000,000	0.63	0.57	7/12/21	4/22/25	26,042	(2,348)	-	23,694
Federal Agencies	3133ENXE5	Federal Farm Credit Banks Funding Corpor	6,000,000	2.85	2.90	5/23/22	5/23/25	14,250	230	-	14,480
Federal Agencies	3133ENXE5	Federal Farm Credit Banks Funding Corpor	20,000,000	2.85	2.90	5/23/22	5/23/25	47,500	766	-	48,266
Federal Agencies	3130ASG86	Federal Home Loan Banks	11,940,000	3.38	3.19	8/4/22	6/13/25	33,581	(1,729)	-	31,852
Federal Agencies	3130ASG86	Federal Home Loan Banks	12,700,000	3.38	3.07	8/3/22	6/13/25	35,719	(3,044)	-	32,674
Federal Agencies	3133EN4B3	Federal Farm Credit Banks Funding Corpor	15,000,000	4.25	4.28	12/13/22	6/13/25	53,125	382	-	53,507
Federal Agencies	3133EN4B3	Federal Farm Credit Banks Funding Corpor	15,000,000	4.25	4.28	12/13/22	6/13/25	53,125	335	-	53,460
Federal Agencies	3133EN4B3	Federal Farm Credit Banks Funding Corpor	15,000,000	4.25	4.28	12/13/22	6/13/25	53,125	360	-	53,485
Federal Agencies	3133ENYQ7	Federal Farm Credit Banks Funding Corpora	50,000,000	2.95	2.97	6/13/22	6/13/25	122,917	671	-	123,587
Federal Agencies	3135G04Z3	Federal National Mortgage Association	4,655,000	0.50	1.11	12/8/21	6/17/25	1,940	2,293	-	4,232
Federal Agencies	3135G04Z3	Federal National Mortgage Association	10,000,000	0.50	1.11	12/8/21	6/17/25	4,167	4,904	-	9,071
Federal Agencies	3130AN4A5	Federal Home Loan Banks	17,680,000	0.70	0.62	7/12/21	6/30/25	10,313	(1,131)	-	9,182
Federal Agencies	3135G05X7	Federal National Mortgage Association	25,000,000	0.38	0.66	3/4/21	8/25/25	7,813	5,794	-	13,606
Federal Agencies	3135G05X7	Federal National Mortgage Association	72,500,000	0.38	0.57	2/25/21	8/25/25	22,656	11,657	-	34,313
Federal Agencies	3130A8ZQ9	Federal Home Loan Banks	10,295,000	1.75	1.03	11/2/21	9/12/25	15,014	(5,965)	-	9,049
Federal Agencies	3137EAEX3	Federal Home Loan Mortgage Corporation	22,600,000	0.38 4.85	0.67	3/4/21	9/23/25	7,063 202.083	5,492	-	12,555
Federal Agencies	3133EPDL6	Federal Farm Credit Banks Funding Corpore	50,000,000		4.85	3/15/23	10/1/25	- ,	4 004		202,083
Federal Agencies	3133ENEG1	Federal Farm Credit Banks Funding Corpore	39,675,000	1.05	1.08	11/17/21	11/17/25	34,716	1,084	-	35,799
Federal Agencies	3133ENEG1	Federal Farm Credit Banks Funding Corpore	55,000,000	1.05	1.09	11/17/21	11/17/25	48,125	1,581	-	49,706
Federal Agencies	3133ENHM5 3133ENHM5	Federal Farm Credit Banks Funding Corpore	45,000,000	1.17 1.17	1.20 1.20	12/16/21 12/16/21	12/16/25 12/16/25	43,875 48,750	943 1,047	-	44,818 49,797
Federal Agencies	3133EN5E6	Federal Farm Credit Banks Funding Corpora	50,000,000	4.00	4.11	12/10/21	12/10/25	40,750 50,000	1,047	-	,
Federal Agencies	3133EN5E6	Federal Farm Credit Banks Funding Corpore	15,000,000		4.11	12/29/22	12/29/25	66,667	1,240	-	51,240
Federal Agencies Federal Agencies	3133EN5E6	Federal Farm Credit Banks Funding Corpor Federal Farm Credit Banks Funding Corpor	20,000,000 25,000,000	4.00 4.00	4.11	12/29/22	12/29/25	83,333	2,087	-	68,320 85,420
Federal Agencies	3133EN6A3	Federal Farm Credit Banks Funding Corpora	20,000,000	4.00	4.11	1/13/23	1/13/26	66,667	482	-	67,148
Federal Agencies	3133EN6A3	Federal Farm Credit Banks Funding Corpora	30,000,000	4.00	4.03	1/13/23	1/13/26	100,000	624	-	100,624
Federal Agencies	3130AUTC8	Federal Home Loan Banks	21,100,000	4.00	4.03	2/9/23	2/6/26	70,509	3,145	-	73,654
Federal Agencies	3133EPBJ3	Federal Farm Credit Banks Funding Corpor	25,000,000	4.01	4.21	2/9/23	2/0/20	91,146	3,145 1,273	-	92,419
Federal Agencies	3133EPBJ3	Federal Farm Credit Banks Funding Corpora	28,000,000	4.38	4.44	2/23/23	2/23/26	102,083	1,273	-	103,340
Federal Agencies	3133EPBJ3	Federal Farm Credit Banks Funding Corpora	50.000.000	4.38	4.43	2/23/23	2/23/26	182,292	2,245	-	184.536
Federal Agencies	3133ENJ35	Federal Farm Credit Banks Funding Corpora	35,000,000	3.32	3.36	8/25/22	2/25/26	96,833	2,245	-	97,826
Federal Agencies	3133EMZ21	Federal Farm Credit Banks Funding Corpora	15,500,000	0.69	0.75	8/9/21	4/6/26	8,913	738	-	9,651
Federal Agencies	3133ENUD0	Federal Farm Credit Banks Funding Corpora	20,000,000	2.64	2.69	4/8/22	4/8/26	44,000	738	-	44,797
Federal Agencies	3133ENUD0	Federal Farm Credit Banks Funding Corpora	30,000,000	2.64	2.69	4/8/22	4/8/20	66,000	1,195	-	67,195
Federal Agencies	3130ANNM8	Federal Home Loan Banks	25,000,000	1.05	1.05	8/19/21	7/13/26	21,875	1,190	-	21,875
Federal Agencies	3130ANNM8	Federal Home Loan Banks	25,000,000	1.05	1.05	8/19/21	7/13/26	21,875	-	-	21,875
Federal Agencies	3130ANNM8	Federal Home Loan Banks	25,000,000	1.05	1.05	8/19/21	7/13/26	21,875	-	-	21,875
Federal Agencies		Federal Home Loan Banks	25,000,000	1.05	1.05	8/19/21	7/13/26	21,875	-	-	21,875
i cuciai Ayencies			20,000,000	1.00	1.00	0/13/21	1113/20	21,075	-	-	21,075

							Maturity		Amort.	Realized	Earned Income
Type of Investment	CUSIP	Issuer Name	Par Value	Coupon	YTM ¹	Settle Date	Date Ea	arned Interest	Expense	Gain/(Loss)	/Net Earnings
Federal Agencies	3130ANMP2	Federal Home Loan Banks	25,000,000	1.07	1.07	8/20/21	7/27/26	22,292	-	-	22,292
Federal Agencies	3130ANMP2	Federal Home Loan Banks	25,000,000	1.07	1.07	8/20/21	7/27/26	22,292	-	-	22,292
Federal Agencies	3130ANMP2	Federal Home Loan Banks	25,000,000	1.07	1.07	8/20/21	7/27/26	22,292	-	-	22,292
Federal Agencies	3130ANMP2	Federal Home Loan Banks	25,000,000	1.07	1.07	8/20/21	7/27/26	22,292	-	-	22,292
Federal Agencies	3130ANTG5	Federal Home Loan Banks	25,000,000	1.05	1.05	9/13/21	8/10/26	21,875	-	-	21,875
Federal Agencies	3130ANTG5	Federal Home Loan Banks	25,000,000	1.05	1.05	9/13/21	8/10/26	21,875	-	-	21,875
Federal Agencies	3130ANTG5	Federal Home Loan Banks	25,000,000	1.05	1.05	9/13/21	8/10/26	21,875	-	-	21,875
Federal Agencies	3130ANTG5	Federal Home Loan Banks	25,000,000	1.05	1.05	9/13/21	8/10/26	21,875	-	-	21,875
Federal Agencies	3130AP6T7	Federal Home Loan Banks	25,000,000	1.08	1.07	10/1/21	9/3/26	22,396	-	-	22,396
Federal Agencies	3130AP6T7	Federal Home Loan Banks	25,000,000	1.08	1.07	10/1/21	9/3/26	22,396	-	-	22,396
Federal Agencies	3130AP6T7	Federal Home Loan Banks	25,000,000	1.08	1.07	10/1/21	9/3/26	22,396	-	-	22,396
Federal Agencies	3130AP6T7	Federal Home Loan Banks	25,000,000	1.08	1.07	10/1/21	9/3/26	22,396	-	-	22,396
Federal Agencies	3130APPR0	Federal Home Loan Banks	25,000,000	1.43	1.43	11/18/21	10/19/26	29,792	-	-	29,792
Federal Agencies	3130APPR0	Federal Home Loan Banks	25,000,000	1.43	1.43	11/18/21	10/19/26	29,792	-	-	29,792
Federal Agencies	3130APPR0	Federal Home Loan Banks	25,000,000	1.43	1.43	11/18/21	10/19/26	29,792	-	-	29,792
Federal Agencies	3130APPR0	Federal Home Loan Banks	25,000,000	1.43	1.43	11/18/21	10/19/26	29,792	-	-	29,792
Federal Agencies	3130AQ7L1	Federal Home Loan Banks	25,000,000	1.61	1.61	12/16/21	11/16/26	33,438	-	-	33,438
Federal Agencies	3130AQ7L1	Federal Home Loan Banks	25,000,000	1.61	1.61	12/16/21	11/16/26	33,438	-	-	33,438
Federal Agencies	3130AQ7L1	Federal Home Loan Banks	25,000,000	1.61	1.61	12/16/21	11/16/26	33,438	-	-	33,438
Federal Agencies	3130AQ7L1	Federal Home Loan Banks	25,000,000	1.61	1.61	12/16/21	11/16/26	33,438	-	-	33,438
Federal Agencies	3130AQJ95	Federal Home Loan Banks	25,000,000	1.65	1.65	1/14/22	12/14/26	34,271	-	-	34,271
Federal Agencies	3130AQJ95	Federal Home Loan Banks	25,000,000	1.65	1.65	1/14/22	12/14/26	34,271	-	-	34,271
Federal Agencies	3130AQJ95	Federal Home Loan Banks	25,000,000	1.65	1.65	1/14/22	12/14/26	34,271	-	-	34,271
Federal Agencies	3130AQJ95	Federal Home Loan Banks	25,000,000	1.65	1.65	1/14/22	12/14/26	34,271	-	-	34,271
Federal Agencies	3130ARB59	Federal Home Loan Banks	25,000,000	2.35	2.35	3/22/22	3/8/27	48,958	-	-	48,958
Federal Agencies	3130ARB59	Federal Home Loan Banks	25,000,000	2.35	2.35	3/22/22	3/8/27	48,958	-	-	48,958
Federal Agencies	3130ARB59	Federal Home Loan Banks	25,000,000	2.35	2.35	3/22/22	3/8/27	48,958	-	-	48,958
Federal Agencies	3130ARB59	Federal Home Loan Banks	25,000,000	2.35	2.35	3/22/22	3/8/27	48,958	-	-	48,958
Federal Agencies	3133ENRD4	Federal Farm Credit Banks Funding Corpor	48,573,000	1.68	2.18	3/16/22	3/10/27	68,002	18,807	-	86,810
Federal Agencies	3133ENTS9	Federal Farm Credit Banks Funding Corpora	22,500,000	2.60	2.70	4/6/22	4/5/27	48,750	1,770	-	50,520
Federal Agencies	3133ENTS9	Federal Farm Credit Banks Funding Corpora	24,500,000	2.60	2.71	4/6/22	4/5/27	53,083	2,022	-	55,105
Federal Agencies	3133ENTS9	Federal Farm Credit Banks Funding Corpora	25,000,000	2.60	2.77	4/6/22	4/5/27	54,167	3,222	-	57,389
Federal Agencies	3133EN2L3	Federal Farm Credit Banks Funding Corpora	4,650,000	4.13	4.14	11/17/22	5/17/27	15,984	59	-	16,043
Federal Agencies	3133EN2L3	Federal Farm Credit Banks Funding Corpora	5,000,000	4.13	4.14	11/17/22	5/17/27	17,188	63	-	17,251
Federal Agencies	3133EN2L3	Federal Farm Credit Banks Funding Corpora	21,000,000	4.13	4.14	11/17/22	5/17/27	72,188	237	-	72,425
Federal Agencies	3133EN2L3	Federal Farm Credit Banks Funding Corpora	25,000,000	4.13 3.50	4.14 3.19	11/17/22	5/17/27 6/11/27	85,938	315	-	86,253
Federal Agencies	3130ASGU7 3130ASGU7	Federal Home Loan Banks Federal Home Loan Banks	10,000,000	3.50	3.19	7/19/22 7/19/22	6/11/27	29,167 36.094	(2,374) (2,984)	-	26,793 33.110
Federal Agencies	3130ASGU7 3130ASGU7	Federal Home Loan Banks	12,375,000	3.50	3.18	7/19/22	6/11/27	36,094 63,365		-	58.470
Federal Agencies	3133ENZK9		21,725,000	3.50	3.20 3.06	7/7/22	6/28/27	75,236	(4,895) (3,865)	-	, -
Federal Agencies	3133EPBM6	Federal Farm Credit Banks Funding Corpora	27,865,000	3.24 4.13	3.00 4.19		8/23/27	34,375	(3,005) 475	-	71,371
Federal Agencies	3130AUXL3	Federal Farm Credit Banks Funding Corpor Federal Home Loan Banks	10,000,000	4.13 6.00	4.19 6.00	2/23/23 3/9/23	2/24/28	191,667	475	-	34,850 191,667
Federal Agencies Subtotals	STOUAUALS		6,972,442,000	0.00	0.00	3/9/23	2/24/20		<u>-</u> 2,341,120	<u>-</u>	,
Subiolais		\$ V	5,572,442,000				Ą	10,420,023 4	5 2,341,120	4 - 1	5 12,701,942
Public Time Deposits	PPFTL68P0	Bank of San Francisco \$	10,000,000	4.69	4.69	12/5/22	6/5/23 \$	39,083 \$	- 6	\$ - \$	39,083
Public Time Deposits	PPG03UL74	Bridge Bank	10,000,000	4.72	4.72	12/19/22	6/19/23	38,795	-	-	38,795
Public Time Deposits	PPFTLUBP3	Bank of San Francisco	10,000,000	4.85	4.85	1/11/23	7/10/23	40,417	-	-	40,417
Subtotals		\$	30,000,000				\$	118,295 \$; -	\$-\$	5 118,295
	65600/250	Norinchukin Bank - New York Branch \$	50,000,000	E 20	E 20	11/0/22	E/0/00 A	016 667 (3 -	\$ - \$	216 667
Negotiable CDs	65602Y3E8	•	50,000,000	5.20 3.71	5.20 3.71	11/9/22 6/21/22	5/8/23 \$ 6/15/23	216,667 \$		ъ - з -	-)
Negotiable CDs	78012U6W0	Royal Bank of Canada New York Branch	50,000,000	3.71	3.71	6/28/22	6/15/23	154,583 153,333	-	-	154,583 153,333
Negotiable CDs	78012U7H2 89115B3A6	Royal Bank of Canada New York Branch Toronto-Dominion Bank - New York Branch	50,000,000	3.68	3.68	7/5/22	6/15/23	300,000	-	-	300,000
Negotiable CDs Negotiable CDs	06367CX51		100,000,000 50,000,000	3.60	3.60	7/21/22	6/30/23	300,000 163,333	-	-	163,333
Negotiable CDS	003070731	Bank of Montreal - Chicago Branch	50,000,000	3.92	3.92	1121122	0/30/23	103,333	-	-	100,000

Type of Investment Coll PL Essuer Name Park Value Course VTMI Bartic Date Description Description <thdescription< th=""> <thdescription< th=""></thdescription<></thdescription<>								<u>Maturity</u>		<u>Amort.</u>	<u>Realized</u>	Earned Income
Negotabie CDs 06387CWT Bank of Montreal - Chicago Branch 50,000,000 3.75 3.76 71/222 71/222 71/223 156,250 - - 166,260 Negotabie CDs 06387CMT Bank of Montreal - Chicago Branch 50,000,000 3.31 3.173 81/2/522 71/2/32 126,427 - 126,437 Negotabie CDs 05817LMRS Bank of Montreal - Chicago Branch 50,000,000 4.32 4.22 71/223 126,471 - 126,471 Negotabie CDs 75015LALR Royal Bank of Canada New York Branch 50,000,000 4.52 4.22 178,23 121,6417 - 127,0417 Negotabie CDs 06387CXR3 Bank of Montreal - Chicago Branch 50,000,000 4.23 4.23 91/22 82/823 176,750 - - 176,750 Negotabie CDs 06387CXR3 Bank of Montreal - Chicago Branch 50,000,000 4.80 4.81 4.81 4.82 29/223 20,000 - - 20,000 Negotabie CDs 06387CWR3 Bank o										<u>Expense</u>	<u>Gain/(Loss)</u>	
Neglotable CDs 06387CXA0 Bank of Montreal - Chicago Branch 60,000,000 3.44 3.44 72722 770/23 160,000 - - 160,000 Negotable CDs 06387CXA0 Bank of Montreal - Chicago Branch 50,000,000 3.73 3.73 771222 770/23 155,417 - - 155,417 Negotable CDs 76715,318V Royal Bank of Camata New York Branch 50,000,000 4.73 3.73 771722 770/23 155,417 - - 155,417 Negotable CDs 767015,318V Royal Bank of Camata New York Branch 50,000,000 4.56 6.6 82/223 176,250 - 176,250 Negotable CDs 76015,FJ1 Royal Bank of Camata New York Branch 50,000,000 4.75 4.75 92/022 176,250 - 176,250 Negotable CDs 76015,FJ1 Royal Bank of Camata New York Branch 50,000,000 4.84 10/322 92/223 20,0417 - 200,0407 Negotable CDs 76015,HJ1 Royal Bank of Montreal - Chicago Branch 50,000,000 4.76 4.74 970222 92/223 20,0417 -	U									-	-	
Neglotable CDs 06387D2M6 Bank of Montreal - Cheago Branch 50,000,000 5.30 5.30 12/522 773/23 125,417 - - 125,417 Neglotable CDs 70015L9M5 Royal Bank of Canada New York Branch 50,000,000 3.73 3.73 71/1222 773/23 115,417 - - 125,417 Negotable CDs 78015L9M5 Royal Bank of Canada New York Branch 50,000,000 1.55 5.50 2/8223 81/82/33 107,417 - - 210,417 Negotable CDs 05807CY27 Bank of Montreal - Cheago Branch 50,000,000 4.60 4.75 4.75 4.75 92/8223 200,000 - - 200,017 Negotable CDs 05807CY27 Bank of Montreal - Cheago Branch 50,000,000 4.81 4.81 90/9222 92/223 200,833 - - 200,017 Negotable CDs 05807CV30 Bank of Montreal - Cheago Branch 50,000,000 4.67 4.76 92/8222 92/523 198,333 - - 200,017 Negotable CDs 05807CV30 Bank of Montreal - Cheago Branch 50,000,000 <td></td> <td></td> <td></td> <td></td> <td></td> <td></td> <td></td> <td></td> <td></td> <td>-</td> <td>-</td> <td></td>										-	-	
Negletable CDs 06417MB87 Bank of Nova Scotla - Houston Branch 50,000,000 3.73 3.73 6/1/22 773/23 155,417 - - 155,417 Negotable CDs 78015JAJB Royal Bank of Canada New York Branch 50,000,000 4.02 8/022 773/23 155,417 - - 175,500 Negotable CDs 0685027K3 Bank of Monteal - Chacago Branch 50,000,000 4.23 4.23 9/122 8/26/23 176,250 - - 176,250 Negotable CDs 06377CX3 Bank of Monteal - Chacago Branch 60,000,000 4.23 4.27 9/122 8/26/23 100,017 - - 106,320 Negotable CDs 06377CX9 Bank of Monteal - Chacago Branch 60,000,000 4.81 109/022 106/26/23 200,033 - - 200,833 - - 186,333 Negotable CDs 063377CV3 Bank of Monteal - Chacago Branch 50,000,000 5.46 5.47 1176/22 102/232 222,023 227,503 - 222,000	0									-	-	,
Negotable Cba 78015/3/N5 Royal Bank of Canada New York Branch 50,000,000 3.73 3.73 71/222 73/323 165,417 - - 165,417 Negotable Cbs 6560277E4 Norinchukin Bank - New York Branch 50,000,000 5.05 28/822 71/323 167,500 - - 167,500 Negotable Cbs 78015/J-11 Royal Bank of Canada New York Branch 50,000,000 4.23 4.23 91/122 82/822 717,823 167,500 - - 187,500 - 187,510 - - 187,511 Royal Bank of Canada New York Branch 50,000,000 4.80 4.80 91/0122 92/223 200,041 - - 200,471 - - 200,471 - - 200,471 - - 200,471 - - 200,471 - - 200,471 - - 200,471 - - 200,471 - - 200,471 - - 200,471 - - 200,471 - - </td <td></td> <td></td> <td></td> <td> , ,</td> <td></td> <td></td> <td></td> <td></td> <td></td> <td>-</td> <td>-</td> <td>-)</td>				, ,						-	-	-)
Negletable Cbs 778/15/L/6 Royal Bank of Canada New York Branch 50,000,000 4.02 8/8/22 7/8/23 167,500 - - 167,500 Negletable Cbs 66587/XR3 Bank of Montreal - Chicago Branch 50,000,000 4.23 9/1/22 8/8/23 176,250 - - 176,250 - 176,250 - 187,917 Negletable Cbs 06387C/X7 Bank of Montreal - Chicago Branch 50,000,000 4.80 4.80 19/2022 9/2023 19/171 - 187,910 Negletable Cbs 06387C/X7 Bank of Montreal - Chicago Branch 50,000,000 4.81 4.80 19/2022 9/223 20,113 - 200,001 Negletable Cbs 78015/L/K7 Royal Bank of Canada New York Branch 50,000,000 4.97 4.97 10/8/22 9/2323 227,500 - 227,500 Negletable Cbs 89015/L/K7 Royal Bank of Canada New York Branch 50,000,000 5.47 5.111/2/22 10/2323 227,500 - 227,500 - 227,600 -	U			, ,					,	-	-	,
Neglotable CDs 6650277E4 Nominchukin Bank - New York Branch 50,000,000 5.05 28/23 8/16/23 210.417 - - 210.417 Neglotable CDs 78015/F11 Royal Bank of Canada New York Branch 50,000,000 4.73 4.23 4.23 97/22 8/28/23 177,520 - - 120,217 Negotable CDs 78015/F11 Royal Bank of Canada New York Branch 50,000,000 4.81 49/022 92/222 200,417 - - 200,413 Negotable CDs 78015/H27 Bank of Monteal - Chicage Branch 50,000,000 4.82 4.82 92/2122 92/223 200,417 - - 200,433 Negotable CDs 083677/CAR Bank of Monteal - Chicage Branch 50,000,000 4.76 4.97 110/223 10/223 200,633 - - 200,433 Negotable CDs 083677/CAR Bank of Monteal - Chicage Branch 50,000,000 5.42 5.42 11/223 12/224 10/223 10/222,083 - - 222,083 -	0		5	, ,						-	-	,
Negotable CDs 06967CXR3 Bank of Montreal - Chicago Branch 50,000.000 4.23 91/22 82/823 176,250 - - 176,250 - - 176,250 - - 176,250 - - 176,250 - 176,250 - 176,250 - 176,250 - 200,000 - 200,000 - 200,000 - 200,000 - 200,000 - 200,000 - 200,017 - 200,017 - 200,013 - - 200,013 - - 200,013 - - 200,013 - - 200,013 - - 200,013 - - 200,013 300 - - 200,013 300 - - 200,013 300<				, ,						-	-	
Negotable CDs 78015JFJ1 Royal Bank of Canada New York Branch 50,000,000 4.75 9/20/23 197,917 - - 197,917 Negotable CDs 78015JFJ9 Bank of Montreal - Chacgo Branch 50,000,000 4.80 4.80 9/30/22 9/22/23 200,417 - - 200,433 Negotable CDs 78015JFJ67 Bank of Montreal - Chacgo Branch 50,000,000 4.76 9/28/22 2026213 200,833 - - 200,433 Negotable CDs 78015JFJ67 Bank of Montreal - Chacgo Branch 50,000,000 4.76 9/28/22 202613 207,683 - - 227,680 Negotable CDs 68015BC/73 Toronto-Dominion Bark - New York Branch 50,000,000 5.75 5.75 11/222 10/23/23 221,667 - - 229,683 - - 229,683 - - 229,683 - - 229,687 Negotable CDs 6066704E2 Bank of Montreal - Chacgo Commerce (New 50,000,000 5.51 12/5/22 11/6/23 221,667 - - 229,687 - - 229,687 - - 229,687 <td></td> <td></td> <td></td> <td>, ,</td> <td></td> <td></td> <td></td> <td></td> <td>- /</td> <td>-</td> <td></td> <td>- /</td>				, ,					- /	-		- /
Negotable CDs 60387CY27 Bark of Montreal - Chicago Branch 50,000,000 4.80 10/3/22 9/2/2/23 200,000 - - 200,000 Negotable CDs 60387CXX0 Bark of Montreal - Chicago Branch 50,000,000 4.81 4.81 9/30/22 9/25/23 200,417 - 200,433 Negotable CDs 60387CXX0 Bark of Montreal - Chicago Branch 50,000,000 4.76 4.76 9/26/22 9/25/23 200,417 - 200,433 Negotable CDs 60387CX49 Bark of Montreal - Chicago Branch 50,000,000 5.45 5.46 11/16/22 10/23/23 227,500 - - 227,603 Negotable CDs 60387CX47 Bark of Montreal - Chicago Branch 50,000,000 5.51 5.51 11/1/22 10/2/32 221,677 - - 228,683 Negotable CDs 88115BK73 Toronto-Dominion Bark - New York Branch 50,000,000 5.51 12/22 11/1/23 12/24,167 - - 228,683 Negotable CDs 68115BK73 Toronto-Do			0	, ,					,	-		,
Negotable Cbs 78015LHJ9 Royal Bank of Canada New York Branch 50,000,000 4.81 4.81 9/3022 9/2223 200,417 - - 200,413 Negotable Cbs 0636770XX Bank of Montreal - Chicago Branch 50,000,000 4.82 4.82 9/2822 9/2523 200,833 - - 200,417 Negotable Cbs 0636770XV Bank of Montreal - Chicago Branch 50,000,000 4.97 4/97 10/622 10/623 227,500 - - 227,500 Negotable Cbs 801567X1 Toronto-Dominion Bank - New York Branch 50,000,000 5.57 5.71 11/2023 229,583 - - 229,583 Negotable Cbs 0636704E2 Bank of Montreal - Chicago Branch 50,000,000 5.50 5.50 12/222 11/2023 229,583 - - 229,583 Negotable Cbs 681156JX9 Toronto-Dominion Bank - New York Branch 50,000,000 5.43 5.51 12/21822 12/18/23 229,583 - - 229,583 Negotable C	0		5	, ,					,	-		,
Negotable Cbs 06367CXX0 Bank of Canada New York Branch 50,000,000 4,76 9,2822 9/25/23 120,833 - - 190,8333 Negotable Cbs 70015/HF Royal Bank of Canada New York Branch 50,000,000 4,76 4,97 10/6/22 10/6/23 207,083 - - 227,600 Negotable Cbs 80116BC73 Toronto-Dominion Bank ve York Branch 50,000,000 5,46 5,67 11/1/22 10/23/23 227,063 - - 222,083 - - 222,083 - - 221,667 - - 221,667 - - 221,667 - - 222,653 - - 222,653 - - 223,750 - - 223,750 - - 223,750 - - 223,750 - - 223,750 - - 223,750 - - 223,750 - - 223,750 - - 223,750 - - 223,750 - - 2				, ,)	-)
Negotable CDs 78015JH67 Royal Bank of Canada New York Branch 50,000,000 4,76 4,76 9/28/22 9/28/23 198,333 - - 198,333 Negotable CDs 0367/VAB Bank of Canada New York Branch 50,000,000 5,47 5,57 11/16/22 10/23/23 222,7500 - - 222,083 Negotable CDs 89115BC73 Toronto-Dominion Bank - New York Branch 100,000,000 5,42 5,42 11/10/23 11/16/23 221,667 - - 222,683 Negotable CDs 04567D422 Bank of Montreal - Chicago Branch 100,000,000 5,50 5,51 11/2/23 11/16/23 221,667 - - 229,683 - - 229,683 - - 229,683 - - 229,683 - - 229,683 - - 229,683 - - 229,683 - - 229,683 - - 223,750 - - 223,750 - - 223,750 - - 224,670 </td <td>U</td> <td></td> <td>5</td> <td>, ,</td> <td></td> <td></td> <td></td> <td></td> <td></td> <td>-</td> <td></td> <td>,</td>	U		5	, ,						-		,
Neglatable CDs 06367CYA9 Bank of Montreal - Chicago Branch 50.000.000 4.97 4.97 10/6/23 207.083 - - 207.083 Negotiable CDs 78015JM3 Royal Bank of Canada New York Branch 50.000.000 5.47 5.76 11//2/2 10/6/23 227.500 - - 227.500 Negotiable CDs 08367CM24 Bank of Montreal - Chicago Branch 100.000.000 5.47 5.71 11//2/21 11/2/23 228.083 - - 222.083 Negotiable CDs 89115BX17 Toronto-Dominion Bank - New York Branch 50.000.000 5.51 5.51 12//2/21 11/2/23 229.167 - 223.163 Negotiable CDs 78015JRE9 Royal Bank of Canada New York Branch 50.000.000 5.43 5.43 11/5/23 11/2/24 236.667 - 226.250 - 226.250 - 226.250 - 226.250 - 226.250 - 226.250 - 226.250 - 226.250 - 226.250 - 226.250				, ,						-	-	
Negotable CDs 78015.MU3 Royal Bank of Canada New York Branch 50.000,000 5.46 5.46 11/16/22 10/23/23 227.500 - 227.500 Negotable CDs 89115BC/3 Toronto-Dominion Bank - New York Branch 50.000,000 5.42 5.42 31/10/24/23 451.667 - 451.667 Negotable CDs 89115BLX9 Toronto-Dominion Bank of Commerce (New 50.000,000 5.51 5.51 11/20/23 229.683 - - 228.683 Negotable CDs 684117MN4A Bank of Nova Social - Houston Branch 50.000,000 5.51 5.51 12/2/22 11/20/23 229.167 - - 228.167 Negotable CDs 78015JFE1 Royal Bank of Canada New York Branch 50.000,000 5.43 5.43 11/5/24 12/8/22 11/17/123 228.167 - - 228.250 Negotable CDs 89115BPD1 Toronto-Dominion Bank - New York Branch 50.000,000 5.43 5.43 11/5/24 12/8/24 245.250 - - 228.250 Negotable CDs 66377DX										-		
Negotiable CDs 693115BC73 Toronto-Dominion Bank - New York Branch 50,000,000 5.57 11/2/22 10/2/323 223,083 - - 232,083 Negotiable CDs 6360KR21 Canadian Imperial Bank of Commerce (New 50,000,000 5.2 5.2 11/0/23 11/6/23 221,667 - - 222,683 Negotiable CDs 96417MN84 Bank of Nova Scotia - Houston Branch 50,000,000 5.57 5.57 11/2/22 11/2/1/23 229,677 - - 229,677 Negotiable CDs 78015JPE1 Royal Bank of Canada New York Branch 50,000,000 5.37 5.37 12/9/22 12/8/23 223,750 - - 229,167 Negotiable CDs 78015JPE1 Royal Bank of Canada New York Branch 50,000,000 5.43 5.43 1/5/23 11/3/24 226,250 - - 226,250 Negotiable CDs 89115BPF1 Toronto-Dominion Bank - New York Branch 50,000,000 5.24 5.24 1/1/3/23 1/1/2/24 305,667 - - 226,250				, ,						-		
Negotiable CDs 96367D4E2 Bank of Montreal - Chicago Branch 100,000,000 5.42 5.42 31/123 10/2423 451,667 - - 221,667 Negotiable CDs 89115BJX9 Toronto-Dominion Bank - New York Branch 50,000,000 5.51 5.51 12/2/22 11/2/23 229,583 - - 229,583 Negotiable CDs 78015JRE1 Royal Bank of Canada New York Branch 50,000,000 5.43 5.43 11/2/23 229,570 - - 229,575 Negotiable CDs 78015JRE5 Royal Bank of Canada New York Branch 50,000,000 5.43 5.43 11/5/23 11/2/2/23 452,500 - - 226,550 Negotiable CDs 89115BP61 Toronto-Dominion Bank - New York Branch 50,000,000 5.43 5.43 11/5/23 11/2/24 280,550 - - 226,550 Negotiable CDs 636175H25 Rink of Montreal - Chicago Branch 70,000,000 5.44 5.44 11/1/23 11/2/24 280,567 - - 226,550 Negotiable CDs 636175H25 Rink of Montreal - Chicago Branch 50,000,000 <t< td=""><td>U</td><td></td><td>5</td><td>, ,</td><td></td><td></td><td></td><td></td><td></td><td>-</td><td></td><td>,</td></t<>	U		5	, ,						-		,
Negotiable CDs 13606KRZ1 Canadian Imperial Bank of Commerce (New 50,000,000 5.32 5.32 1/10/23 121/6/23 221,667 - - 221,667 - 221,667 - 221,667 - 221,667 - 222,683 Negotiable CDs 06417MM84 Bank of Nova Scotia - Houston Branch 50,000,000 5.50 5.50 12/5/22 11/2/1/3 229,167 - - 229,167 - - 229,167 - - 229,167 - - 229,167 - - 229,167 - - 229,167 - - 229,167 - - 229,167 - - 229,167 - - 229,167 - - 229,167 - - 229,167 Notesting - 245,250 - - 220,500 Notesting Notesting <td< td=""><td>0</td><td></td><td></td><td>, ,</td><td></td><td></td><td></td><td></td><td></td><td>-</td><td>-</td><td>- ,</td></td<>	0			, ,						-	-	- ,
Negotiable CDs 89115B,X9 Toronto-Dominion Bank New York Branch 50,000,000 5.51 5.51 12/2/22 11/2/23 229,583 - - 229,167 - - 229,167 - - 229,167 - - 229,167 - - 229,167 - - 229,167 - - 229,167 - - 229,167 - - 229,167 - - 229,167 - - 229,150 - - 229,150 - - 229,150 - - 229,150 - - 229,150 - - 220,150 - - 226,250 - - 226,250 - - 226,250 - - 226,560 - - 226,560 - - 226,560 - - 226,560 Negotiable CDs 89115BVF8 Toronto-Dominion Bank New York Branch 50,000,000 5,24 5,24 11/17/23 11/17/24 216,350 - - 246,550 Negotiable CDs 89115BVF9 Toronto-Dominion Bank New York Branch 50,000,000 5,43 5,43<										-		-)
Negotiable CDs 06417MN48 Bank of Nova Scotia - Houston Branch 50,000,000 5.50 5.50 12/19/22 11/21/23 229,167 - - 223,750 Negotiable CDs 78015JRE9 Royal Bank of Canada New York Branch 50,000,000 5.43 5.43 11/2/23 12/19/22 12/18/23 223,750 - - 223,750 Negotiable CDs 89115BFP8 Toronto-Dominion Bank - New York Branch 50,000,000 5.43 5.43 11/5/23 12/19/22 12/18/23 226,250 - - 226,250 Negotiable CDs 98115BFP8 Toronto-Dominion Bank - New York Branch 50,000,000 5.24 5.24 11/12/23 11/12/24 305,667 - - 226,250 Negotiable CDs 89115BEY18 Toronto-Dominion Bank - New York Branch 50,000,000 5.24 5.24 11/12/23 11/21/24 305,667 - - 248,333 - - 248,333 - - 248,333 - - 248,333 - - 248,353 - - 249,583 - - 226,250 - - 22	U			, ,						-		
Negotiable CDs 78015,JRE1 Royal Bank of Canada New York Branch 100,000,000 5.37 5.37 12/19/22 12/18/23 223,750 - - 223,750 Negotiable CDs 89115BPB0 Toronto-Dominion Bank - New York Branch 50,000,000 5.43 5.43 11/5/23 11/2/24 226,250 - - 226,250 Negotiable CDs 89115BPF1 Toronto-Dominion Bank - New York Branch 70,000,000 5.43 5.43 11/3/24 216,250 - - 226,250 Negotiable CDs 89115BPB1 Toronto-Dominion Bank - New York Branch 70,000,000 5.24 5.24 11/13/23 11/2/24 208,667 - - 226,250 Negotiable CDs 89115BY78 Toronto-Dominion Bank - New York Branch 100,000,000 5.24 5.21 11/3/23 11/2/24 239,583 - - 228,583 Negotiable CDs 89115BY79 Toronto-Dominion Bank - New York Branch 50,000,000 5.75 5.75 5.76 3/422 22/2/24 226,500 - - 228,500 Negotiable CDs 89115BXF2 Toronto-Dominion Bank - New York Bra	0			, ,						-		,
Neigotable CDs 78015JRE9 Royal Bank of Canada New York Branch 100.000.000 5.43 5.43 11/5/23 12/29/23 452.500 - - 452.500 Negotiable CDs 89115BPP0 Toronto-Dominion Bank - New York Branch 50.000.000 5.43 5.43 11/5/23 11/3/24 226.250 - - 226.250 Negotiable CDs 89115BPS1 Toronto-Dominion Bank - New York Branch 50.000.000 5.24 5.24 11/3/23 11/3/24 226.250 - - 226.250 Negotiable CDs 89115BNS1 Toronto-Dominion Bank - New York Branch 50.000.000 5.24 5.24 11/3/23 11/3/24 226.250 - - 243.33 - - 243.33 - - 243.33 - - 243.33 - - 243.467 - 243.467 - 243.467 - 226.250 - - 226.250 - - 226.250 - - 226.250 - - 226.250 - - 226.250 - - 226.250 - - 226.250 -	0			, ,						-		,
Negotiable CDs 89115BP80 Toronto-Dominion Bank - New York Branch 50,000,000 5.43 5.43 1/5/23 1/3/24 226,250 - - 226,250 Negotiable CDs 89115BPF1 Toronto-Dominion Bank - New York Branch 50,000,000 5.43 5.43 1/5/23 1/5/24 226,250 - - 226,250 Negotiable CDs 89115BQB Toronto-Dominion Bank - New York Branch 70,000,000 5.24 5.24 1/1/1/23 1/1/1/24 216,333 - - 218,333 Negotiable CDs 89115BYT9 Toronto-Dominion Bank - New York Branch 50,000,000 5.75 5.75 3/8/23 1/29/24 239,583 - - 228,250 Negotiable CDs 89115BYT9 Toronto-Dominion Bank - New York Branch 50,000,000 5.43 5.43 2/10/23 2/9/24 239,583 - - 228,250 - - 223,503 Negotiable CDs 89115BXF2 Toronto-Dominion Bank - New York Branch 50,000,000 5.66 5.60 3/6/23 3/6/24 233,										-		
Negotiable CDs 89115BPF1 Toronto-Dominion Bank - New York Branch 50.000.000 5.43 5.43 1/5/23 1/5/24 226.250 - - 226.250 Negotiable CDs 06367D3V5 Bank of Montreal - Chicago Branch 70.000.000 5.24 5.24 1/17/24 305.667 - - 305.667 Negotiable CDs 89115BST8 Toronto-Dominion Bank - New York Branch 50.000.000 5.24 5.24 1/17/24 218.333 - - 239.583 Negotiable CDs 89115BST7 Toronto-Dominion Bank - New York Branch 50.000.000 5.43 5.43 2/10/23 2/9/24 239.583 - - 226,250 Negotiable CDs 06417MT47 Bank of Nova Scotia - Houston Branch 50.000.000 5.43 5.43 2/10/23 2/9/24 239.583 - - 232,500 - - 232,500 Negotiable CDs 89115BWK2 Toronto-Dominion Bank - New York Branch 50.000.000 5.60 5.60 3/6/23 3/6/24 233.333 - - <td< td=""><td>U</td><td></td><td>5</td><td>, ,</td><td></td><td></td><td></td><td></td><td></td><td>-</td><td></td><td>,</td></td<>	U		5	, ,						-		,
Negotiable CDs 06367D3V5 Bark of Montreal - Chicago Branch 70,000,000 5.24 5.24 1/12/24 305,667 - - 305,667 Negotiable CDs 89115BQB9 Toronto-Dominion Bark - New York Branch 50,000,000 5.24 5.21 1/13/23 1/12/24 218,333 - - 218,333 Negotiable CDs 89115BV79 Toronto-Dominion Bark - New York Branch 50,000,000 5.75 5.75 3/8/23 1/29/24 239,583 - - 239,583 Negotiable CDs 69115BV79 Toronto-Dominion Bark - New York Branch 50,000,000 5.43 5.43 2/10/23 2/19/24 239,583 - - 239,583 Negotiable CDs 69115BVK2 Toronto-Dominion Bark - New York Branch 50,000,000 5.60 3/1/23 2/12/24 232,500 - - 233,333 - - 233,333 - - 233,333 - - 233,333 - - 233,333 - - 233,333 - - 233,333	0			, ,						-		,
Negotiable CDs 89115BCB9 Toronto-Dominion Bank New York Branch 50,000,000 5.24 5.24 1/17/23 1/17/24 218,333 - - 218,333 Negotiable CDs 89115BST7 Toronto-Dominion Bank - New York Branch 100,000,000 5.21 5.21 1/30/23 1/29/24 239,583 - - 239,563 Negotiable CDs 89115BY77 Toronto-Dominion Bank - New York Branch 50,000,000 5.43 5.43 2/10/23 2/9/24 228,250 - - 228,250 Negotiable CDs 89115BYF2 Toronto-Dominion Bank - New York Branch 50,000,000 5.66 5.60 3/6/24 233,333 - - 233,533 Subtotals \$ 2,070,000,000 5.15 12/19/22 6/16/23 \$ \$ 209,167 \$ 209,167 Commercial Paper 62479MTG8 MUFG Bank - New York Branch 100,000,00 0.00 5.16 12/19/22 6/16/23 \$ 419,167 - 419,167 - 419,167 - <t< td=""><td></td><td></td><td></td><td> , ,</td><td></td><td></td><td></td><td></td><td></td><td>-</td><td></td><td></td></t<>				, ,						-		
Negotiable CDs 89115BST8 Toronto-Dominion Bank - New York Branch 100,000,000 5.21 5.21 1/30/23 1/29/24 434,167 - - 434,167 Negotiable CDs 89115BY79 Toronto-Dominion Bank - New York Branch 50,000,000 5.75 5.75 3/8/23 1/29/24 239,583 - - 239,583 Negotiable CDs 89115BWK2 Toronto-Dominion Bank - New York Branch 50,000,000 5.68 5.58 3/1/23 2/22/24 232,500 - - 232,500 Negotiable CDs 89115BXF2 Toronto-Dominion Bank - New York Branch 50,000,000 5.60 5.60 3/6/23 3/6/24 233,333 - - 233,333 Subtotais \$ 2,070,000,000 5.60 5.60 3/6/23 3/6/24 233,333 - \$ 8,367,333 \$ \$ \$ 209,167 \$ \$ 209,167 \$ \$ 209,167 \$ \$ 209,167 \$ \$ 209,167 \$ \$ 209,167	U									-)
Negotiable CDs 89115BY79 Toronto-Dominion Bank - New York Branch 50,000,000 5.75 5.75 3/8/23 1/29/24 239,583 - - 239,583 Negotiable CDs 06417MT47 Bank of Nova Scotia - Houston Branch 50,000,000 5.43 5.43 2/10/23 2/9/24 226,250 - - 226,250 Negotiable CDs 89115BWK2 Toronto-Dominion Bank - New York Branch 50,000,000 5.60 5.60 3/6/23 3/6/24 233,333 - - 233,333 Subtotals \$ 2,070,000,000 5.60 5.60 3/6/23 3/6/24 233,333 - - 233,333 Commercial Paper 62479MTG8 MUFG Bank - New York Branch \$ 0,000,000 0.00 5.15 12/19/22 6/30/23 - 419,167 - 419,167 Commercial Paper 62479MTG8 MUFG Bank - New York Branch \$ 0,000,000 0.00 5.28 11/1/22 6/30/23 - 214,583 - 214,583 - 214,583 - 214,583										-		
Negotiable CDs 06417MT47 Bank of Nova Scotia - Houston Branch 50,000,000 5.43 5.43 2/10/23 2/9/24 226,250 - - 226,250 Negotiable CDs 89115BXF2 Toronto-Dominion Bank - New York Branch 50,000,000 5.60 5.60 3/1/23 2/2/2/4 232,500 - - 233,333 - - 233,333 - - 233,333 - - 233,333 - - 233,333 - - 233,333 - - 233,333 - - 233,333 - - 233,333 - - 233,333 - - 233,333 - - 233,333 - - 233,333 - 209,167 S \$ 209,167										-		
Negotiable CDs 89115BWK2 Toronto-Dominion Bank - New York Branch 50,000,000 5.58 5.58 3/1/23 2/22/24 232,500 - - 233,333 Subtotals \$ 2,070,000,000 5.60 5.60 3/6/23 3/6/24 233,333 - - 233,333 Subtotals \$ 2,070,000,000 5.60 5.60 5.60 3/6/23 3/6/24 233,333 - - 233,333 Commercial Paper 62479MTG8 MUFG Bank - New York Branch \$ 50,000,000 0.00 5.16 12/19/22 6/16/23 \$ \$ \$ 209,167 \$ \$ \$ 209,167 Commercial Paper 62479MTW3 MUFG Bank - New York Branch \$ 50,000,000 0.00 5.16 12/21/22 6/30/23 - 419,167 - 419,167 Commercial Paper 89233HTW4 Toyota Motor Credit Corporation 50,000,000 0.00 5.23 11/2/22 6/30/23 - 214,583 - 214,583 Commercial Paper 62479MV45 MUFG Bank - New York Branch 50,000,000				, ,						-	-	
Negotiable CDs 89115BXF2 Toronto-Dominion Bank - New York Branch 50,000,000 5.60 3/6/23 3/6/24 233,333 - - 233,333 Subtotals \$ 2,070,000,000 \$ 2,070,000,000 \$ 2,070,000,000 \$ 8,367,333 \$ - \$ - \$ 8,367,333 Commercial Paper 62479MTG8 MUFG Bank - New York Branch \$ 50,000,000 0.00 5.15 12/19/22 6/16/23 \$ - \$ 209,167 \$ - \$ 209,167 Commercial Paper 62479MTW3 MUFG Bank - New York Branch 100,000,000 0.00 5.16 12/21/22 6/30/23 - 214,583 -	U			, ,						-	-	-,
Subtotals \$ 2,070,000,000 \$ 8,367,333 \$ - \$ \$ 8,367,333 Commercial Paper 62479MTG8 MUFG Bank - New York Branch \$ 50,000,000 0.00 5.15 12/19/22 6/16/23 \$ - \$ 209,167 \$ 419,167 419,167 419,167 419,167 \$ 214,583 - 214,583 - 214,583 - 214,583 - 213,333 \$ - 213,333 - 213,333 - 213,333 - 213,333 - 214,583 - 214,583 - 214,583 - 214,583 - 213,333	5			, ,						-		-)
Commercial Paper Commercial Paper 62479MTG8 62479MTW3 MUFG Bank - New York Branch NUFG Bank - New York Branch \$ 50,000,000 0.00 5.15 12/19/22 6/16/23 \$ - \$ 209,167 \$ - \$ 209,167 Commercial Paper 62479MTW3 MUFG Bank - New York Branch 100,000,000 0.00 5.16 12/21/22 6/30/23 - 419,167 - 419,167 Commercial Paper 89233HTW4 Toyota Motor Credit Corporation 50,000,000 0.00 5.28 11/2/22 6/30/23 - 214,583 - 214,583 Commercial Paper 89233HTW4 Toyota Motor Credit Corporation 50,000,000 0.00 5.28 11/2/22 6/30/23 - 213,333 - 213,333 - 213,333 - 214,583 Commercial Paper 62479MU35 MUFG Bank - New York Branch 50,000,000 0.00 5.23 12/5/22 7/3/23 - 212,083 - 212,083 - 212,083 - 212,083 - 207,083 - 207,083 - 207,083 </td <td></td> <td>89115BXF2</td> <td></td> <td></td> <td>5.60</td> <td>5.60</td> <td>3/6/23</td> <td></td> <td></td> <td>-</td> <td></td> <td></td>		89115BXF2			5.60	5.60	3/6/23			-		
Commercial Paper Commercial Paper62479MTW3 89233HTW4MUFG Bank - New York Branch Toyota Motor Credit Corporation100,000,000 50,000,0000.005.16 5.1612/21/22 (A30/23)6/30/23-419,167-419,167Commercial Paper89233HTW4Toyota Motor Credit Corporation50,000,0000.005.3111/8/226/30/23-214,583-214,583Commercial Paper89233HTW4Toyota Motor Credit Corporation50,000,0000.005.2811/2/226/30/23-213,333-213,333Commercial Paper62479MU35MUFG Bank - New York Branch50,000,0000.005.2312/5/227/3/23-212,083-212,083Commercial Paper62479MV26MUFG Bank - New York Branch50,000,0000.005.102/7/238/2/23-207,083-207,083Commercial Paper62479MV75MUFG Bank - New York Branch50,000,0000.005.102/7/238/2/23-207,083-207,083Commercial Paper62479MV75MUFG Bank - New York Branch50,000,0000.005.132/13/238/11/23-207,083-207,083Commercial Paper62479MV75MUFG Bank - New York Branch50,000,0000.005.132/13/238/11/23-207,083-207,083Commercial Paper62479MV76MUFG Bank - New York Branch50,000,0000.005.152/13/238/14/23-206,303 <td< td=""><td>Subtotals</td><td></td><td></td><td>\$ 2,070,000,000</td><td></td><td></td><td></td><td></td><td>0,307,333 4</td><td></td><td>р -</td><td>\$ 0,307,333</td></td<>	Subtotals			\$ 2,070,000,000					0,307,333 4		р -	\$ 0,307,333
Commercial Paper Commercial Paper62479MTW3 89233HTW4MUFG Bank - New York Branch Toyota Motor Credit Corporation100,000,000 50,000,0000.005.16 5.1612/21/22 (A30/23)6/30/23-419,167-419,167Commercial Paper89233HTW4Toyota Motor Credit Corporation50,000,0000.005.3111/8/226/30/23-214,583-214,583Commercial Paper89233HTW4Toyota Motor Credit Corporation50,000,0000.005.2811/2/226/30/23-213,333-213,333Commercial Paper62479MU35MUFG Bank - New York Branch50,000,0000.005.2312/5/227/3/23-212,083-212,083Commercial Paper62479MV26MUFG Bank - New York Branch50,000,0000.005.102/7/238/2/23-207,083-207,083Commercial Paper62479MV75MUFG Bank - New York Branch50,000,0000.005.102/7/238/2/23-207,083-207,083Commercial Paper62479MV75MUFG Bank - New York Branch50,000,0000.005.132/13/238/11/23-207,083-207,083Commercial Paper62479MV75MUFG Bank - New York Branch50,000,0000.005.132/13/238/11/23-207,083-207,083Commercial Paper62479MV76MUFG Bank - New York Branch50,000,0000.005.152/13/238/14/23-206,303 <td< td=""><td>Commercial Paper</td><td>62479MTG8</td><td>MUFG Bank - New York Branch</td><td>\$ 50.000.000</td><td>0.00</td><td>5.15</td><td>12/19/22</td><td>6/16/23 \$</td><td>- \$</td><td>209.167</td><td>\$ -</td><td>\$ 209.167</td></td<>	Commercial Paper	62479MTG8	MUFG Bank - New York Branch	\$ 50.000.000	0.00	5.15	12/19/22	6/16/23 \$	- \$	209.167	\$ -	\$ 209.167
Commercial Paper 89233HTW4 Toyota Motor Credit Corporation 50,000,000 0.00 5.31 11/8/22 6/30/23 - 214,583 - 214,583 Commercial Paper 89233HTW4 Toyota Motor Credit Corporation 50,000,000 0.00 5.28 11/2/22 6/30/23 - 213,333 - 213,333 Commercial Paper 89233HTW4 Toyota Motor Credit Corporation 50,000,000 0.00 4.66 10/3/22 6/30/23 - 188,750 - 188,750 Commercial Paper 62479MU35 MUFG Bank - New York Branch 50,000,000 0.00 5.10 2/7/23 8/2/23 - 207,083 - 207,083 Commercial Paper 62479MV26 MUFG Bank - New York Branch 50,000,000 0.00 5.10 2/7/23 8/2/23 - 207,083 - 207,083 Commercial Paper 62479MV26 MUFG Bank - New York Branch 50,000,000 0.00 5.10 2/7/23 8/7/23 - 207,083 - 207,083 - 207,083 - 207,083 - 207,083 - 207,083 -<		62479MTW3	MUFG Bank - New York Branch	. , ,		5.16			,	, -	•	• • • • • • •
Commercial Paper 89233HTW4 Toyota Motor Credit Corporation 50,000,000 0.00 5.28 11/2/22 6/30/23 - 213,333 - 213,333 Commercial Paper 89233HTW4 Toyota Motor Credit Corporation 50,000,000 0.00 4.66 10/3/22 6/30/23 - 188,750 - 188,750 Commercial Paper 62479MU35 MUFG Bank - New York Branch 50,000,000 0.00 5.23 12/5/22 7/3/23 - 212,083 - 212,083 - 212,083 - 212,083 - 212,083 - 207,083 - <td< td=""><td></td><td>89233HTW4</td><td></td><td> , ,</td><td></td><td></td><td></td><td></td><td>-</td><td>-, -</td><td>-</td><td>-, -</td></td<>		89233HTW4		, ,					-	-, -	-	-, -
Commercial Paper 89233HTW4 Toyota Motor Credit Corporation 50,000,000 0.00 4.66 10/3/22 6/30/23 - 188,750 - 188,750 Commercial Paper 62479MU35 MUFG Bank - New York Branch 50,000,000 0.00 5.23 12/5/22 7/3/23 - 212,083 - 212,083 - 212,083 - 207,083 - 208,333 - 208,333 - <td></td> <td>89233HTW4</td> <td>, ,</td> <td></td> <td>0.00</td> <td>5.28</td> <td>11/2/22</td> <td>6/30/23</td> <td>-</td> <td>213.333</td> <td>-</td> <td>213.333</td>		89233HTW4	, ,		0.00	5.28	11/2/22	6/30/23	-	213.333	-	213.333
Commercial Paper 62479MU35 MUFG Bank - New York Branch 50,000,000 0.00 5.23 12/5/22 7/3/23 - 212,083 - 212,083 Commercial Paper 62479MV26 MUFG Bank - New York Branch 50,000,000 0.00 5.10 2/7/23 8/2/23 - 207,083 - 207,083 - 207,083 - 207,083 - 207,083 - 207,083 - 207,083 - 207,083 - 207,083 - 207,083 - 207,083 - 207,083 - 207,083 - 207,083 - 207,083 - 207,083 - 208,333 - 208,333 - 208,333 - 208,333 - 208,333 - 208,333 - 208,333 - 208,333 - 208,333 - 208,333 - 208,333 - 208,333 - 208,333 - 208,333 - 208,333 - 208,333 - 208,333 -		89233HTW4	, ,		0.00	4.66	10/3/22	6/30/23	-	188.750	-	,
Commercial Paper 62479MV26 MUFG Bank - New York Branch 50,000,000 0.00 5.10 2/7/23 8/2/23 - 207,083 - 207,083 Commercial Paper 62479MV75 MUFG Bank - New York Branch 50,000,000 0.00 5.10 2/7/23 8/7/23 - 207,083 - 207,083 - 207,083 - 207,083 - 207,083 - 207,083 - 207,083 - 207,083 - 207,083 - 207,083 - 207,083 - 208,333 - 208,333 - 208,333 - 208,333 - 208,333 - 208,333 - 207,500 - 207,500 - 207,500 - 207,500 - 207,500 - 207,500 - 207,500 - 207,500 - 207,500 - 208,750 - 208,750 - 208,750 - 208,750 - 208,750 - 208,750 - 208,750 -			, ,	, ,					-	,	-	,
Commercial Paper 62479MV75 MUFG Bank - New York Branch 50,000,000 0.00 5.10 2/7/23 8/7/23 - 207,083 - 207,083 Commercial Paper 89233HVB7 Toyota Motor Credit Corporation 50,000,000 0.00 5.13 2/13/23 8/11/23 - 208,333 - 208,333 - 208,333 - 205,000 - 205,000 - 205,000 - 205,000 - 205,000 - 205,000 - 205,000 - 207,500 - 207,500 - 207,500 - 207,500 - 207,500 - 207,500 - 208,750 - 208,750 - 208,750 - 208,750 - 208,750 - 208,750 - 208,750 - 208,750 - 208,750 - 208,750 - 208,750 - 208,750 - 208,750 - 208,750 - 208,750 - 208,750 - 208,750 -				, ,					-		-	,
Commercial Paper 89233HVB7 Toyota Motor Credit Corporation 50,000,000 0.00 5.13 2/13/23 8/11/23 - 208,333 - 208,333 Commercial Paper 62479MVE0 MUFG Bank - New York Branch 50,000,000 0.00 5.05 1/30/23 8/14/23 - 205,000 - 205,000 - 205,000 - 205,000 - 205,000 - 205,000 - 205,000 - 207,500 - 207,500 - 207,500 - 207,500 - 208,750 - <td></td> <td></td> <td></td> <td>, ,</td> <td></td> <td></td> <td></td> <td></td> <td>-</td> <td></td> <td>-</td> <td>,</td>				, ,					-		-	,
Commercial Paper 62479MVE0 MÚFG Bank - New York Branch 50,000,000 0.00 5.05 1/30/23 8/14/23 - 205,000 - 205,000 Commercial Paper 62479MVU4 MUFG Bank - New York Branch 50,000,000 0.00 5.12 1/17/23 8/28/23 - 207,500 - 207,500 - 207,500 - 207,500 - 208,750 -				, ,					-		-	
Commercial Paper 62479MVU4 MUFG Bank - New York Branch 50,000,000 0.00 5.12 1/17/23 8/28/23 - 207,500 - 207,500 Commercial Paper 89233HVW1 Toyota Motor Credit Corporation 50,000,000 0.00 5.15 2/10/23 8/30/23 - 208,750 - 208,750									-		-	
Commercial Paper 89233HVW1 Toyota Motor Credit Corporation 50,000,000 0.00 5.15 2/10/23 8/30/23 - 208,750 - 208,750				, ,					-		-	,
				, ,					-		-	
))					- \$		\$ -	,

							Maturity			Amort.	F	Realized	Ea	rned Income
Type of Investment	CUSIP	Issuer Name	Par Value	<u>Coupon</u>	<u>YTM¹</u>	Settle Date	<u>Date</u> E	arned Interest		<u>Expense</u>	<u>Gai</u>	<u>n/(Loss)</u>	/	Net Earnings
Money Market Funds	09248U718	BlackRock Liquidity Funds - T-Fund \$	26,348,613	4.93	4.71	4/30/23	5/1/23 \$	446,402	\$	-	\$	-	\$	446,402
Money Market Funds	262006208	Dreyfus Government Cash Management Fu	721,659,701	4.92	4.76	4/30/23	5/1/23	2,468,671		-		-		2,468,671
Money Market Funds	31607A703	Fidelity Colchester Street Trust - Governme	713,020,192	4.95	4.77	4/30/23	5/1/23	2,777,486		-		-		2,777,486
Money Market Funds	608919718	Money Market Obligations Trust - Federatec	391,402,403	4.87	4.72	4/30/23	5/1/23	1,822,380		-		-		1,822,380
Money Market Funds	61747C319	Morgan Stanley Institutional Liquidity Funds	739,894,232	4.97	4.78	4/30/23	5/1/23	2,863,923		-		-		2,863,923
Money Market Funds	85749T517	State Street Institutional U.S. Government N	525,509,499	4.91	4.74	4/30/23	5/1/23	836,659		-		-		836,659
Subtotals		\$	3,117,834,639				\$	11,215,520	\$	-	\$	-	\$	11,215,520
Supranationals	459058JV6	International Bank for Reconstruction and D \$		0.13	0.13	4/20/21	4/20/23 \$	6,650	\$	5,388	\$	-	\$	12,038
Supranationals	4581X0CC0	Inter-American Development Bank	25,756,000	3.00	0.66	12/15/21	10/4/23	64,390		(49,320)		-		15,070
Supranationals	45906M3B5	International Bank for Reconstruction and D	100,000,000	1.98	1.98	3/23/22	6/14/24	165,000		-		-		165,000
Supranationals	4581X0EE4	Inter-American Development Bank	80,000,000	3.25	3.26	7/1/22	7/1/24	216,667		328		-		216,995
Supranationals	459056HV2	International Bank for Reconstruction and D	50,000,000	1.50	0.79	11/2/21	8/28/24	62,500		(28,667)		-		33,833
Supranationals	4581X0DZ8	Inter-American Development Bank	50,000,000	0.50	0.78	11/4/21	9/23/24	20,833		11,513		-		32,347
Supranationals	45950VQG4	International Finance Corporation	10,000,000	0.44	0.72	10/22/21	9/23/24	3,667		2,286		-		5,953
Supranationals	4581X0CM8	Inter-American Development Bank	100,000,000	2.13	0.58	4/26/21	1/15/25	177,083		(125,206)		-		51,877
Supranationals	459058JB0	International Bank for Reconstruction and D	40,000,000	0.63	0.57	7/23/21	4/22/25	20,867		(1,885)		-		18,982
Supranationals	4581X0DN5	Inter-American Development Bank	28,900,000	0.63	0.99	11/1/21	7/15/25	15,052		8,452		-		23,504
Supranationals	45950VRU2	International Finance Corporation	100,000,000	4.02	4.02	1/26/23	1/26/26	335,250		-		-		335,250
Supranationals	45818WDG8		19,500,000	0.82	0.75	8/25/21	2/27/26	13,325		(1,037)		-		12,288
Subtotals		\$	604,156,000				\$	1,101,284	\$	(178,147)	\$	-	\$	923,136
Grand Totals		\$1	7,319,432,639				\$	34,068,454	\$ 4	4,773,536	\$	-	\$	38,841,990

Grand Totals ¹ Yield to maturity is calculated at purchase

Investment Transactions Pooled Fund

For month ended April 30, 2023

For month end									
Transaction		<u>Maturity Type of Investment</u>	Issuer Name CUSIP	Par Value		YTM	<u>Price</u>		ansaction Amount
Purchase	4/3/23	5/1/23 Money Market Funds	Morgan Stanley Institutional Liquidity 61747C319	\$ 70,000,000	4.97	4.72 \$	5 1.00 \$	- \$	(70,000,000)
Purchase	4/3/23	10/3/24 Federal Agencies	Federal National Mortgage Associati 3135GAFY2	50,000,000	5.32	5.41	100.00	-	(50,000,000)
Purchase	4/3/23	10/3/24 Federal Agencies	Federal National Mortgage Associati 3135GAFY2	25,000,000	5.32	5.41	100.00	-	(25,000,000)
Purchase	4/3/23	10/3/24 Federal Agencies	Federal National Mortgage Associati 3135GAFY2	25,000,000	5.32	5.41	100.00	-	(25,000,000)
Purchase	4/3/23	5/1/23 Money Market Funds	Money Market Obligations Trust - Fe 608919718	120,000,000	4.87	4.71	1.00	-	(120,000,000)
Purchase	4/3/23	5/1/23 Money Market Funds	BlackRock Liquidity Funds - T-Fund 09248U718	710,872	4.93	4.70	1.00	-	(710,872)
Purchase	4/4/23	5/1/23 Money Market Funds	Money Market Obligations Trust - Fe 608919718	110,000,000	4.87	4.71	1.00	-	(110,000,000)
					4.87		1.00	-	
Purchase	4/5/23	5/1/23 Money Market Funds	Dreyfus Government Cash Manager 262006208	15,000,000		4.71		-	(15,000,000)
Purchase	4/5/23	5/1/23 Money Market Funds	Money Market Obligations Trust - Fe 608919718	20,000,000	4.87	4.70	1.00	-	(20,000,000)
Purchase	4/6/23	5/1/23 Money Market Funds	Dreyfus Government Cash Managen 262006208	45,000,000	4.92	4.71	1.00	-	(45,000,000)
Purchase	4/10/23	8/10/23 Federal Agencies	Federal Home Loan Banks 313384KF5	50,000,000	0.00	4.88	98.37	-	(49,183,278)
Purchase	4/10/23	8/10/23 Federal Agencies	Federal Home Loan Banks 313384KF5	25,000,000	0.00	4.88	98.37	-	(24,591,639)
Purchase	4/10/23	7/14/23 Federal Agencies	Federal Home Loan Banks 313384JC4	50,000,000	0.00	4.90	98.73	-	(49,366,667)
Purchase	4/10/23	7/28/23 Federal Agencies	Federal Home Loan Banks 313384JS9	50,000,000	0.00	4.89	98.55	-	(49,273,333)
Purchase	4/10/23	5/1/23 Money Market Funds	Dreyfus Government Cash Managen 262006208	175,000,000	4.92	4.71	1.00	-	(175,000,000)
Purchase	4/10/23	5/1/23 Money Market Funds	Money Market Obligations Trust - Fe 608919718	150,000,000	4.87	4.69	1.00	-	(150,000,000)
Purchase	4/11/23	5/26/23 Federal Agencies	Federal Home Loan Banks 313384GB9	29,000,000	0.00	4.72	99.42	-	(28,830,350)
Purchase	4/11/23	6/16/23 Federal Agencies	Federal Home Loan Banks 313384GY9	50,000,000	0.00	4.83	99.14	-	(49,569,167)
Purchase	4/11/23	6/16/23 Federal Agencies	Federal Home Loan Banks 313364G19	5,000,000	0.00	4.83	99.14 99.14	-	
									(4,956,917)
Purchase	4/11/23	6/2/23 Federal Agencies	Federal Home Loan Banks 313384GJ2	25,000,000	0.00	4.76	99.32	-	(24,829,556)
Purchase	4/11/23	6/2/23 Federal Agencies	Federal Home Loan Banks313384GJ2	50,000,000	0.00	4.76	99.32	-	(49,659,111)
Purchase	4/11/23	6/21/23 Federal Agencies	Federal Home Loan Banks 313384HD4	50,000,000	0.00	4.85	99.07	-	(49,534,063)
Purchase	4/11/23	6/28/23 Federal Agencies	Federal Farm Credit Banks Funding 313312HL7	17,000,000	0.00	4.87	98.96	-	(16,823,937)
Purchase	4/11/23	5/1/23 Money Market Funds	Dreyfus Government Cash Manager 262006208	70,000,000	4.92	4.70	1.00	-	(70,000,000)
Purchase	4/11/23	5/1/23 Money Market Funds	Money Market Obligations Trust - Fe 608919718	80,000,000	4.87	4.70	1.00	-	(80,000,000)
Purchase	4/12/23	6/7/23 Federal Agencies	Federal Home Loan Banks 313384GP8	50,000,000	0.00	4.79	99.26	-	(49,631,722)
Purchase	4/12/23	5/24/23 Federal Agencies	Federal Home Loan Banks 313384FZ7	15,000,000	0.00	4.70	99.45	-	(14,918,100)
Purchase	4/12/23	10/11/23 Federal Agencies	Federal Home Loan Banks 313384MV8	40,000,000	0.00	4.80	97.57	-	(39,029,333)
Purchase	4/12/23	10/11/23 Federal Agencies	Federal Home Loan Banks 313384MV8	50,000,000	0.00	4.80	97.57	-	(48,786,667)
Purchase	4/12/23	10/11/23 Federal Agencies	Federal Home Loan Banks 313384MV8	10,000,000	0.00	4.80	97.57	-	(9,757,333)
Purchase	4/12/23	6/21/23 Federal Agencies	Federal Home Loan Banks 313364MV6	50.000.000	0.00	4.85	99.08	-	(49,540,625)
Purchase	4/13/23	5/1/23 Money Market Funds	State Street Institutional U.S. Goverr 85749T517	110,000,000	4.91	4.71	1.00	-	(110,000,000)
Purchase	4/17/23	5/1/23 Money Market Funds	Money Market Obligations Trust - Fe 608919718	22,000,000	4.87	4.72	1.00	-	(22,000,000)
Purchase	4/17/23	5/1/23 Money Market Funds	State Street Institutional U.S. Goverr 85749T517	25,000,000	4.91	4.71	1.00	-	(25,000,000)
Purchase	4/18/23	5/1/23 Money Market Funds	Money Market Obligations Trust - Fe 608919718	20,000,000	4.87	4.72	1.00	-	(20,000,000)
Purchase	4/19/23	5/1/23 Money Market Funds	Money Market Obligations Trust - Fe 608919718	20,000,000	4.87	4.73	1.00	-	(20,000,000)
Purchase	4/19/23	5/1/23 Money Market Funds	State Street Institutional U.S. Goverr 85749T517	200,000,000	4.91	4.73	1.00	-	(200,000,000)
Purchase	4/20/23	9/29/23 Federal Agencies	Federal Home Loan Banks 313384MH9	25,000,000	0.00	5.02	97.80	-	(24,448,750)
Purchase	4/20/23	9/29/23 Federal Agencies	Federal Home Loan Banks 313384MH9	25,000,000	0.00	5.02	97.80	-	(24,448,750)
Purchase	4/20/23	5/1/23 Money Market Funds	State Street Institutional U.S. Goverr 85749T517	40,000,000	4.91	4.71	1.00	-	(40,000,000)
Purchase	4/21/23	2/6/24 Federal Agencies	Federal Home Loan Banks 313384ST7	10.650.000	0.00	4.81	96.12	-	(10,236,780)
Purchase	4/21/23	10/20/23 Federal Agencies	Federal Home Loan Banks 313384NE5	50,000,000	0.00	4.93	97.52	-	(48,761,389)
Purchase	4/21/23	10/20/23 Federal Agencies	Federal Home Loan Banks 313384NE5	4,113,000	0.00	4.93	97.52	-	(4,011,112)
Purchase	4/21/23	10/20/23 Federal Agencies	Federal Home Loan Banks 313384NE5	35,000,000	0.00	4.93	97.52	-	(34,132,972)
Purchase	4/21/23	9/20/23 Federal Agencies	Federal Home Loan Banks 313384LY3	50,000,000	0.00	4.97	97.94	-	(48,969,778)
Purchase	4/24/23	7/5/23 Federal Agencies	Federal Home Loan Banks 313384HT9	50,000,000	0.00	4.94	99.04	-	(49,518,500)
Purchase	4/24/23	9/25/23 Federal Agencies	Federal Home Loan Banks 313384MD8	25,000,000	0.00	5.10	97.90	-	(24,475,438)
Purchase	4/24/23	9/25/23 Federal Agencies	Federal Home Loan Banks 313384MD8	25,000,000	0.00	5.10	97.90	-	(24,475,438)
Purchase	4/24/23	10/6/23 Federal Agencies	Federal Home Loan Banks 313384MQ9	36,000,000	0.00	5.10	97.75	-	(35,191,500)
Purchase	4/24/23	10/6/23 Federal Agencies	Federal Home Loan Banks 313384MQ9	30,000,000	0.00	5.10	97.75	-	(29,326,250)
Purchase	4/26/23	5/1/23 Money Market Funds	State Street Institutional U.S. Goverr 85749T517	55,000,000	4.91	4.74	1.00	-	(55,000,000)
Purchase	4/27/23	5/1/23 Money Market Funds	State Street Institutional U.S. Goverr 85749T517	70,000,000	4.91	4.74	1.00	-	(70,000,000)
Purchase	4/28/23	10/28/24 Federal Agencies	Federal Farm Credit Banks Funding 3133EPHD0	25,000,000	4.50	4.61	99.84	-	(24,959,000)
Purchase	4/28/23	10/28/24 Federal Agencies	Federal Farm Credit Banks Funding 3133EPHD0	20,000,000	4.50	4.61	99.84	-	(19,968,400)
Purchase	4/30/23	5/1/23 Money Market Funds	Morgan Stanley Institutional Liquidity 61747C319	2,863,923	4.50	4.01	1.00	-	(2,863,923)
Fuicidase	4/30/23	JUIZS MOLEY MAINEL FUILUS	Morgan Stanley Institutional Equivity 017470319	2,003,923	4.97	4.70	1.00	-	(2,003,923)

Investment Transactions Pooled Fund

Transaction	Settle Date	Maturity	Type of Investment	Issuer Name	CUSIP		Par Value	Coupon	YTM	Price	Intere	est	Transaction Amount
Purchase	4/30/23		Money Market Funds	Dreyfus Government Cash Manag			2.468.671	4.92	4.76	1.00		-	(2.468.671)
Purchase	4/30/23		Money Market Funds	Fidelity Colchester Street Trust - C			2,777,486	4.95	4.77	1.00		-	(2,777,486)
Purchase	4/30/23		Money Market Funds	Money Market Obligations Trust -			1,822,380	4.87	4.72	1.00		-	(1,822,380)
Purchase	4/30/23		Money Market Funds	State Street Institutional U.S. Gov			836,659	4.91	4.74	1.00		-	(836,659)
Subtotals			,			\$	2,555,242,991	1.98	3.07 \$		\$	- \$, , ,
						•	,, ,				•		
Sale	4/12/23	5/1/23	Money Market Funds	BlackRock Liquidity Funds - T-Fur	nd 09248U718	\$	(100,000,000)	4.93	4.68	S 1.00	\$	- \$	100,000,000
Sale	4/21/23	5/1/23	Money Market Funds	Money Market Obligations Trust -	Fe 608919718		(60,000,000)	4.87	4.72	1.00		-	60,000,000
Sale	4/21/23	5/1/23	Money Market Funds	BlackRock Liquidity Funds - T-Fur	nd 09248U718		(80,000,000)	4.93	4.71	1.00		-	80,000,000
Sale	4/24/23	5/1/23	Money Market Funds	Money Market Obligations Trust -	Fe 608919718		(110,000,000)	4.87	4.72	1.00		-	110,000,000
Sale	4/25/23	5/1/23	Money Market Funds	Money Market Obligations Trust -			(106,000,000)	4.87	4.72	1.00		-	106,000,000
Subtotals			,			\$	(456,000,000)	4.89	4.71	5 1.00	\$	- \$, ,
Call	4/24/23	2/24/28	Federal Agencies	Federal Home Loan Banks	3130AUXL3	\$	(50,000,000)	6.00	5.15 \$	5 100.00	\$	- \$	
Subtotals						\$	(50,000,000)	6.00	5.15	5 100.00	\$	- \$	50,000,000
Maturity	4/13/23	4/13/23	Federal Agencies	Federal Farm Credit Banks Fundir		\$	(95,000,000)	0.13	4.95 \$		\$	- \$	
Maturity	4/20/23	4/20/23	Supranationals	International Bank for Reconstruct			(100,000,000)	0.13	4.66	100.00		-	100,000,000
Maturity	4/27/23	4/27/23	Federal Agencies	Federal Farm Credit Banks Fundir	ng 3133EMXM9		(44,500,000)	0.13	4.95	100.00		-	44,500,000
Subtotals						\$	(239,500,000)	0.13	4.83	5 100.00	\$	- \$	239,500,000
Interest	4/3/23	10/1/25	Federal Agencies	Federal Farm Credit Banks Fundir				4.85	4.04			\$	107.778
Interest	4/3/23	10/3/24	Federal Agencies	Federal Home Loan Banks	3130ATT31			4.50	4.39		-	ψ	968,750
Interest	4/3/23	5/1/23	Money Market Funds	BlackRock Liquidity Funds - T-Fur				4.50	4.39		-		710.872
	4/3/23	10/4/23	Supranationals	Inter-American Development Bank				4.93 3.00	4.70		-		386,340
Interest	4/4/23	4/5/27	Federal Agencies	Federal Farm Credit Banks Fundir				2.60	4.75 3.56		-		936,000
Interest	4/5/23	4/5/27	Federal Agencies					2.60	3.50		-		53,475
Interest	4/0/23	4/6/26		Federal Farm Credit Banks Fundir				0.69 2.64	3.71		-		53,475 660.000
Interest			Federal Agencies	Federal Farm Credit Banks Fundir				2.64 0.13			-		
Interest	4/13/23	4/13/23	Federal Agencies	Federal Farm Credit Banks Fundir					4.95 4.66		-		59,375
Interest	4/20/23 4/21/23	4/20/23 4/21/25	Supranationals	International Bank for Reconstruct				0.13			-		63,000
Interest			Federal Agencies	Federal Farm Credit Banks Fundir				0.60	4.29		-		150,000
Interest	4/24/23	4/22/25	Federal Agencies	Federal National Mortgage Associ				0.63	4.28		-		431,056
Interest	4/24/23	4/22/24	Federal Agencies	Federal Farm Credit Banks Fundir				0.35	4.78		-		148,696
Interest	4/24/23	4/22/25	Supranationals	International Bank for Reconstruct				0.63	4.34		-		125,200
Interest	4/24/23	2/24/28	Federal Agencies	Federal Home Loan Banks	3130AUXL3			6.00	5.15		-		375,000
Interest	4/27/23	4/27/23	Federal Agencies	Federal Farm Credit Banks Fundir				0.13	4.95		-		27,813
Interest	4/30/23	5/1/23	Money Market Funds	Morgan Stanley Institutional Liquid				4.97	4.78		-		2,863,923
Interest	4/30/23	5/1/23	Money Market Funds	Dreyfus Government Cash Manag				4.92	4.76		-		2,468,671
Interest	4/30/23	5/1/23	Money Market Funds	Fidelity Colchester Street Trust - C				4.95	4.77		-		2,777,486
Interest	4/30/23	5/1/23	Money Market Funds	Money Market Obligations Trust -				4.87	4.72		-		1,822,380
Interest	4/30/23	5/1/23	Money Market Funds	State Street Institutional U.S. Gov	err 85749T517	•		4.91	4.74		-		836,659
Subtotals						\$	-	4.36	4.61 \$	· -	\$-	\$	5 15,972,473

Grand Totals

- Purchases

59

(5) Sales
(4) Maturities / Calls
50 Change in number of positions